Calgary United Soccer Association 2017 ANNUAL REPORT





About Calgary United Soccer Association (CUSA):

Organized soccer in Calgary dates back to 1898 when the Calgary Association Football League held its inaugural season with 6 teams and 140 players. Many iterations and 82 years later, CUSA was founded as an amalgamation of Calgary Men's Soccer League and Calgary United Soccer. In its inaugural season, CUSA operated leagues for approximately 30 teams and 600 players. Over the past 35 years the association has grown dramatically today consisting of over 310 teams and 9,000+ registered players and coaches. CUSA offers its members two seasons of play annually (indoor and outdoor) in men's, women's and co-ed programs.

Our Vision:

Calgary players experience the best organization, development, support and accessibility in the sport of soccer.

Our Mission:

Working with other soccer organizations and stakeholders, CUSA supports the development of soccer in Calgary through:


- Facilitating player, referee and facilities development
- Organizing league play and tournaments for recreational to high performance amateur teams
- Promoting the benefits of soccer to all stakeholders





Contents

04	Letter from the President
06	Highlights
09	Succeeding in Our Mission
10	Achievement Awards
13	Structure of Soccer in Alberta
15	League Structure
17	Men's Program
20	Co-ed Program
23	Futsal and Women's Program
25	Provincial Results
29	Cups, Tournaments & Special Events
47	Discipline Report
50	Giving Back
51	Financial Review
55	Calgary Soccer Facilities
57	Standings
79	Additional Information
80	Board of Directors



game in Calgary,

It is our pleasure to present the 2017 Annual Report for Calgary United Soccer Association. There have been significant achievements across the association in the year. As reflected through this report, the association operates from a sound financial and strategic platform enabling it to provide leadership for the sport now and into the future.

As we reflect on the past year, we are not only proud of what has been accomplished, but also of the direction of CUSA. We have spent considerable time evaluating fresh strategic objectives as a part of our five-year review and we are actively creating plans to achieve such objectives, with the singular view of improving competitions and our members' experience. While we are still finalizing the review, we intend to share and report against the outcomes of the process over the course of the coming year. Each of the specific objectives that we have been discussing is in support of CUSA's broader goals to Uphold the Foundation, Grow the Game and Enrich the Experience for our members.

As you read this report, you'll note that the discussion with respect to outdoor results is duplicated from the 2016 annual report. This is the result of the historical timing of our annual general meetings relative to year end. CUSA has always had a fiscal year end of March 31, but with historical AGMs having been

held in the fall, with the subsequent year's outdoor season having been completed, sharing outdoor results that were over a year old did not make sense. The Board decided this year to better align the reporting cycle and relevant seasons by holding the AGM within 90 days of CUSA's year end. It is our plan for this policy to continue in future years.

All the best in soccer and otherwise to our members during the upcoming year,

Sincerely,

Jasprit Lail





Highlights Participation Highlights For the period ended March 31, 2017.

CUSA By the Numbers	2016	2016	2015	2016/17	2016/17	2015/16	2014/15
	Outdoor	Outdoor	Outdoor	Indoor	Indoor	Indoor	Indoor
	Men's	Women's*	Men's	Men's	Women's	Men's	Men's
Teams	223	9	232	177	8	185	187
Divisions	26	1	26	20	1	23	23
Players	5,325	210	5,944	3,759	157	4,076	4,283
Coaches	536	18	502	383	31	403	401
Games Played	2,118	81	2,129	1,809	76	1,693	1,736
Coed		Summer	Summer	Futsal	Winter	Winter	Winter
Teams		77	79	8	81	90	99
Divisions		8	8	1	8	10	10
Players		1,644	1,773	117	1,817	1,961	2,262
Coaches		116	116	15	123	140	162
Games Played		693	705	45	810	904	891
Number of active officials	s	317	239	2	50	226	236



Financial Highlights

CUSA's financial position remains strong with the Board and Administration working to ensure that members receive good value for their fees. We have continued to update systems and resources to a level reflective of a strong association.

	2017	2016	2015
League Registration Fees	2,005,093	2,094,349	2,118.304
Sponsorship Revenue	0	2,000	3,000
Total Revenues	<u>2,828,379</u>	<u>2,865,129</u>	<u>2,703,760</u>
Less: Total Expenses	2,494,179	2,532,106	2,440,107
Less: Contribution to Future Facilities Fund	<u>114,800</u>	<u>117,200</u>	<u>116,000</u>
Change in Unrestricted Net Assets	<u>349,200</u>	<u>333,023</u>	<u>147,653</u>
Cash	397,292	542,367	413,145
Investments (Current & Long Term)	1,633,838	1,303,944	1,047,278
Total Assets	3,167,593	3,001,483	1,796,663
Total Liabilities	1,418,258	1,601,346	729,551
Net Assets	1,749,335	1,400,135	1,067,112

Season Highlights

- 15 of 19 CUSA teams won medals at the 2016 Outdoor Provincial Championships, including 5 Gold Medals.
- Calgary Foothills FC completed their second season in the USL PDL and made a Cinderella run to the finals, losing to the Michigan Bucks in a thrilling final.
- Inaugural seasons for the Women's Program, Co-Ed Outdoor 7-on-7 and Futsal leagues.
- Transition to the new FIFA Laws of the Game in the Outdoor 2017 season
- Participated in creative promotion of Nations Cup with Calgary Stampeder Rene Paredes



Succeeding in Our Mission



The Board and Administration of CUSA are dedicated to fulfilling the association's mission through the establishment and achievement of the following goals and objectives:

Uphold the Foundation	Act as diligent stewards of the association by regularly assessing and refining policies and procedures related to governance, leadership and financial stability.
Grow the Game	Contribute positively to growth in soccer by delivering superior programs and services while embracing growth and diversity through organizational development and

Enrich the Experience Endeavour to continually improve the experience of members through effective program administration and ensuring access to quality facilities.

partnerships.

During the year ended March 31, 2017 and the subsequent period up to June 5, 2017 the Board and Administration successfully completed the following initiatives in support of its objectives:

Uphold the Foundation	Grow the Game	Enrich the Experience
Receive an unqualified audit for 2017.	Expanded scope of programs with the launch of a futsal tournament in indoor 2016 17.	Continued collaborative efforts with CDRSA through access to additional field time for referee training and development.
Continued updating Strategic Plan and developing of the Business Plan.	Engaged the league membership through various planning meetings where league structure and design were reviewed and modified as recommended.	In 2017 continued the program where Assistant Referees are available to all divisions / teams who request them.

Achievement Awards

At the 2016 Annual General Meeting four individuals were recognized for their ongoing support to the sport of soccer in Calgary and in particular for Calgary United Soccer.

Jack Buckler Award

2016 Recipient: Tommy Wheeldon Jr.

Awarded for the most outstanding contribution to the sport of soccer within Calgary and area.

Tommy has been with the Foothills Soccer Club since 2007, taking over the Technical Director position in 2008, and has completed many coaching certifications, including the UEFA A License and CSA Advanced Coaching Course. He is currently the Assistant Coach with the U17 Men's Nations Team and the Head Coach with the Foothills U23 PDL Men's team.

He was instrumental in bringing a USL PDL franchise to Calgary. The team has brought soccer to the forefront of the Calgary community after the team's Cinderella run

to the PDL Finals in only their second season. Tommy also brought a United Women's Soccer (UWS) team to the Foothills Club and Calgary for the Outdoor 2017 season.



Award of Merit

2016 Recipient: Ron Stephenson

Awarded to individuals for time and services rendered in support of Calgary United Soccer Association and its members.

Ron has been a fixture in the Calgary soccer community for several years as both a player and an official. His calm, relaxed manner has been demonstrated on the field with his team and especially on the pitch as an official. Ron has always been willing to take on a challenge. Recently his skills as an official were tested keeping the A type personalities in check officiating at the North American Police Games.

He has also been very active as a regular member of the Discipline Committee often being available to fill in on short notice when vacancies occur. His experience as a referee and player has been beneficial to hearing all sides of the case and rendering a fair verdict.



Award of Merit - Co-Ed

2016 Recipient: Teddy Juliussen

Awarded to individuals for times and services rendered in support of Calgary Co-Ed Rec

Soccer and its members.

Teddy has been a community member for 14 years in Co-Ed. Prior to joining Co-Ed he had been both a player and an official with the Men's program. He has worked to grow and better the league through playing, coaching and officiating.

Prior to his retirement from Co-Ed after the Winter 2015/16 season, Teddy was one of the oldest active members of the program.



Kieran McGarrigle Award

2016 Recipient: Garth Elgie

Awarded annually to an individual for their outstanding contributions that improve the refereeing community in Calgary and area.

Garth has been a referee and a referee instructor for over 30 years. He has been a member of CUSA, a parent to CUSA Members and a long time Calgary Referee. In recent years he has added instructor and assessor to his portfolio. As a national instructor Garth has had a positive impact on many referees, not only in Calgary but across the country. Garth has taken on the responsibility of running Futsal leagues, instructing Futsal referees and assigning Futsal referees.

Garth is a current member of the Referee Development Committee for South Alberta to which he is the assignments chair and the assessment chair. It is too difficult to quantify the value of knowledge that people who have learned from





Garth have brought to the soccer community in Calgary. Garth is indeed a dedicated and in demand individual for referee training.

Unable to attend due to a prior commitment to instruct yet another course, Garth's two son's Sean and Martin accepted the award on his behalf.

Alberta Soccer Association Achievement Awards

Award of Merit

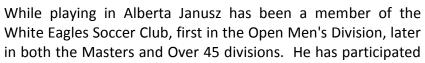
2017 Recipient : Janusz Dobrowolski,

Presented to those who've displayed great achievements and brought pride to

soccer in the past year. Selected by the ASA Board of Directors.



Janusz has been a seasoned soccer player for more than 35 years. He was in the Junior Euro Cup under 21 in 1982' in Finland placing fourth place, in the Junior World Cup under 21 in 1983' in Mexico where they won bronze, and for 15 years he played in the Professional Prime League in Poland for both Stal Mielec and Slask Wroclaw. Since 1991 he has played and coached the Polish soccer team, The White Eagles, here in Calgary; so Soccer has not only been his passion, it's in his blood.





in numerous Alberta Soccer Provincial Championships and earned the respect of his team mates and opponents alike for his skill and competitive nature. In recent years he has been a member of the coaching team for the White Eagles youth program, working to develop the next generation of players in the Calgary area.

On July 18, 2016 Janusz, endured a terrible accident. He fell off a ladder and ended up in Intensive Care Unit at the hospital with brain and spine injuries. He was in a coma and the doctors only gave him a few hours to live. Miraculously he came out of that coma and started responding to the team of doctors and nurses. Because of the intensity of the fall he shattered his spine and had to undergo spinal surgery. Metal rods had to be placed in order to rebuild what was left with the bones and vertebrae to regain his posture. Neurologically he is pretty much back to his old self, speaking, making jokes; something that seemed impossible immediately following the accident. The team at the hospital have been calling him a 'Miracle' and his progression day by day, has been nothing more than incredible. He is now in the rehabilitation unit where physiotherapists are teaching him to maneuver from wheelchair to bed to help him regain his independence. Unfortunately Doctors have only given him a 5% chance that the he will walk again, but a CHANCE is all he needs.

Family, friends, the Calgary Polish community and the Calgary soccer community have shown their support and respect for Janusz through not only their moral support but by their generous financial contributions to his rehabilitation. Janusz has previously used his skill and competitive determination to be a champion on the field; he is now applying that same focus to his recovery. His journey through this adversity will be one that will enable all to remember the value of determination, focus and dedication to a goal and last but not least, the importance of community support. We wish him well and can't wait to see him at the pitch again soon.

Structure of Soccer in Alberta

Calgary United Soccer Association is one of 19 members within Alberta Soccer Association, the governing body of soccer within the province. Through CUSA, teams and players have a direct link to FIFA, through the provincial governing body and Canada Soccer.

Along with CUSA, Calgary Minor Soccer Association (CMSA) and Calgary Women's Soccer Association (CWSA), these 3 organizations make up District 4 within Alberta Soccer.

Alberta Soccer helps set directions that many leagues use as guidelines, such as rules and relegations, and referee and coach development. However, each league operates separately. For example, the league structures and rules in Edmonton are similar but vastly different than what is used in Lethbridge.

Alberta Soccer hosts all provincial competitions between the minor and senior organizations.

Teams that compete and earn the Provincial Championship title in the Challenge Cup and Youth

FIFA

Canadian Soccer
Association









Tier One Championships become the provincial representative at the various National Championships. Alberta Soccer sets out the rules for Provincial Competitions along with recommendations from the district members to set out competition guidelines that are fair for each qualified team.

Soccer remains the largest sport by participation in Alberta with over 82,000 registered players throughout the province. Within Alberta the majority of the Alberta Soccer registrations are from youth soccer. Senior soccer is comprised of approximately 30% of the total membership with Edmonton and Calgary representing over 80 of all registered senior players in the province. Calgary United Soccer league membership numbers exceeds total registrations in 6 provinces including that of Manitoba!



	Outdoor 2016	Outdoor 2015	Indoor 2016/17	Indoor 2015/16
CSA Registered Players - Male	NA	502,000		
CSA Registered Players - Female	NA	<u>321,450</u>		
Total CSA Registered Players	NA	823,450		
Senior ASA Players	20,671	20,951	NA	21,801
Youth ASA Players	62,307	61,753	NA	33,355
Total ASA Players	82,978	82,704	NA	55,156
CUSA Men's Players	5,539	5,944	4,028	4,280
CUSA Co-Ed Players	1,702	1,773	1,851	2,262
CUSA Women's Players	<u>215</u>	<u>0</u>	<u>157</u>	<u>0</u>
Total CUSA Players	7,456	7,717	6,036	6,542
CUSA as % of Senior ASA Players	36.1%	36.8%	NA	30.0%
CUSA as % of Total ASA Players	9.0%	9.3%	NA	11.9%

Within Alberta the majority of the Alberta Soccer registrations are from youth soccer. Senior soccer is comprised of approximately 30% of the total membership with Edmonton and Calgary representing over 80 of all registered senior players in the province. Calgary United Soccer league membership numbers exceeds total registrations in 6 provinces including that of Manitoba!

League Structure

			Number Of Teams		Competition Level	Provincial Championship	National Championship
			Outdoor	Indoor			
Open Division							
AMSL (Outdoor)	.)		8 (3 in Calgary)	NA	Provincial	Challenge Cup	Challenge Trophy
Major (Indoor)			NA	8	City	Challenge Cup	-
Premier			10	8	City	Premier	-
Division 1			10	10	City	Tier 1	-
Division 2			10	10	City	Tier 2	-
Division 3A D	ivision 3B		20	20	City	Tier 3	-
Division 4A D	ivision 4B	Division 4C	30	29	City	-	-
Division 5A D	ivision 5B	Division 5C	30	27	City	-	-
Division 6A D	ivision 6B	Division 6C	21	0	City	-	-
Age Restricted [Divisions						
Master's Elite			6	6	City	Masters Major	Western Canadians
Master's Premie	er		9	10	City	Masters Premier	-
Master's 1			10	11	City	-	-
Master's 2			10	13	City	-	-
Master's 3			7	0	City	-	-
Master's 4			7	0	City	-	-
Over 45A			4	6	City	-	-
Over 45B			12	11	City	-	-
Over 45C			10	9	City	-	-
Over 45D			8	7	City	-	-
Over 55			6	0	City	-	-
Classics – Wome	en's		<u>9</u>	<u>8</u>	Provincial/City	Classics Major/Premier	Western Canadians
TOTAL:			232	185			



Men's Program











The Men's Program offers competitive league play for players from 16 years of age and older. Teams move within the league through a promotion and relegation structure based upon final divisional standings. While the league has divisions with age restrictions, players are able to register to a division of choice providing they meet the minimum age restriction.

The league qualifies teams in the AMSL/Major, Premier to Division 3, Masters Elite and Masters Premier for post-season play in the ASA Provincial Championships. In the outdoor season the champions from the AMSL and Masters Elite earn the opportunity to participate in Canadian Soccer Championships.

Calgary United Soccer was the first league in Alberta to offer an Over 55 division. It started as a fall tournament, the Kaiser Cup, and has evolved into a division where the majority of each team are 55 years of age or older.

Men's soccer in Calgary continues to show growth at both ends of the league's spectrum. Players are remaining in the league as demonstrated by the growth in the Masters, O45 and O55 divisions and new teams are forming as players graduate from youth soccer or move into Calgary.

Teams may participate in both the indoor and outdoor seasons, although their placement within the league can vary between the two. Newly registered teams in the Open Division are required to start in the lowest division. Those demonstrating strong performance during the season have the option to participate in the league's Promotional Challenge held at the end of each season. An undefeated team from Division 6 has the ability, through a series of challenge games, to earn a position in Division 3 for the following season. Teams from all other divisions have the ability to move up two divisions based on results from challenge games, i.e. from Division 4 to Division 2.

Promotional Challenges

	Outdoor 2016	Indoor 2016/17
Division 1	PASS FC United defeated Abyssinia	No Challenge
Division 2	PASS FC 2 defeated White Eagles	United Nova FC defeated Calgary West Lads 2
Division 3	Evolution FC defeated Cascade Bulldogs	Calgary Inter FC defeated Calgary West Lads 3
Division 4A	South City FC defeated CCSC Croatia	No Challenge
Division 4B	United Nova FC defeated SWU Cruzeiro	No Challenge

Age Demographics of the Men's Program

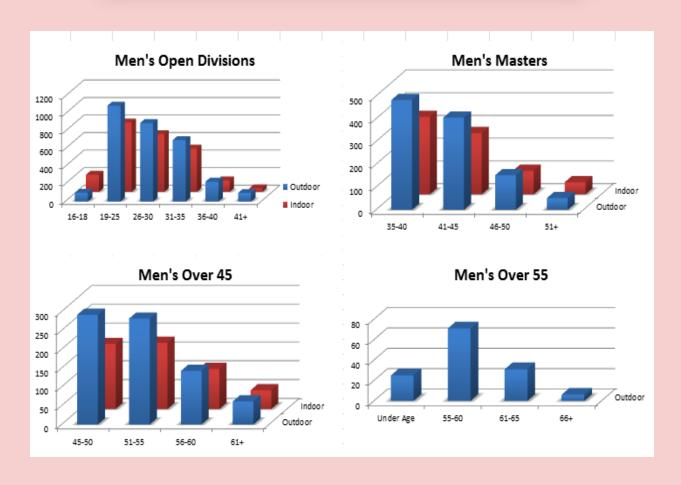
When making the move from youth soccer to adult programs players are also making the move from age based programs to those based upon prior performance. Within youth programs players and teams move within age groups, with the potential of under aged players playing into older age categories. Within adult programs players are not required to move playing categories as they age and often teams will be comprised of a diverse age range. Graduating U18 Tier 1 teams are predominantly comprised of 18 year olds. Within the AMSL the average player age in the men's division was 26 in 2012. Teams in adult programs will often supplement their roster with new players however; rarely will an entire team change over between seasons.

While the greatest majority of U19 players start in lower divisions in CUSA, U19 aged players did comprise 7.5% of Division 1 in 2015 with 21 registered players between 10 teams. This is in contrast to the U23 players comprising 40% of the AMSL membership, 31% of Premier and 25% of Division 1. This would be consistent with the time referenced as being required to adjust to the style of adult game and the required physical size to compete. Add to the fact that within U18 the entire program averages 30 teams over the past few years. CUSA Open Men's Division ranges between 123 to 140 teams, all of which have the opportunity to register U19 players.



Age Demographics of the Men's Program





Co-Ed Program



Co-Ed Program – Just for Kicks

Calgary Co-Ed Rec Soccer was first introduced by the Calgary Soccer Federation (CSF) in the summer of 2002. During this time, the break between the Indoor and Outdoor month's left unused Indoor field space throughout the city of Calgary and allowed for

the Introduction of Co-Ed soccer during the summer months. Creating the Co-Ed program allowed for adults (18+) to learn and enjoy the game of

soccer in a fun, social and recreational environment.

Calgary United Soccer Association (CUSA) launched its inaugural winter season in 2009 with a total of 75 teams participating. In 2012, CUSA completed its full amalgamation of the Co-Ed program and as a result has grown to 160 teams annually combined between the winter and summer indoor and outdoor programs offered.

We strive for adult players to have fun on and off the field and creates a social atmosphere for players to have fun and learn the game of soccer. It remains the only Alberta Soccer Association (ASA) sanctioned Co-Ed Soccer league in Calgary and the only league with CSA certified officials.

Calgary Co-Ed recently added the Outdoor 7v7 program in 2015, where teams compete at the Calgary Soccer Centre on smaller artificial turf fields with field dimensions and nets similar to what is offered to the youth Under-12 program offered by Calgary Minor Soccer Association. At the end of each season, the top team within the group wins the divisional finalist and the team with the best Fair Play is awarded the Fair Play winner.

Recently introduced to the Summer and Winter Indoor programs was the promotion and relegation format, similar to what is offered by CUSA to its Men's and Women's program. The top 2 teams in each division are promoted to the next higher division, while the bottom 2 teams within each division are relegated to the next lowest division.

During the season, teams compete in a regular season format, while finishing off the season with 2 play-off games. The top 4 teams in each division compete for the divisional winner, while the bottom teams participate in 2 friendly matches based on their rankings within the season. The team in each division with the best Fair Play wins the Fair Play award. A unique feature to the Indoor program is that each division title is named after countries from around the world.



Competitive Austria & Belgium



Semi-Competitive Canada & Denmark



Intermediate **Ecuador & Faroe Islands**



Recreational Ghana & Honudras



Ultra-Recreational Ireland & Japan

Co-Ed Fair Play – My Game is Fair Play

Fair play is a fundamental part of the game of soccer. It represents the positive benefits of playing by the rules, using common sense and respecting fellow players, referees, opponents and fans. FIFA created the "My Game is Fair Play" slogan to promote playing by the rules, being sportsmanlike, and showing respect for referees, teammates, opponents and fans. It is an easy to remember slogan that all players should abide by, on and off the field of play.

Calgary Co-Ed followed in the footsteps of Fédération Internationale de Football Association (FIFA) to promote the famous "My Game Is Fair Play" slogan by creating the Fair Play Award. The Fair Play Award is awarded to the team with the highest Fair Play points in each division that represents playing by the rules, being sportsmanlike, showing respect to opponents, referees and teammates. Winner of this award are based on their total points accumulated throughout the season + half of their total Fair Play Points.

Fair Play Points are earned during each game rated by the referee on a scale from zero (0) to ten (10. Factors throughout the season such as yellow or red cards received by team officials/players, forfeitures may affect overall Fair Play ratings. Teams are expected to earn at least 7 Fair Play Points per game over the course of the season.

	Points	s (Pts) +	FPP/2 =	: Total	FPP ((pts			
Team Name	Games	Wins	Loses	Ties	Pts	GF	GA	FPP	Tpts
Team Coed	12	10	1	1	31	91	58	127	94.5
Team Soccer	12	8	4	0	24	71	47	127	87.5

Co-Ed Fair Play Principles

	•				
Fair nia	<i>ı</i> ın an	attitiida	that chow	v itcalt in	behavior
I all bla	, iii aii	attitude	tilat silov	V 163611 III	DCHAVIOL

Respect for others	Hold your opponents and game officials in high esteem for without them there would be no game
Sportsmanship	Show fairness, recognize and appreciate excellence in performance and attitude regardless of team affiliation, enjoy the sport for its own sake
Respect for others	Demonstrate respect of written and unwritten rules (and the spirit of those rules) by following them
Friendship	Promote fellowship within the soccer community not just for your own team
Team Spirit	Believe in each other
Fair Competition	Be part of a just competition; be as cooperative as you are competitive
Equality	Share the sport with others regardless of creed, ethnicity or ability
Integrity	Do the 'right' thing, show grace when winning, good humor when losing
Solidarity	Be allies with one another
Tolerance	Acknowledge, accept and respect differences
Care	Maintain self-control at all times, be considerate of others

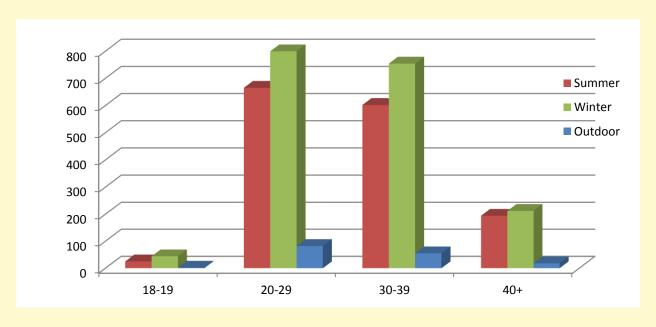
Playing is a privilege not a right

Co-Ed League Statistics

Division		Number of Teams	
	Summer 2016	Winter 2016/17	
Indoor			
Austria	8	9	Competitive
Belgium	7	10	Competitive
Canada	7	9	Semi – Competitive
Denmark	8	10	Semi – Competitive
Ecuador	8	10	Intermediate
Faroe Islands	8	11	Intermediate
Ghana	7	11	Recreational
Honduras	8	11	Recreational
Ireland	8	N/A	Ultra - Recreational
Japan	N/A	N/A	Ultra - Recreational
Outdoor			
7-on-7	7	N/A	Recreational
Total:	76	81	

League	# of teams	# of Players	Male	%	Female	%
Summer 2015 - Indoor		1610	1034	64%	576	36%
Summer 2016 – Indoor	71	1492	953	63%	539	37%
Winter 2015/16		1964	1249	64%	713	36%
Winter 2016/17	81	1817	1184	65%	633	35%
Summer 2016 - Outdoor	7	160	108	67.5%	52	32.5%

Age Demographics



Futsal and Women's Program

Futsal Program

For the first time since 2009, CUSA ran a Futsal program as the Copa Futsal Program became full members of the Association. With this change the league can qualify to send an Alberta representative to the National Championship. Although many of the registered teams showed interest in attending the Championships, the Futsal organizing committee decided to not send any teams, citing the unknown skill levels. After an exciting season, this decision will be re considered for future seasons.

Futsal is similar to soccer but vastly different. The ball is smaller and has less of a bounce which helps players work on their ball control skills. The game is played with 5 players, including the goalkeeper, and 23 minute halves. The last 2 minutes of the second half is stop time and teams get one-30 second time-out per half. Another major difference is that a goalkeeper may only touch the ball once per possession which creates helps create an offensive styled game.

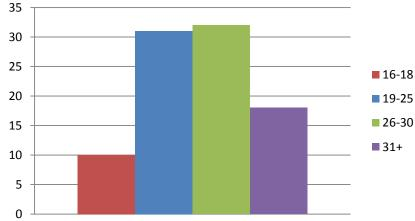




The Canadian National Futsal Club Championships are played on hard courts, typically using basketball court sizes. To help prepare the competitive teams, league play in 2017-2018 was split between gymnasiums at the Genesis Centre and Ambrose University.

6 Men's teams registered for a 10 game regular season before playoffs. Footy FC became league champions after beating FC Smash Bros in a thrilling 9 to 7 final. The Futsal Program also set up exhibition games for Women's teams to try out Futsal and create interest for a program moving.



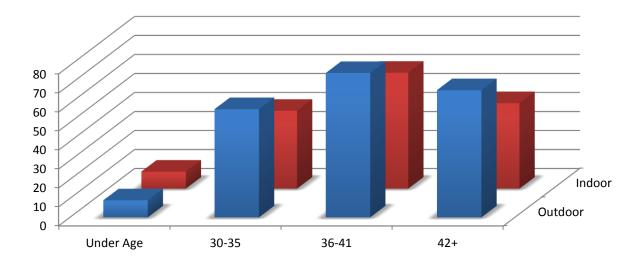


Women's Program

CUSA expanded their programs in the Outdoor 2016 season to include a Women's Classics (Over 30) division. The new program gave female players in Calgary and area a new league to play in. 9 Classics teams were entered into the new program in the Outdoor season and 8 teams made up the initial division in the Indoor 2016-2017 season.

CUSA offered divisions for the Open and Over 40 age groups. Although enough teams did register into the Open Division to make up a division, the skill level between the teams was considered too great to run a competitive league. Growth in these age groups is expected in future seasons.

CUSA has worked with the registered teams to help grow the program. One example is the grandfathering of underage players. It was requested that teams could register up to 2 underage players who are at least 27 years or older. This is similar to how the Over 45 division was started and how the Over 55 division currently is. Over the seasons, the minimum age will increase until the age is 30.



The Classics teams have had success at the Provincial level. CUSA has sent 5 teams to the Outdoor and Indoor competitions, and all 5 have returned with medals. Phoenix Rebels took Bronze and Silver in the top division, Classics Major. Alliance won a regional qualifier over a non-CUSA team before taking Gold in the Outdoor Classics Premier tier. Finally Revolution FC earned a Silver medal in both the Classics Premier Outdoor and Indoor competitions.

Provincial Results

The table below highlights recent results for CUSA teams at the Alberta Soccer Provincial Championships.

COMPETITION		Outdoor 2016	Indoor 2016 17
	GOLD	Scottish	Green & Gold
CHALLENGE CUP	Silver	Green & Gold	Drillers
CUSA Major / AMSL	Bronze	Drillers	Scottish
	Fair Play	Lethbridge FC	Drillers
	GOLD	Callies Bhoys - CUSA	AS Roma
PREMIER	Silver	Calgary Sportif - CUSA	Sparta FC - CUSA
CUSA Premier	Bronze	St Albert Impact	Strikers HPP
	Fair Play	Calgary Sportif - CUSA	Strikers HPP
	GOLD	Storm FC – CUSA	Palermo FC
TIER I	Silver	Futballers FC	Horns
CUSA Division 1	Bronze	St Albert Impact Rangers	KC Sherbrooke
	Fair Play	St Albert Impact Rangers	Horns
	GOLD	Rionero FC	Bumblebee FC
TIER II	Silver	Hoods FC1 - CUSA	Alumni
CUSA Division 2	Bronze	E&C United	Euro FC
	Fair Play	Rionero FC	Alumni
	GOLD	Punjab Eagles - CUSA	PASS FC United - CUSA
TIER III	Silver	FC Waryaa	Les Gaulois
CUSA Division 3	Bronze	PASS FC United – CUSA	Nations FC
	Fair Play	Punjab Eagles - CUSA	Nations FC
	GOLD	Victoria Masters	Transilvania O35 - CUSA
Master's Major	Silver	Santiago Wanderers - CUSA	Victoria
CUSA Master's Elite	Bronze	Callies Elite O35 – CUSA	El Salvador
	Fair Play	Karpaty Masters	Transilvania O35 - CUSA
Master's	GOLD	Lads Club O35B - CUSA	Bosnia Herzegovina
PREMIER	Silver	Chinooks Blackstars – CUSA	Chinooks Blackstars - CUSA
CUSA Master's	Bronze	Scimitar Eagles – CUSA	Gunners FC
Premier	Fair Play	Medicine Hat Wild	Chinooks Blackstars - CUSA
	GOLD	Tsunami Blues	Green & Gold
CLASSICS MAJOR	Silver	Green and Gold	Phoenix Rebels – CUSA
CUSA Classics	Bronze	Phoenix Rebels – CUSA	Angels
	Fair Play	Angels Scottish	Phoenix Rebels – CUSA
	GOLD	Alliance – CUSA	Wind CT
CLASSICS PREMIER	Silver	Revolution FC – CUSA	Revolution FC – CUSA
CUSA Classics	Bronze	Wind CT	SFC Jade
	Fair Play	Wind CT	Revolution FC – CUSA

Outdoor 2016 Senior Provincials



Callies Bhoys
Premier
Gold
Outdoor 2016



Calgary Storm FC Tier I Gold Outdoor 2016



Punjab Eagles Tier II Gold Outdoor 2016



Lads Club Master's Premier Gold Outdoor 2016



Alliance Classics Premier Gold Outdoor 2016



Calgary Sportif FCPremier

Punjab Eagles Tier II

Indoor 2016 17 Senior Provincials



PASS FC United Tier III Gold Indoor 16 - 17



Transilvania O35 Master's Major Gold Indoor 16 - 17



Transilvania O35 Master's Major

Chinook BlackstarsMaster's Premier

Revolution FCClassics Premier

Cups, Tournaments & Special Events

Alberta Major League

The Alberta Major Soccer League (AMSL) started as an idea from Adrian Newman, Bill Malone and Mike Traficante to start a provincial-wide league to help Alberta teams prepare and compete at Provincial and National Championships. The league is now entering its 25th season. The men's program started play in 1992 and the women's program began in 1993. The top teams from Calgary, Edmonton, Red Deer and Lethbridge compete for the chance to represent Alberta at Canada Soccer Association's National Club Championships.

Alberta has captured 16 National Championships, between the men's and women's leagues, including 7 men's championships. In the past 10 years, Calgary men's teams have claimed 6 league titles and Callies Major won the National Championship in 2007 and 2008.

The AMSL league play season runs from May to September with the Provincial Championships held as the marque event in Alberta Soccer's Senior Soccer Fest over the September Long Weekend.

Alberta Major League Men's Standings

		Men's	
Year	League Champions	Provincial Champions	National Champions
2016	Edmonton Scottish	Edmonton Scottish	AB – Edmonton Scottish
2015	Calgary Villains	Edmonton Scottish	ON - London Marconi
2014	Lethbridge FC	Calgary Callies	ON - London Marconi
2013	Edmonton Scottish	Edmonton Scottish	ON - Gloucester Celtic
2012	Edmonton Scottish	Edmonton Scottish	QC - Royal Sélect Beauport
2011	Calgary Dinosaurs	Edmonton Green & Gold	SK - Saskatoon HUSA Alumni
2010	Calgary Dinosaurs	Calgary Dinosaurs	PE - Churchill Arms
2009	Edmonton Scottish	Calgary Callies	MB - Hellas SC
2008	Calgary Callies	Calgary Callies	AB - Calgary Callies
2007	Calgary Callies	Calgary Callies	AB - Calgary Callies
2006	Calgary Callies	Calgary Callies	ON - Ottawa St-Anthony
2005	Calgary Callies	Edmonton Green & Gold	ON - Scarborough GS United
2004	Edmonton Scottish	Calgary Callies	BC - Pegasus FC
2003	Edmonton Scottish	Calgary Callies	AB - Calgary Callies
2002	Calgary Callies	Edmonton Scottish	MB - Sons of Italy Lions
2001	Calgary Dinosaurs		NS - Halifax King of Donair
2000	Calgary Celtic	Calgary Celtic	MB - Lucania S.C.
1999	Calgary Celtic	Calgary Celtic	AB - Calgary Celtic
1998	Calgary Celtic		QC - RDP Condores
1997	Edmonton Victoria	Edmonton Ital-Canadians	AB - Ital Canadians
1996	Calgary Dinosaurs		BC - Westside
1995	Edmonton Victoria		QC - Mistral-Estrie
1994	Edmonton Scottish	Edmonton Ital-Canadians	AB Ital-Canadians
1993	Edmonton Ital-Canadians		BC - Westside Rino
1992	Edmonton Ital-Canadians		BC - Norvan ANAF

United Soccer League's Premier Development League (USL PDL)



The *Calgary Storm* entered the 2001 United Soccer Leagues Premier Development League (USL PDL) as apart of a three team expansion, bringing the number of teams to 44. The team took home the Regular Season title and finished runner-up to the league champions Westchester Flames after the playoffs.

The USL PDL was the 4th division within the USL and the Storm moved to the 4th division A-League. They played 3



more seasons, known as the *Mustangs* in their last season. The Storm only qualified for the playoffs once more, losing in the first round.

Calgary Foothills Football Club began in 2014 within the USL PDL. In only their second full season in the PDL *Calgary Foothills FC* have had a Cinderella season. They were voted to only have a 4% chance of winning the Northwestern division. A division that includes the Seattle Sounders U23 and Portland Timbers U23, whom they beat both in regular season play enroute to winning the Northwest division. *Foothills FC* then beat Seattle Sounders, for the third time in nine days, in the first round of play offs to qualify for the Western Conference finals.



They won the Western Conference beating FC Golden State and then powerhouse FC Tuscon, and made the final four. *Foothills FC* moved on to beat the Ocean City Nor'Easters in New Jersey, in the final four to make the PDL final. *Calgary Foothills FC* made the finals of the Premier Development League championship vs. Michigan Bucks in Pontiac, Michigan where they lost in an 3-2 heartbreak.



BLACK CUP EST.1913



The Black Cup is the oldest soccer trophy in Calgary. The first competition for the Black Cup was held in 1914. The Calgary Caledonian Soccer Club has been the most successful club in the tournament, winning the trophy 25 times throughout the tournament's history.

Black Cup Champions						
Year	Champion	Runner-Up				
2016	Callies Major	Foothills Darts Spurs				
2015	Callies Major	Brothers United				
2014	Callies Major	Hoods FC 2				
2013	CTFC Imperials	Callies O35A				
2012	Callies Major	Callies Elite O35				
2011	Callies Maior					

The tournament format is a single-elimination format and is held in September following the

completion of Provincials. This tournament is the only opportunity for AMSL, Premier and Division 1 teams to compete for a City Cup which makes this competition one of the toughest to win. Any registered Outdoor team in Calgary United Soccer is eligible to participate.

Black Cup – Registered Teams							
Division	12	13	14	15	16	Titles	Finalists
AMSL/Major	1	1	1	1	1	4	
Premier	1	3	4	2	2	1	1
Division 1	2	2	2	3	4		1
Division 2	0	0	1	2	1		
Division 3	1	2	3	3	2		1
Division 4	1	1	2	2	2		
Division 5	1	1	0	1	3		
Division 6	0	1	0	0	2		
Master's Elite	<u>1</u>	<u>1</u>	<u>1</u>	<u>2</u>	<u>1</u>		2
Total	8	12	14	16	18		



CALGARY CUP EST.1999



The Calgary Cup gives a second and final opportunity for Division 2, Division 3 and Master's Elite teams to win a City Cup. The Cup is a single-elimination format and is traditionally held in September.

Calgary Cup Champions						
Year	Champion	Runner-Up				
2016	Hoods FC 1	Calglen United				
2015	Tavua Fiji	Dinosaurs Alumni O35				
2014	Hoods FC 2	Chinooks Elephants				
2013	Callies Samba	Fooz FC				
2012	Chinooks Elephants	Desert Warriors				
2011	Blizzard Phoenix					

Any registered Outdoor team in Calgary United Soccer in Division 2 and lower are eligible to participate.

Calgary Cup – Registered Teams							
Division	12	13	14	15	16	Titles	Finalists
Division 2	4	2	1	2	1	2	
Division 3	5	8	5	3	6	2	
Division 4	3	2	6	3	1		
Division 5	3	1	1	3	2		2
Division 6	2	2	0	1	3		
Master's Elite	2	4	2	2	2	1	2
Master's Premier	1	0	1	1	0		
Minor Guest Team	<u>0</u>	<u>0</u>	<u>0</u>	<u>0</u>	<u>1</u>		<u>1</u>
Total	20	19	16	15	16		



TONY MARQUES MEMORIAL CUP EST.1997

one weekend single-elimination to non-provincial teams in the

CALGARY UNITED

The Tony Marques Memorial Cup has traditionally been a one weekend single-elimination tournament held during the last weekend in May. It is open to non-provincial teams in the Open, Master's, Over 45 and Over 55 divisions, as well as the Master's Premier division. Games are shortened to two-25 minute halves which creates a fury of action throughout the weekend.

The competition is named after a past Calgary United Soccer President, the first elected following the amalgamation of Calgary Soccer and United Soccer. Tony played with Juventus in the Men's Open Premier Division and later in the Master's Division with many from the same team. Tragically Tony passed away while in Mexico in October 1996.

	Tony Marques Memorial Cup							
Champion Runner-Up								
2016	XiFC	Crusaders FC						
2015	CWSC United	Maccabi						
2014	Fiji United FC	Freemen FC						
2013	Desert Warriors	CPA Blues						
2012	Lads Centaur	Royals FC						
2011	FC Albania							

Tony Marques – Registered Teams							
Division	12	13	14	15	16	Titles	Finalists
Division 4	14	10	14	9	4	3	4
Division 5	10	5	7	6	3	2	1
Division 6	4	4	3	2	6		
Master's Premier	0	0	0	2	1		
Master's 1	0	0	2	0	0		
Master's 2	0	0	1	0	0		
Master's 4	0	1	0	1	1		
Over 45B	0	0	1	0	0		
Over 45C	0	<u>0</u>	<u>1</u>	0	0		
Total	28	20	29	20	15		



Tony Marques Memorial Cup Champion 2016-XIFC

JOHN BURNS MEMORIAL CUP EST.1999

onoring John Burns. The e., and Over 45 and Over but the Outdoor season. hn Burns Memorial Cup,

The Airdrie United Soccer Club began a memorial tournament in 1999 honoring John Burns. The competition is held annually for Master's teams, except Master's Elite, and Over 45 and Over 55 teams. The tournament uses a single-elimination format throughout the Outdoor season. The Chinooks Blackstars have been the most successful team in the John Burns Memorial Cup, winning the trophy 3 times from 2007 to 2012.

The original tournament was held in a *family, friendly manner*. For each foul or knockdown the player was required to stop and assist his opponent back to his feet.

Teams that participate in Masters Premier and lower are eligible to participate, including all those registered in Over 45 and Over 55 Divisions.



	John Burns Memorial Cup Champions					
	Champion	Runner-Up				
2016	Chinook Blackstars	Blue Steele				
2015	Blue Steele	Southside Rangers O45A				
2014	Southside Rangers O45A	Calgary Boom Legends				
2013	Cancelled Due to Calgary	Floods				
2012	Chinooks Black Stars	Callies O35B				
2011	Lads Club O45A					
2010	Wolves Soccer Club					

John Burns Memorial Cup — Registered Teams									
Division	12	14	15	16	Titles	Finalists			
Master's Premier	3	1	1	2	2	1			
Master's 1	4	4	5	2	1	1			
Master's 2	0	0	0	1					
Master's 3	0	1	0	2		1			
Master's 4	0	0	0	0					
Over 45A	3	2	2	3	1	1			
Over 45B	<u>0</u>	<u>1</u>	<u>0</u>	<u>0</u>					
Total	10	9	8	10					

CENTENNIAL CUP

EST.2005

CALGARY UNITED

CUSA

SOCCER ASSOCIATION

The Centennial Cup was first offered in 2005 as a tournament for lower division Master's, Over 45 and Over 55 teams to coincide with the celebration of the 100^{th} year of soccer in Calgary. The Villains Alumni Soccer Club donated the current trophy in 2008 to award to the tournament's champion. The Centennial Cup is a single-elimination tournament held throughout the Outdoor season. Teams are eligible for the competition if they are registered outdoor teams in Master's 2 or lower; Over 45B or lower or any Over 55 team.



Centennial Cup Champions					
	Champion Runner-Up				
2016	Ginos Drillers O35	Rangers Athletics O35			
2015	Lads Club O35C	Neighbourhoods O35			
2014	Selects	Southside Rangers O55			
2013	Cancelled Due to Calgary Floods				
2012	2 Calgary Storm O35 Villains Alumni O45B				
2011	1 Cochrane Rangers O35B				
2010	Genesis Land Dogs				

Centennial Cup – Registered Teams						;
Division	12	14	15	16	Titles	Finalists
Master's 2	6	6	5	4	2	1
Master's 3	1	3	2	3		1
Master's 4	2	0	0	1	1	
Over 45B	6	4	4	3	1	1
Over 45C	0	0	2	1		
Over 45D	0	1	0	0		
Over 55	<u>0</u>	<u>2</u>	<u>2</u>	<u>1</u>		1
Total	15	16	15	13		

KAISER CUP EST.2008

The Kaiser Cup started in 2008 as an Over 55 tournament in recognition for Bernie Kaiser, who, at the time, was CUSA's oldest active player. Bernie last played in the tournament in 2012. The competition, prior to 2014, was open for Over 55 players in the Over 45 divisions to register a team to vie for the trophy. The 2012 and 2013 editions of the tournament used a round robin format and the team with the most points won the Kaiser Cup. Due to the Calgary floods, the 2013 tournament was cancelled mid-season and no champion was determined.

The Kaiser Cup was only offered to registered Over 55 league play teams after CUSA started offering a division in 2014. Once league play had finished, the top teams in the standings competed for the coveted Kaiser Cup. Southside Rangers O55 became the first Over 55 team to win the Kaiser Cup, followed by Selects O55 in 2015.



Kaiser Cup Champions				
	Champion	Runner-Up		
2016	Cochrane Rangers O55	Selects O55		
2015	Selects O55	Cochrane Rangers O55		
2014	Southside Rangers O55	Selects		
2013	Cancelled Due to Calgary Floods			
2012	Villains Alumni O45B	Southside Rangers O45B		
2011	Lads Club			
2010	Lads Club			

ASSOCIATION



2016 Champions Cochrane Rangers 055

CALGARY NATIONS CUP Davinder Singh Kajla Memorial Trophy

The Calgary Nations Cup Tournament began in 2006 in memory of the late Davinder Singh Kajla. This annual tournament has seen 36 different nations compete for the *Davinder Singh Kajla Memorial Cup*. Competing teams will represent nations, and building their rosters with players who are from those nations or have heritage ties back to their grandparents. The goal behind the tournament is to expand knowledge and excitement around soccer and to keep young adults engaged in building a community that recognizes diversity and works together.

This tournament has become the must see soccer event of the summer and highlights diversity, cultural

awareness and sportsmanship amongst players, fans and nations. The Nations Cup has also had a global span outside of Calgary and Alberta. A Fijian newspaper ran a story about the tournament after Team Fiji claimed their first Nations Cup victory in 2013.

Over the years, the Nations Cup has offered four different divisions. The Open Division allows for players aged 16 and older to compete, and showcases some of the best soccer talent in the area. The Players aged 35 and older can sign up for the Master's Division and shows the legacy of many nations. The Over 45 Division highlights that age is not an issue when representing your

Calgary Stampeders

@calstampeders

Stamps TV: Check out some ! The Calgary Nations Cup kicks off at Foothills Athletic Park July 29-31! @cusa_events



country. The Women's Division displays the growth of premier female soccer. Co-Ed and Over 55 divisions could also be offered in the future to align with all the programs CUSA currently offers.



Outdoor Nations Cup The 11th Annual Outdoor Nation's Cup was held between July 29th and August 1st 2016. 29 teams registered, the highest number of teams entered in the event, which included a record high 24 Men's Open teams. 5 Men's Master's teams also competed in the tournament. The Nations Cup featured tons of excitement and a very rich display of talented players from across Canada. Coupled with the tremendous growth that the tournament experienced, a new logo to mark the beginning of a new decade of the tournament was also unveiled.

The Zimbabwe Master's team was crowned champions of the Over 35 division after a very impressive run in the tournament. In what was a very entertaining and tense finale, South Sudan emerged winners in the final Game over Chile to earn the crown of the Men's Open Division Champions.

	2016 Results					
Champion	Open Men's	South Sudan				
	Master's	Zimbabwe Masters				
MVP	Open Men's	Joseph Abiba - South Sudan				
Master's Dalubuhle Ncube - Zimbabwe Mast		Dalubuhle Ncube - Zimbabwe Master's				
Golden Boot	ot Open Men's Roba Bugzey - South Sudan					
	Master's	Dalubuhle Ncube - Zimbabwe Master's				
Goaltender Open Men's Sergie Levia - Chile		Sergie Levia - Chile				
	Master's Kalton Ngwenya - Zimbabwe Master					
Sportsmanship	Sportsmanship Open Men's South Sudan					
	Master's	Korea Republic Masters				



South Sudan 2016 Davinder Singh Kajla Memorial Trophy



Zimbabwe Masters 2016 Master Champions

Indoor Nations Cup



INDOOR NATIONS CUP CALGARY The Outdoor Nations Cup inspired CUSA to start an Indoor Nations Cup tournament in 2015. Demand for an indoor tournament had been building for some time, and after the Annex was built at the Calgary Soccer Centre, CUSA brought together 26 teams to the competition. Most nights there was only standing room at the Calgary Soccer Centre as fans poured in to cheer for their countries.

The 3rd Annual Indoor Nations Cup was held between March 27th and April 12th at the Calgary Soccer Centre. Tournament registration exploded as 21 Men's Open and 6 Men's Master's teams competed for the coveted championships. This was an increase of 7 Men's Open teams as compared to the previous year. 10 teams were new countries to the Indoor Nations Cup, including 5 who played for the first time in any Nations Cup. After two weeks of competition, in the end Canada emerged as the Men's Open Champion and Chile won the Men's Master's division. It was a first for both countries.

2017 Results				
Champion Open Men's Canada				
	Master's	Chile Master's		
Golden Boot	Open Men's	Dominic Russo – Italy		
	Master's	Mark Slade – Chile		
Sportsmanship	Open Men's	England		
	Master's	Croatia and Serbia		



Canada - Open Division Champions 2017



Chile O35 - Masters Champions 2017

	CALGARY NATIONS CUP	Outdoor Nations Cup 2016	INDOOR NATIONS CUP CALGARY	Indoor Nations Cup 2017
Open Champion	South Sudan		Canada	*
Open Runner-Up	Chile	*	Scotland	$\boldsymbol{\times}$
Open Semi-Finalist	Ghana	*	Afghanistan	
Open Semi-Finalist	Iraq	الله اکبر	El Salvador	**
Open Sportsmanship	South Sudan		England	
Master's Champion	Zimbabwe		Chile	*
Master's Runner-Up	India	•	Romania	
Master's Semi-Finalist	Croatia	***	Egypt	BÌS
Master's Semi-Finalist	Fiji		Scotland	X
Master's	Korea	11 11	Croatia	STATE OF THE PARTY
Sportsmanship	Republic	111	Serbia	

Co-Ed Tournaments

In keeping with the objective of the Coed League to provide a fun, social atmosphere to the game of soccer the league offers three tournaments annually for the membership. Participants in the tournaments can be registered to any Alberta Soccer Association adult program. Within each tournament fair play and sportsmanship is recognized. Year over year the interest remains strong with many teams returning for each tournament.

Kick the Winter Blues

The 4th Annual Kick the Winter Blues (KTWB) tournament was held on December 16-17, 2016 at the Calgary Soccer Centre. The KTWB was created in 2013 to allow for players/teams to have a fun and social event during the Christmas break. Originally, the tournament was offered as a Men's and Co-Ed indoor tournament in the month of February. Since 2014, the tournament is now offered in the month of December and is now only offered to the Co-Ed program.



During the 4th Annual KTW, a total of 13 teams participated in the tournament, where teams were spilt into 3 competition categories:

- Santa Claus Championship A Competitive
- Frosty the Snowman Championship B Intermediate
- Grinch Championship C Recreational

During the tournament teams competed in a total of 4 games over the two day event with 2 games on December 16th and 2 games on December 17th. For the first time at the KWTB, participants were strongly encouraged to dress up in their best summer fun outfits for a chance to win the "Best Dressed Team" award.

The 5th Annual Kick the Winter Blues will be held in December, 2017.

4th Annual Kick the Winter Blues Tournament Results

Competition	Champion	Fair Play Winner
Santa Claus Championship A	Sweet Feet	Sleighmores
Frosty the Snowman Championship B	The Naughty List	Tatertots United
Grinch Championship C	The Ho Ho Hoes	The Ho Ho Hoes/Just For Fun
Best Dressed Team	Missile Toes	

Boxers, Bras and Beerfest Co-Ed Tournament

The Boxers, Bras and Beerfest Coed tournament was first offered by CUSA in 2004 with teams playing at the Calgary Soccer Centre. The 12th Annual Boxers, Bras and Beerfest (BBB) Tournament was held on September 30 to October 1st, 2016 at the Calgary Soccer Centre.

The Boxers, Bras and Beerfest is best known for its long tradition of players, referees and coaches wearing boxers and/or bras over their uniforms throughout the tournament. The team that dresses the best during the tournament is awarded the "Best Dressed Team" award.



Originally, when the BBB was first introduced to the Co-Ed program in 2004, it was limited to the first 16 teams to register with Calgary Co-ed, due to limits on field availability. Throughout the years the 16 team maximum was eliminated and extended to unlimited registration due to field availability and the growing interest in the tournament.

During the 2016 tournament, a total of 16 teams took part in the event. Teams were divided into the following categories based on their skill level and/or registered league play team

Each team played in a total of 4 games over the two day event with 2 games on Friday, September 30th and 2 games (including finals) Saturday October 1st. During the event we saw some unique team outfits such as a tie dye completed uniforms, tutus, and a full team of smurf players with matching hats.

The 13th Annual Boxers, Bras and Beerfest will be held on Friday, September 29th to Saturday, September 30th at the Calgary Soccer Centre.

12th Annual Boxers, Bras and Beerfest Tournament Results

Competition	Champion	Fair Play Winner
Bikini – Tier A (Competitive)	You'd Swipe Right	Smurf City
Drawers – Tier B (Intermediate)	Here For Beer	Timberhawks
Lingerie – Tier C (Recreational)	Narwhals	Timberhawks 2
Undies – Tier D (Recreational)	Elegantly Wasted	Young & The Rested
Best Dressed Team	Onion Baggers	

Fair Play and Division Champions

		Summer 2016	Winter 2016 - 2017
	Austria		
	1st Fair Play	Blue Steele	Danny Dichio & The Slippery Pigeons
	2nd Fair Play	Danny Dichio & The Slippery Pigeons	U Mad Bro?
	Champion	Danny Dichio & The Slippery Pigeons	Danny Dichio & The Slippery Pigeons
_	Belgium		
	1st Fair Play	Hornets	The Call Me Maybes
	2nd Fair Play	Shoot It Straight	Tripods
	Champion	Timberhawks	The Call Me Maybes
	Canada		
1 1 1 1 1 1 1 1 1 1 1 1 1 1 1 1 1 1 1	1st Fair Play	The Call Me Maybes	Mega Whats
1	2nd Fair Play	The Mega Whats	Shoot It Straight
	Champion	The Call Me Maybes	S.Wanderers
	Denmark		
	1st Fair Play	Rompe Palle	Drunk and Looking To Score
	2nd Fair Play	Kensington Wednesdays	Rompe Palle
	Champion	AL Fakher	Trojans FC
	Ecuador		
	1st Fair Play	Moose Knuckles	Team Tuna
S	2nd Fair Play	Fresh Meat	Moose Knuckles
	Champion	Alliance	Goaldiggas
	Eargo Islanda		
	Faroe Islands	Florest Marie	Flored West
	1st Fair Play	Elegantly Wasted	Elegantly Wasted
	2nd Fair Play	Tripods GRS Stratogists	Retro Blitz Timberhawks 2
	Champion	GPS Strategists	TITIDETTIAWKS Z



Ghana

1st Fair Play 2nd Fair Play Champion

Team Tuna Dregs Team Tuna Football Club Sandwich Young and the Rested Loco Amigos

Honduras



1st Fair Play 2nd Fair Play Champion

Turbo Turtles Rat Pack

Domestic House Cats

Rabid Salamanders Velocity **Rabid Salamanders**



Ireland

1st Fair Play 2nd Fair Play Champion

Football Club Sandwich Rabid Salamanders Football Club Sandwich

Outdoor 7v7

1st Fair Play 2nd Fair Play Champion

Velocity Tripods **CFC Sabres**

Women's Futsal Tournament

CUSA ran its first Women's Futsal tournament January 8th and 9th, 2017 at Ambrose University. 5 teams competed in a fun and recreational environment. Many players tried out the sport for the first time, and others continued to develop their skills as individuals and as a team.

The tournament began as an increased demand for Women's Futsal. CUSA did not have enough teams to run a league during the Indoor 2016-2017 season, but the interested teams did still show interest in playing the sport in a game experience.

Competitive Division			
1 st Place CJSC Trojans			
2 nd Place	Ambrose Lions		

Recreational Division			
1 st Place Wrangler Raiders			
2nd Place Santos FC			
3rd Place One Size Futsal			



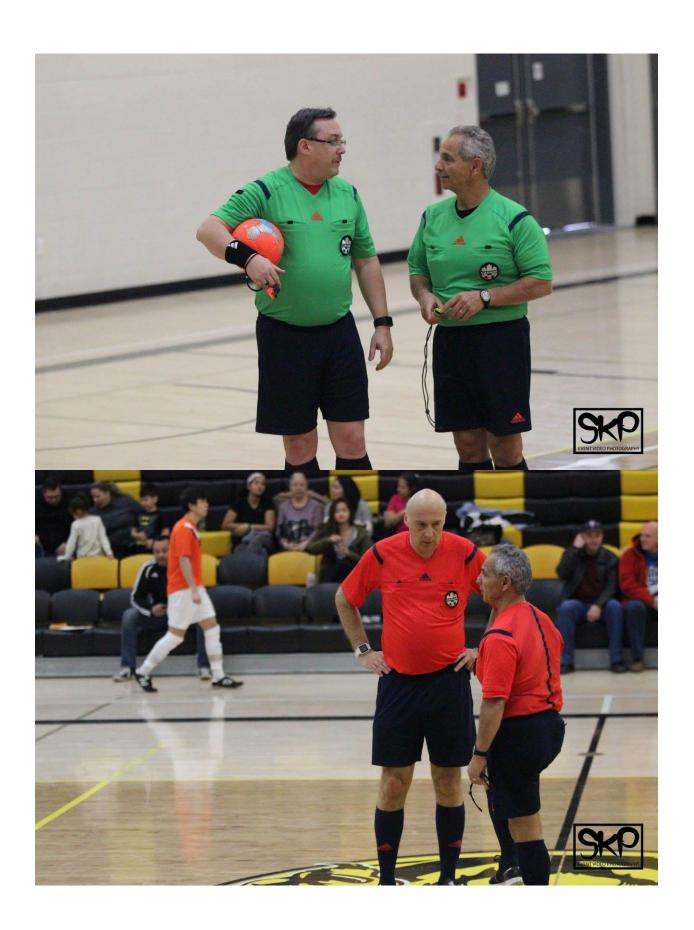
Family Day Long Weekend Futsal Tournament

In response to the positive reviews of the Women's Futsal Tournament in January 2017, CUSA offered a Family Day Long Weekend Futsal Tournament. 6 Men's teams took part in the tournament from February 18th to 20th, 2017 at Ambrose University. The sport of Futsal is growing within the City of Calgary as evident from the skill of all the players during the tournament.

The teams were a mix of skilled Futsal teams to first time Futsal players. Some of the teams came from the Men's Futsal League, and one team was a CMSA U18 team trying out Men's play for the first time. Colombia defeated Sweet Feet late in the second half of the championship game to finish in the top spot.

1 st Place	Colombia
3 rd Place	Villa FC
4 th Place	Mad Dogs
5 th Place	Young Boyz
6 th Place	MSB Strikers





Discipline Report

CUSA is committed to delivering a competitive, fun and <u>SAFE</u> soccer experience for its members. This means striking a balance between ensuring that players are able to compete in the programs within the laws of the game and application of sanctions that are sufficient to deter undesirable actions on or around the pitch.



Discipline Committee:

Over the course of 2016 so far we held 21 discipline committee hearing evenings. This is when players

dispute the initial decision given out by the Discipline Coordinator, or sometimes in certain circumstances when players must attend a hearing as compulsory. Our committee is made up of three people who volunteer their time:

- 1. An experienced Chairperson, who is often still playing or involved in the game in some capacity.
- 2. An experienced referee/official, who can offer their insight from a referee's perspective.
- 3. A member at large; this can be any responsible individual from any club within our system.

We seek to make this committee as diverse as possible, so that it is mutually beneficial for both the player and the league. We continue to recruit new, responsible members the opportunity to sit on our Committee as a Member-at-Large so that they can help in the decision-making process as well as learning more about how we operate, in the hope that they can feedback to their clubs about the work we do and the standards we set. We had 19 different Discipline Committee members throughout the year, including 6 who hadn't appear on the committee before. We continue to have a proactive approach in engaging with teams and players which helps us to improve relationships.

We have also invited in several other teams to our committee in an unofficial capacity; for example when we see behavioral patterns emerging or when they are due to play a team against which there have been problems during previous games. The teams seem to have responded well to this pro-active approach; they are able to voice their views and our committee are able to impart advice to help the teams in their future conduct.

	2016	2015	2016 17	2015 16
OIAL (Offensive/Insulting/Abusive Language) at official	37	57	40	36
Violent Conduct	52	65	50	40
Boarding	-	-	77	102
Second Caution	121	130	124	146
Red Cards (total)	301	335	328	383
Discipline Cases				
By Review	201	304	300	355
By Committee	21	31	28	28
Sent to Alberta Soccer (annual)	11	10		

Referee Management Operations Committee

The Referee Management Operation Committee (RMOC), is an operational, joint committee of the Calgary soccer associations (CMSA, CWSA, and CUSA).

The mandate of RMOC is:

- To support the development of referees in Calgary
- To set game ratings and referee ratings for all referees assigned by the Calgary Referee Scheduler
- To set referee payment rates, subject to the approval of the Leagues, and facilitate remuneration of referees.
- To schedule referees
- To establish, manage, and monitor the contracts of the Referee Scheduler and Referee Payments Co-ordinator.
- To recommend to ASA appointments for the Referee Development Committee
- To recommend to ASA appointments for regional or national training

In the past twelve months the Referee Management Operations Committee has continued to develop certain areas:

- Recruited 2 new well-respected Referee Representatives
- Changed the Mentorship form to enable more in-depth mentoring
- Directing mentoring funds only to the Referees who need it.
- Amended the local procedure on game assignment and eliminated the trading of assignments between officials.
- Produced a database which we gather information on all Referees which will assist in the rating process.
- Had a detailed review of all referee ratings and adjusted them accordingly, completed between each season.
- Continued the mentoring program into the Outdoor 2016 season
- Continued to offer on-field education sessions in partnership with the Calgary District Soccer Referees Association (CDSRA)

RMOC reviews twice annually the local ratings assigned to officials along with the local game ratings. As part of this review process the team submissions for Referee Evaluations are taken into consideration. Without this feedback, be it for a good or a poor performance by the official, RMOC has only limited mentorship and assessment reports to consider as the determinant for a referee's rating.





The Calgary District Soccer Referees Association (CDSRA) is an organization for the development and improvement of referees. It is the only organization that regularly offers post entry level training of referees in District 4 (Calgary) and surrounding districts (Foothills, Airdrie Big Country). The CDSRA currently has approximately 100 members.

Twice in every month and year-round the CDSRA offers integrated referee training classes (IRT) in Calgary for its members. These classes are taught by ASA instructors and we are lucky enough to have 2 CSA National Instructors within our association who have access to the latest FIFA and CSA training modules. This gives our members the best possible training available to

any referees worldwide and the better the referees we have in the soccer community, of course means the betterment of soccer in general for CUSA and its member teams. This IRT training is not just limited to CDSRA members, any referee who is registered to referee CUSA games can attend up to 2 sessions for free to see what it is all about before deciding to join!



The CDSRA is a non-profit organization and the biggest percentage of our modest membership fee goes into the cost of the IRT training. Our biggest challenge is arranging field time for the IRT classes. This is because of the cost and time slots available on suitable fields that are accessible for all referees. CUSA has been very supportive of the CDSRA in past years by kindly providing this field time free of charge from their own fields like Broadview or from spare time slots at the Calgary Soccer Centre — without this kind of support from CUSA, the IRT training sessions would not be able to be the success that they have been and for this, the CDSRA and all referees in Calgary that attend these sessions are truly grateful!!

The CDSRA would like to take this opportunity to thank CUSA for their support and look forward to working together for many future years for the development of Soccer in Calgary.

Laurie Hastings President

Giving Back

Calgary Street Soccer is a registered non-profit organization formed to help homeless men and women get their lives back on track through the power of sport, specifically soccer. The benefits of playing a team sport are physical, emotional and psychological.

The initiative started in 2006 and has led teams to the Homeless World Cup. Over 300 individuals have been apart of programs in Vancouver, Montreal, Toronto, and, of course, Calgary. The Homeless World Cup



has been held annually since 2003. Canada first competed in 2004 but has never finished in the top 4 at any tournament. Calgary hosted the National Championship in 2008, which is used to select the individuals who represent Canada at the World Cup.

By providing the facilities, equipment, and structure for a relatively inexpensive team sport like soccer, the Calgary Street Soccer offers a positive, character building experience that players can carry into the rest of their lives.

CUSA members contribute \$10 from each team registration to this program.

KidSport Calgary is the largest of the 178 KidSport chapters working across Canada. Its mission is to make sure no child is on the sidelines because they cannot afford sport registration fees. According to a 2014 CIBC national survey, a third of Canadian children cannot afford to participate in organized sports due to high registration fees. Alberta has the highest costs of children's sport in Canada; on average, Alberta parents spend \$1,428 per child each year to participate in sports.

Soccer is the most supported sports, helping 1,574 kids and donating \$403,325 in 2015. Hockey is the next largest sport which KidSport supports with 485 kids in 2015.

The Calgary chapter of KidSport was founded in 1995 and is an amateur athletic association rather than a registered charity. It is eligible to issue donation receipts.

CUSA members contribute \$20 from each team registration to this program.



Financial Review

On June 5, 2017 the chartered accounting firm of Lockhart LLP completed an audit on Calgary United Soccer Association for the year ended March 31, 2017.

CUSA's financial decisions are based on building a strong foundation from which the league can invest into the development of infrastructure, officials and coaches to deliver a diverse array of affordable programs to its members. CUSA continues to devote its use of funds to on-field activities, with over 74% of all expenditures disbursed directly to on-field expenses excluding administrative items.

From planning to execution the Board oversees the annual preparation of the financial budget, financial controls, practices and policies. There is a strong focus on meeting the operational needs of the Association while continuing to provide the resources for the growth of the sport by reinvesting future surpluses in the development of soccer in our city.

We support automation in the delivery of its services and has seen success in eliminating redundancies and increasing efficiencies. For instance, CUSA's steadfast commitment to best banking practices has seen better than average returns on investment certificates and stronger results when combined with annual reviews and favorable reductions of credit card processing fees. 2016-2017 saw a significant one time event - revenues include a one time donation from the Calgary Soccer Federation in the amount of \$152,885.34.

CUSA remains committed to attain financial sustainability by using a well-managed financial system and through building alliances in the community. Obtaining increased third party partnership revenues remain a goal of the association. Past year results saw CUSA establishing partnerships with a growing number of companies that provide products and services to our members. Fishers Soccer Shack and

Sport plays a significant role in the economic, as well as the social life of communities, by providing jobs, boosting tourism in large and small communities alike, contributing to neighbourhood economic renewal and enhancing skills and productivity n the workplace. The Conference Board of Canada reports that Canadian households spent \$15.8 billion on sport in 2004, or 2.18 percent of total household spending which translates into \$1,963 in sport spending per Canadian household. Canada's sport sector employs 2% of all jobs in Canada,

The True Sport Report 2015

ProActive Health Group provide value added benefits for our membership. The past three summers CUSA has employed a summer student to assist with improving the delivery of competitions, this position is 75% grant funded. CUSA qualifies for a Casino license approximately every couple of years. With providing volunteers to work at the event, in turn, CUSA receives gaming funds that are disbursed directly to on-field expenses. Grants fund the Board's efforts on implementing the next phase of CUSA's Strategic Plan.



CALGARY UNITED SOCCER ASSOCIATION Statement of Operations March 31, 2017

IVIdICII 31, 2017		
	2017	2016
REVENUE	1	4
Outdoor program	\$ 1,086,028	\$ 1,139,26
Indoor program	919,065	955,08
Alberta Soccer Association	261,863	272,90
Donations	197,756	71,21
Future facility fund contributions	114,800	117,20
Tournaments and league cups	111,656	109,77
Casino	56,330	36,29
Amortization of deferred capital contributions	36,206	42,58
Interest revenue	19,564	9,04
Membership meeting and miscellaneous	15,111	21,20
Inter-association administrative support	10,000	10,00
Nationals 2015	-	83,65
Sponsorship	-	2,00
	<u>2,828,379</u>	<u>2,870,23</u>
EXPENSES		
Field rentals - indoor	494,275	503,28
Field rentals - outdoor	425,293	428,78
Referee fees	391,578	384,90
Salaries and benefits	382,772	371,44
Alberta Soccer Association	275,073	273,22
Tournaments and league cups	125,378	103,84
Bank charges and processing fees	48,781	53,49
Trophies and awards	47,080	38,69
Licenses and contracts	45,984	43,19
Office rent and janitorial	43,383	44,81
Amortization	36,206	34,34
Repairs and maintenance	29,250	34,02
Referee program administration	26,913	27,71
Office supplies	21,194	18,62
Membership meetings	19,649	26,86
Utilities - Broadview and office	18,661	16,13
Donations	13,940	16,77
Bad debts	13,684	8,50
Team travel	11,250	14,55
Professional fees	10,072	12,62
Insurance	7,078	3,62
Advertising and promotion	5,503	3,46
Referees and coaching clinics	1,172	1,40
Nationals 2015	-	67,78
Miscellaneous	-	<u>5,08</u>
	2,494,179	<u>2,537,20</u>
EXCESS OF REVENUE OVER EXPENSES BEFORE OTHER ITEMS	\$ 334,200	\$ 333,02
Other Revenue – Expense recoveries	15,000	-
EXCESS OF REVENUE OVER EXPENSES	<u>15,000</u> 349,200	333,02
See note to financial statements	<u></u>	

LOCKHART LLP

53

CALGARY UNITED SOCCER ASSOCIATION

Statement of Financial Position

March 31, 2017

	2017	2016 (revised)
ASSETS		
CURRENT		
Cash	\$ 397,292	\$ 974,266
Restricted cash (Note 2)	5,180	61,510
Investments (Note 3)	1,367,888	433,064
Accounts receivable	956,913	939,021
Prepaid expenses	<u>52,831</u>	<u>4,035</u>
	2,780,104	2,411,896
LONG TERM INVESTMENTS (Note 3)	265,950	438,981
CAPITAL ASSETS (Note 4)	<u>121,539</u>	<u>150,606</u>
	<u>\$ 3,167,593</u>	\$ 3,001,483
LIABILITES AND NET ASSETS		
CURRENT		
Accounts payable	\$ 39,867	\$ 31,822
Wages payable	18,659	17,819
Employee deductions payable	-	9,475
Goods and services tax payable	42,730	45,646
Team fees and team deposits received	1,264,763	1,346,569
Deferred cash contributions (Note 2)	<u>5,180</u>	<u>61,510</u>
	1,371,199	1,512,841
DEFERRED CONTRIBUTIONS RELATED TO CAPITAL ASSETS (Note 5)	39,882	76,088
PERFORMANCE BONDS	<u>7,177</u>	<u>12,419</u>
	<u>1,418,258</u>	<u>1,601,348</u>
NET ASSETS		
Unrestricted fund	1,144,579	917,318
Invested in capital assets	81,656	74,517
Future Facility Fund (Note 6)	523,100	408,300
	<u>1,749,335</u>	<u>1,400,135</u>
	\$ 3,167,593	\$ 3,001,483
CONANTITATINE (ALLE 7)		

COMMITMENTS (Note 7)

ON BEHALF OF THE BOARD

See notes to financial statements LOCKHART LLP

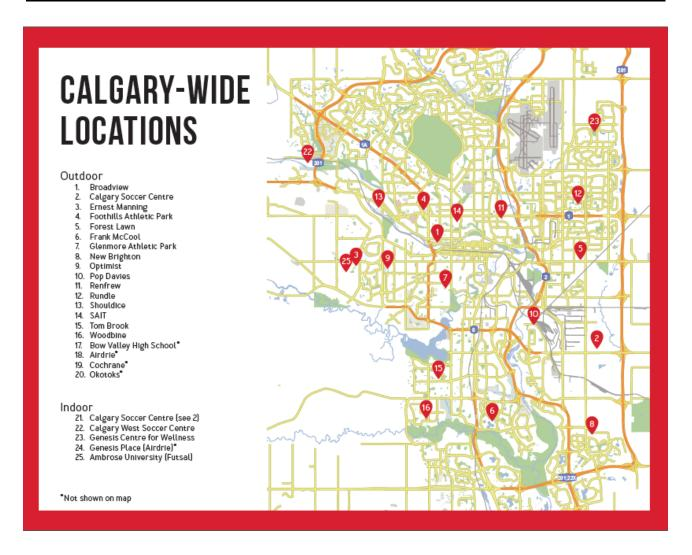
Director Director

Calgary Soccer Facilities

In the delivery of the programs CUSA utilizes facilities within the City of Calgary and surrounding areas. These venues are owned and operated by a variety of different organizations.

Outdoor Venues (2,199 games):	# Complexes	# Fields
City of Calgary	12	34
Other Municipality	3	5
Educational Institute	4	4
Other	<u>1</u>	<u>1</u>
Total:	20	44

Indoor Venues (3,388 games):	# Complexes	# Fields
City of Calgary	1	8
Other Municipality	1	2
Educational Institute	1	1
Other	<u>2</u>	<u>6</u>
Total:	5	17



New Brighton Athletic Park

It features four turf fields, a baseball diamond, change rooms and playgrounds. Construction of New Brighton Athletic Park began in 2014 with funding from Alberta's Municipal Sustainability Initiative.

"This is the first outdoor athletic facility that we have built in the city of Calgary in 28 years, if you can believe it," Mayor Naheed Nenshi said.



The facility opened for use June 25th and after only a couple games closed until mid August. CUSA did play 40 games at the complex between August 17 and end of September. It has remained closed for the beginning of 2017 as various construction issues are addressed. The venue is scheduled to reopen July 1st, 2017.



New Brighton Athletic Park



Standings

Outdoor 2016

AMSL - Men's	MP	W	D	L	GF	GA	GD	Pts
Edmonton Scottish	14	11	3	0	48	15	33	36
Calgary Callies	14	7	4	3	27	15	12	25
Edmonton Green & Gold	14	6	4	4	28	16	12	22
Edmonton Drillers	14	7	1	6	23	21	2	22
Edmonton Victoria	14	6	1	7	13	22	-9	19
Calgary Villains Elite FC	14	4	5	5	23	22	1	17
Calgary Dinosaurs	14	2	2	9	18	41	-23	8
Lethbridge FC	14	2	0	11	14	42	-28	6

Premier	MP	W	D	L	GF	GA	GD	Pts	FP
Foothills Darts Premier	18	14	2	2	45	11	34	44	187
Calgary Sportif FC	18	11	4	3	44	22	22	37	154
Callies Bhoys	18	10	3	5	42	29	13	33	165
Calgary Villains Elite Reserves FC	18	8	3	7	34	36	-2	27	178
CJSC A	18	6	7	5	37	34	3	25	137
PASS FC	18	6	3	9	34	38	-4	21	158
FC Albania	18	5	5	8	34	37	-3	20	126
Chinooks Bafana Bafana	18	6	1	11	30	40	-10	19	174
Brothers United	18	5	3	10	34	50	-16	18	123
Calgary Ethiostar	18	2	3	13	28	65	-37	9	105

Division 1	MP	W	D	L	GF	GA	GD	Pts	FP
Foothills Darts Spurs	18	16	2	0	79	14	65	50	195
Storm FC	18	11	3	4	42	22	20	36	167
Calgary West Lads United	18	10	3	5	37	25	12	33	156
Tavua Fiji	18	10	2	6	50	36	14	32	97
Villains Alumni 1	18	8	4	6	34	39	-5	28	126
CJSC Phoenix	18	7	4	7	38	31	7	25	146
Callies Samba	18	5	4	9	31	41	-10	19	153
Abyssinia	18	3	5	10	24	52	-28	14	88
CCSC Croatia	18	3	2	13	21	60	-39	11	131
Eritrean Salina	18	1	3	14	20	56	-36	6	84

Division 2	MP	W	D	L	GF	GA	GD	Pts	FP
Calgary Boom FC	18	16	1	1	70	15	55	49	148
CJSC Azzurri	17	12	0	5	47	26	21	36	161
Foothills Darts United	18	9	2	7	32	23	9	29	199
Hoods FC 1	18	8	4	6	46	35	11	28	146
Avalanche FC 1	18	6	7	5	31	29	2	25	184
South Boys FC 1	18	7	2	9	41	53	-12	23	161
Airdrie United 1	17	7	1	9	32	37	-5	22	128
White Eagles	18	6	3	9	45	64	-19	21	101
SWU FC	18	6	1	11	25	48	-23	19	143
Alberta Silverbacks FC	18	0	3	15	23	62	-39	3	147
Division 3A	MP	W	D	L	GF	GA	GD	Pts	FP
PASS FC United	18	16	2	0	45	14	31	50	193
Punjab Eagles	18	10	4	4	45	26	19	34	150
Calgary West Lads 2	18	8	6	4	34	23	11	30	120
Desert Warriors	18	8	5	5	41	33	8	29	123
Hoods FC CCCP	18	9	0	9	41	40	1	27	115
Rangers Athletics	18	7	3	8	31	36	-5	24	129
Calgary Celtic FC	18	6	1	11	33	39	-6	19	57
St. Georges	18	4	4	10	25	37	-12	16	148
Chinooks Chipolopolo	18	4	3	11	24	39	-15	15	156
Eagles	18	3	2	13	17	49	-32	11	159
Division 3B	MP	W	D	L	GF	GA	GD	Pts	FP
VSC Viper	17	15	1	1	40	10	30	46	102
NE United FC Elite	17	13	2	2	51	22	29	41	149
Timberhawks	18	8	5	5	45	26	19	29	160
Rangers FC	18	8	3	7	38	27	11	27	186
Maccabi	18	8	2	8	41	38	3	26	186
Chinooks Raiders	18	6	4	8	27	36	-9	22	146
Cascade Bulldogs	18	6	3	9	46	49	-3	21	140
Royals FC					2-	22	0	10	152
NOYals FC	18	5	4	9	25	33	-8	19	153
Afrosharks	18 18	5 3	2	9 13	25	66	-8 -45	19	127

Division 4A	MP	W	D	L	GF	GA	GD	Pts	FP
Cochrane Rangers	18	13	2	3	79	26	53	41	139
Rogues	18	13	0	5	60	22	38	39	165
Calgary West Lads 3	18	10	5	3	48	21	27	35	156
MAC United	18	9	2	7	43	30	13	29	152
VSC Alliance	18	8	2	8	47	44	3	26	204
Ismaili Soccer Club	18	7	3	8	33	53	-20	24	110
CCSC Torcida	18	7	2	9	36	41	-5	23	144
CPA Blues	18	5	2	11	27	60	-33	17	125
Southside Rangers	18	4	2	12	26	48	-22	14	144
Red And Gold FC	18	3	2	13	26	80	-54	11	158
Division 4B	MP	W	D	L	GF	GA	GD	Pts	FP
WHU Aliens	18	12	5	1	52	18	34	41	150
Chinooks Broheims	18	10	3	5	45	31	14	33	168
Centurions FC	18	10	3	5	36	26	10	33	159
Stella Clavisque	18	7	5	6	44	35	9	26	139
SVK City	18	7	4	7	39	38	1	25	117
CFC Raiders	18	7	4	7	36	39	-3	25	122
SWU Cruzeiro	18	7	2	9	32	37	-5	23	98
Villains Alumni 2	18	6	3	9	27	40	-13	21	191
Crusaders FC	18	3	6	9	20	37	-17	15	198
Pilsner FC	18	1	5	12	32	62	-30	8	200
Division 4C	MP	W	D	L	GF	GA	GD	Pts	FP
PASS FC 2	16	13	1	2	64	17	47	40	132
SWC Royals	16	12	2	2	62	23	39	38	106
Boca Atletico	16	8	5	3	42	25	17	29	126
CJSC Chieftains	16	8	1	7	31	35	-4	25	147
EMFC Blue Devils	16	6	4	6	44	31	13	22	146
Foothills Darts Kickers	16	5	2	9	34	43	-9	17	122
Barrabrava FC	16	5	2	9	35	48	-13	17	146
Sampdoria	16	3	5	8	23	44	-21	14	114
Freemen FC	16	0	2	14	24	93	-69	2	149
Joga Bonito FC	DNF								

Division 5A	MP	W	D	L	GF	GA	GD	Pts	FP
Evolution FC	18	15	1	2	87	25	62	46	168
Cedars Rush FC	18	14	3	1	75	18	57	45	96
Callies Neighbourhoods	18	11	3	4	41	31	10	36	155
Lycans FC	18	9	2	7	31	25	6	29	79
Eldorado Kickers B	18	7	2	9	38	45	-7	23	122
GDC FC	18	6	3	9	32	44	-12	21	161
SD Serbia Academy	18	5	3	10	37	60	-23	18	126
Fooz FC	18	3	7	8	30	36	-6	16	161
Goal United FC	18	4	2	12	33	62	-29	14	142
VSC United FC	18	1	4	13	24	82	-58	7	169
Division 5B	MP	W	D	L	GF	GA	GD	Pts	FP
MDS	18	14	0	4	58	26	32	42	126
Callies United	18	12	3	3	62	26	36	39	145
XiFC	18	12	3	3	46	25	21	39	164
FC Wizards	18	10	4	4	41	38	3	34	146
Alberta United FC 2.0	18	10	3	5	52	35	17	33	121
NE United FC Selects	18	7	2	9	44	34	10	23	153
Ginos Drillers	18	6	4	8	41	46	-5	22	161
MSB United	18	5	2	11	30	42	-12	17	199
Academica FC	18	1	2	15	20	64	-44	5	154
Inter Galactic	18	1	1	16	16	74	-58	4	135
Division 5C	MP	W	D	L	GF	GA	GD	Pts	FP
Miyagis FC	18	14	0	4	52	23	29	42	140
Calgary Boom Revolution	18	13	2	3	64	31	33	41	165
FK Beli Orlovi Srbija	18	13	1	4	66	26	40	40	150
PASS Kamikaze	18	12	1	5	57	29	28	37	151
CFC Dynamos	18	11	0	7	53	37	16	33	148
South Boys FC 2	18	6	4	8	35	37	-2	22	172
Punjab United	18	7	1	10	35	45	-10	22	143
Calgary Shamrocks	18	3	2	13	34	72	-38	11	159
Avalanche FC 2	18	2	4	12	30	63	-33	10	129
Callies Blizzards	18	1	1	16	20	83	-63	4	165

Division 6A MP W D L GF GA GD Pts FP South City FC 18 16 0 2 96 25 71 48 200 Sporting Calgary 18 13 2 3 105 28 77 41 134 Futball Brigade 18 12 2 4 59 27 32 38 156 Airdrie United 2 18 8 2 8 47 54 -7 26 203 Amigos FC 18 5 2 11 52 105 -53 17 165 Chestermere United Excelsior 18 3 2 13 28 79 -51 11 106 Adrenaline Rush 18 18 16 14 17 7 18 59 49 157 Division 6B MP W D L GF GA GD<										
Sporting Calgary 18 13 2 3 105 28 77 41 134 Futball Brigade 18 12 2 4 59 27 32 38 156 Airdrie United 2 18 8 2 8 47 54 -7 26 203 Amigos FC 18 5 2 11 52 105 -53 17 165 Chestermere United Excelsior 18 3 2 13 28 79 -51 11 106 Adrenaline Rush 18 0 2 16 24 93 -69 2 187 Division 6B MP W D L GF GA GD Pts FP United Nova FC 18 16 1 1 77 18 59 49 157 Question Scottling 18 14 2 5 62 38 24	Division 6A	MP	W	D	L	GF	GA	GD	Pts	FP
Futball Brigade 18 12 2 4 59 27 32 38 150 Airdrie United 2 18 8 2 8 47 54 -7 26 203 Amigos FC 18 5 2 11 52 105 -53 17 165 Chestermere United Excelsior 18 3 2 13 28 79 -51 11 106 Adrenaline Rush 18 0 2 16 24 93 -69 2 187 Division 6B MP W D L GF GA GD Pts FP United Nova FC 18 16 1 1 77 18 59 49 157 Okotoks United 18 13 12 3 3 25 62 38 24 35 151 CAFC Gunners 18 1 2 5 8 48 <th>South City FC</th> <th>18</th> <th>16</th> <th>0</th> <th>2</th> <th>96</th> <th>25</th> <th>71</th> <th>48</th> <th>200</th>	South City FC	18	16	0	2	96	25	71	48	200
Airdrie United 2 18 8 2 8 47 54 -7 26 203 Amigos FC 18 5 2 11 52 105 -53 17 165 Chestermere United Excelsior 18 3 2 13 28 79 -51 11 106 Adrenaline Rush 18 0 2 16 24 93 -69 2 187 Division 6B MP W D L GF GA GD Pts FP United Nova FC 18 16 1 1 77 18 59 49 157 Okotoks United 18 13 2 3 53 25 28 41 163 Danfe Sports Club 18 11 2 5 62 38 24 35 151 CAFC Gunners 18 4 5 9 33 43 -10 17	Sporting Calgary	18	13	2	3	105	28	77	41	134
Amigos FC 18 5 2 11 52 105 -53 17 165 Chestermere United Excelsior 18 3 2 13 28 79 -51 11 106 Adrenaline Rush 18 0 2 16 24 93 -69 2 187 Division 6B MP W D L GF GA GD Pts FP United Nova FC 18 16 1 1 77 18 59 49 157 Okotoks United 18 13 2 3 53 25 28 41 163 Danfe Sports Club 18 11 2 5 62 38 24 35 151 CAFC Gunners 18 4 5 9 33 43 -10 17 143 Latin Furia 18 3 3 12 27 55 -28 12 <th>Futball Brigade</th> <th>18</th> <th>12</th> <th>2</th> <th>4</th> <th>59</th> <th>27</th> <th>32</th> <th>38</th> <th>156</th>	Futball Brigade	18	12	2	4	59	27	32	38	156
Chestermere United Excelsior 18 3 2 13 28 79 -51 11 106 Adrenaline Rush 18 0 2 16 24 93 -69 2 187 Division 6B MP W D L GF GA GD Pts FP United Nova FC 18 16 1 1 77 18 59 49 157 Okotoks United 18 13 2 3 53 25 28 41 163 Danfe Sports Club 18 11 2 5 62 38 24 35 151 CAFC Gunners 18 4 5 5 8 48 39 9 20 156 Calgary Boom FC Raiders 18 4 5 9 33 43 -10 17 143 Latin Furia 18 1 2 15 10 92 <	Airdrie United 2	18	8	2	8	47	54	-7	26	203
Adrenaline Rush 18 0 2 16 24 93 -69 2 187 Division 6B MP W D L GF GA GD Pts FP United Nova FC 18 16 1 1 77 18 59 49 157 Okotoks United 18 13 2 3 53 25 28 41 163 Danfe Sports Club 18 11 2 5 62 38 24 35 151 CAFC Gunners 18 4 5 9 33 43 -10 17 143 Latin Furia 18 4 5 9 33 43 -10 17 143 Latin Furia 18 1 2 15 10 92 -82 5 158 Division 6C MP W D L GF GA GD Pts FP </th <th>Amigos FC</th> <th>18</th> <th>5</th> <th>2</th> <th>11</th> <th>52</th> <th>105</th> <th>-53</th> <th>17</th> <th>165</th>	Amigos FC	18	5	2	11	52	105	-53	17	165
Division 6B MP W D L GF GA GD Pts FP United Nova FC 18 16 1 1 77 18 59 49 157 Okotoks United 18 13 2 3 53 25 28 41 163 Danfe Sports Club 18 11 2 5 62 38 24 35 151 CAFC Gunners 18 5 5 8 48 39 9 20 156 Calgary Boom FC Raiders 18 4 5 9 33 43 -10 17 143 Latin Furia 18 3 3 12 27 55 -28 12 144 The Fighting Peacocks 18 1 2 15 10 92 -82 5 158 Division 6C MP W D L GF GA GD Pts	Chestermere United Excelsior	18	3	2	13	28	79	-51	11	106
United Nova FC 18 16 1 1 77 18 59 49 157 Okotoks United 18 13 2 3 53 25 28 41 163 Danfe Sports Club 18 11 2 5 62 38 24 35 151 CAFC Gunners 18 5 5 8 48 39 9 20 156 Calgary Boom FC Raiders 18 4 5 9 33 43 -10 17 143 Latin Furia 18 3 3 12 27 55 -28 12 144 The Fighting Peacocks 18 1 2 15 10 92 -82 5 158 Division 6C MP W D L GF GA GD Pts FP Glenn Rovers YYC 18 17 1 0 97 15 82 52	Adrenaline Rush	18	0	2	16	24	93	-69	2	187
United Nova FC 18 16 1 1 77 18 59 49 157 Okotoks United 18 13 2 3 53 25 28 41 163 Danfe Sports Club 18 11 2 5 62 38 24 35 151 CAFC Gunners 18 5 5 8 48 39 9 20 156 Calgary Boom FC Raiders 18 4 5 9 33 43 -10 17 143 Latin Furia 18 3 3 12 27 55 -28 12 144 The Fighting Peacocks 18 1 2 15 10 92 -82 5 158 Division 6C MP W D L GF GA GD Pts FP Glenn Rovers YYC 18 17 1 0 97 15 82 52										
Okotoks United 18 13 2 3 53 25 28 41 163 Danfe Sports Club 18 11 2 5 62 38 24 35 151 CAFC Gunners 18 5 5 8 48 39 9 20 156 Calgary Boom FC Raiders 18 4 5 9 33 43 -10 17 143 Latin Furia 18 3 3 12 27 55 -28 12 144 The Fighting Peacocks 18 1 2 15 10 92 -82 5 158 Division 6C MP W D L GF GA GD Pts FP Glenn Rovers YYC 18 17 1 0 97 15 82 52 157 China 18 13 2 3 77 20 57 41	Division 6B	MP	W	D	L	GF	GA	GD	Pts	FP
Danfe Sports Club 18 11 2 5 62 38 24 35 151 CAFC Gunners 18 5 5 8 48 39 9 20 156 Calgary Boom FC Raiders 18 4 5 9 33 43 -10 17 143 Latin Furia 18 3 3 12 27 55 -28 12 144 The Fighting Peacocks 18 1 2 15 10 92 -82 5 158 Division 6C MP W D L GF GA GD Pts FP Glenn Rovers YYC 18 17 1 0 97 15 82 52 157 China 18 13 2 3 77 20 57 41 152 United Nova Armada 18 6 2 10 38 67 -29 20 <th>United Nova FC</th> <td>18</td> <td>16</td> <td>1</td> <td>1</td> <td>77</td> <td>18</td> <td>59</td> <td>49</td> <td>157</td>	United Nova FC	18	16	1	1	77	18	59	49	157
CAFC Gunners 18 5 5 8 48 39 9 20 156 Calgary Boom FC Raiders 18 4 5 9 33 43 -10 17 143 Latin Furia 18 3 3 12 27 55 -28 12 144 The Fighting Peacocks 18 1 2 15 10 92 -82 5 158 Division 6C MP W D L GF GA GD Pts FP Glenn Rovers YYC 18 17 1 0 97 15 82 52 157 China 18 13 2 3 77 20 57 41 152 United Nova Armada 18 12 0 6 62 32 30 36 162 Cochrane Soccer Club 18 6 2 10 38 67 -29 20 156 Calgary Fire Soccer Club 18 6 1 11 40 <th>Okotoks United</th> <th>18</th> <th>13</th> <th>2</th> <th>3</th> <th>53</th> <th>25</th> <th>28</th> <th>41</th> <th>163</th>	Okotoks United	18	13	2	3	53	25	28	41	163
Calgary Boom FC Raiders 18 4 5 9 33 43 -10 17 143 Latin Furia 18 3 3 12 27 55 -28 12 144 The Fighting Peacocks 18 1 2 15 10 92 -82 5 158 Division 6C MP W D L GF GA GD Pts FP Glenn Rovers YYC 18 17 1 0 97 15 82 52 157 China 18 13 2 3 77 20 57 41 152 United Nova Armada 18 12 0 6 62 32 30 36 162 Cochrane Soccer Club 18 6 2 10 38 67 -29 20 156 Calgary Fire Soccer Club 18 6 1 11 40 50 -10 19 153 Fiji United FC 18 5 1 12	Danfe Sports Club	18	11	2	5	62	38	24	35	151
Latin Furia 18 3 3 12 27 55 -28 12 144 The Fighting Peacocks 18 1 2 15 10 92 -82 5 158 Division 6C MP W D L GF GA GD Pts FP Glenn Rovers YYC 18 17 1 0 97 15 82 52 157 China 18 13 2 3 77 20 57 41 152 United Nova Armada 18 12 0 6 62 32 30 36 162 Cochrane Soccer Club 18 6 2 10 38 67 -29 20 156 Calgary Fire Soccer Club 18 6 1 11 40 50 -10 19 153 Fiji United FC 18 5 1 12 31 70 -39 16 148	CAFC Gunners	18	5	5	8	48	39	9	20	156
The Fighting Peacocks 18 1 2 15 10 92 -82 5 158 Division 6C MP W D L GF GA GD Pts FP Glenn Rovers YYC 18 17 1 0 97 15 82 52 157 China 18 13 2 3 77 20 57 41 152 United Nova Armada 18 12 0 6 62 32 30 36 162 Cochrane Soccer Club 18 6 2 10 38 67 -29 20 156 Calgary Fire Soccer Club 18 6 1 11 40 50 -10 19 153 Fiji United FC 18 5 1 12 31 70 -39 16 148	Calgary Boom FC Raiders	18	4	5	9	33	43	-10	17	143
Division 6C MP W D L GF GA GD Pts FP Glenn Rovers YYC 18 17 1 0 97 15 82 52 157 China 18 13 2 3 77 20 57 41 152 United Nova Armada 18 12 0 6 62 32 30 36 162 Cochrane Soccer Club 18 6 2 10 38 67 -29 20 156 Calgary Fire Soccer Club 18 6 1 11 40 50 -10 19 153 Fiji United FC 18 5 1 12 31 70 -39 16 148	Latin Furia	18	3	3	12	27	55	-28	12	144
Glenn Rovers YYC 18 17 1 0 97 15 82 52 157 China 18 13 2 3 77 20 57 41 152 United Nova Armada 18 12 0 6 62 32 30 36 162 Cochrane Soccer Club 18 6 2 10 38 67 -29 20 156 Calgary Fire Soccer Club 18 6 1 11 40 50 -10 19 153 Fiji United FC 18 5 1 12 31 70 -39 16 148	The Fighting Peacocks	18	1	2	15	10	92	-82	5	158
Glenn Rovers YYC 18 17 1 0 97 15 82 52 157 China 18 13 2 3 77 20 57 41 152 United Nova Armada 18 12 0 6 62 32 30 36 162 Cochrane Soccer Club 18 6 2 10 38 67 -29 20 156 Calgary Fire Soccer Club 18 6 1 11 40 50 -10 19 153 Fiji United FC 18 5 1 12 31 70 -39 16 148										
China 18 13 2 3 77 20 57 41 152 United Nova Armada 18 12 0 6 62 32 30 36 162 Cochrane Soccer Club 18 6 2 10 38 67 -29 20 156 Calgary Fire Soccer Club 18 6 1 11 40 50 -10 19 153 Fiji United FC 18 5 1 12 31 70 -39 16 148	Division 6C	MP	W	D	L	GF	GA	GD	Pts	FP
United Nova Armada 18 12 0 6 62 32 30 36 162 Cochrane Soccer Club 18 6 2 10 38 67 -29 20 156 Calgary Fire Soccer Club 18 6 1 11 40 50 -10 19 153 Fiji United FC 18 5 1 12 31 70 -39 16 148	Glenn Rovers YYC	18	17	1	0	97	15	82	52	157
Cochrane Soccer Club 18 6 2 10 38 67 -29 20 156 Calgary Fire Soccer Club 18 6 1 11 40 50 -10 19 153 Fiji United FC 18 5 1 12 31 70 -39 16 148	China	18	13	2	3	77	20	57	41	152
Calgary Fire Soccer Club 18 6 1 11 40 50 -10 19 153 Fiji United FC 18 5 1 12 31 70 -39 16 148	United Nova Armada	18	12	0	6	62	32	30	36	162
Fiji United FC 18 5 1 12 31 70 -39 16 148	Cochrane Soccer Club	18	6	2	10	38	67	-29	20	156
•	Calgary Fire Soccer Club	18	6	1	11	40	50	-10	19	153
PSA FC 18 0 1 17 25 116 -91 1 175	Fiji United FC	18	5	1	12	31	70	-39	16	148
	PSA FC	18	0	1	17	25	116	-91	1	175



Masters Elite	MP	W	D	L	GF	GA	GD	Pts	FP
Callies O35	15	12	2	1	49	17	32	38	139
Santiago Wanderers	15	7	3	5	27	21	6	24	145
1904 Caledonia	15	6	5	4	30	27	3	23	138
Lads Club O35A	15	7	2	6	34	32	2	23	141
Dinosaurs Alumni O35	15	3	3	9	24	42	-18	12	124
Chinooks Elephants	15	2	1	12	24	49	-25	7	141
	• • • • • • • • • • • • • • • • • • • •								
Masters Premier	MP	W	D	L	GF	GA	GD	Pts	FP
Lads Club O35B	18	11	4	3	58	24	34	37	173
Chinooks Blackstars	18	11	3	4	49	29	20	36	166
Scimitar Eagles	18	10	4	4	37	28	9	34	170
Eldorado Kickers C	18	10	1	7	49	40	9	31	146
Timberhawks Masters	18	7	4	7	40	42	-2	25	199
Rampant Lions	18	5	7	6	33	42	-9	22	157
Eagles O35	18	5	2	11	30	61	-31	17	117
Chile	18	4	3	11	38	50	-12	15	156
Calgary Storm O35	18	2	4	12	17	35	-18	10	169
Masters 1	MP	W	D	L	GF	GA	GD	Pts	FP
Lads Club O35C	18	14	2	2	70	25	45	44	163
Airdrie United O35A	18	13	2	3	51	26	25	41	143
White Eagles O35	18	12	3	3	72	35	37	39	148
Andinos O35	18	9	1	8	33	37	-4	28	106
Lions - Ship & Anchor	18	8	2	8	38	35	3	26	149
Blue Steele	18	7	3	8	46	36	10	24	150
Cyclones Masters	18	5	5	8	33	40	-7	20	199
Southside Rangers O35	18	5	3	10	31	44	-13	18	174
Los Blancos	18	4	1	13	18	72	-54	13	138
Sunstone O35	18	1	2	15	16	58	-42	5	193

MP	W	D	L	GF	GA	GD	Pts	FP
18	11	4	3	52	28	24	37	138
18	11	3	4	54	30	24	36	198
18	9	5	4	42	38	4	32	168
18	8	7	3	44	26	18	31	156
18	8	4	6	37	27	10	28	137
18	6	5	7	34	40	-6	23	187
18	5	4	9	23	38	-15	19	158
18	4	4	10	29	43	-14	16	166
18	4	2	12	27	58	-31	14	159
18	3	4	11	30	44	-14	13	162
MD	۱۸/	<u> </u>		GE	G۸	GD	Dtc	ED
MP	W	D	L 2	GF	GA	GD	Pts	FP 174
18	16	0	2	64	13	51	48	174
18 18	16 13	0	2 4	64 42	13 13		48 40	174 122
18	16	0	2	64	13	51 29	48	174
18 18 18	16 13 9	0 1 3	2 4 6	64 42 44	13 13 35	51 29 9	48 40 30	174 122 170
18 18 18 18	16 13 9 7	0 1 3 2	2 4 6 9	64 42 44 37	13 13 35 43	51 29 9 -6	48 40 30 23	174 122 170 139
18 18 18 18 17	16 13 9 7 5	0 1 3 2 3	2 4 6 9	64 42 44 37 31	13 13 35 43 55	51 29 9 -6 -24	48 40 30 23 18	174 122 170 139 155
18 18 18 18 17 17	16 13 9 7 5	0 1 3 2 3 5	2 4 6 9 9	64 42 44 37 31 25	13 13 35 43 55 44	51 29 9 -6 -24 -19	48 40 30 23 18 11	174 122 170 139 155 154
	18 18 18 18 18 18 18 18	18 11 18 11 18 9 18 8 18 8 18 6 18 5 18 4 18 4	18 11 4 18 11 3 18 9 5 18 8 7 18 8 4 18 6 5 18 5 4 18 4 4 18 4 2	18 11 4 3 18 11 3 4 18 9 5 4 18 8 7 3 18 8 4 6 18 6 5 7 18 5 4 9 18 4 4 10 18 4 2 12	18 11 4 3 52 18 11 3 4 54 18 9 5 4 42 18 8 7 3 44 18 8 4 6 37 18 6 5 7 34 18 5 4 9 23 18 4 4 10 29 18 4 2 12 27	18 11 4 3 52 28 18 11 3 4 54 30 18 9 5 4 42 38 18 8 7 3 44 26 18 8 4 6 37 27 18 6 5 7 34 40 18 5 4 9 23 38 18 4 4 10 29 43 18 4 2 12 27 58	18 11 4 3 52 28 24 18 11 3 4 54 30 24 18 9 5 4 42 38 4 18 8 7 3 44 26 18 18 8 4 6 37 27 10 18 6 5 7 34 40 -6 18 5 4 9 23 38 -15 18 4 4 10 29 43 -14 18 4 2 12 27 58 -31	18 11 4 3 52 28 24 37 18 11 3 4 54 30 24 36 18 9 5 4 42 38 4 32 18 8 7 3 44 26 18 31 18 8 4 6 37 27 10 28 18 6 5 7 34 40 -6 23 18 5 4 9 23 38 -15 19 18 4 4 10 29 43 -14 16 18 4 2 12 27 58 -31 14

Masters 4	MP	W	D	L	GF	GA	GD	Pts	FP
Ginos Drillers O35	18	14	0	4	50	23	27	42	175
Villains Alumni O35	18	11	4	3	40	19	21	37	161
CKSC	18	9	2	7	41	37	4	29	125
Airdrie United O35B	18	8	4	6	36	40	-4	28	156
V Bros United FC	18	8	2	8	33	35	-2	26	83
Eldorado Kickers D	18	7	0	11	35	38	-3	21	166
FC Albania O35	18	0	0	18	0	43	-43	0	128

Over 45A	MP	W	D	L	GF	GA	GD	Pts	FP
Southside Rangers O45A	17	12	2	3	53	25	28	38	154
Lads Club O45A	18	11	3	4	51	26	25	36	111
Chinooks 1974	17	8	4	5	33	36	-3	28	156
Scimitar Blizzards	18	7	2	9	36	31	5	23	197

Over 45B	MP	W	D	L	GF	GA	GD	Pts	FP
SD Serbia O45	18	12	5	1	49	23	26	41	141
Cyclones O45	18	11	4	3	53	27	26	37	204
White Eagles O45-1	18	10	3	5	42	25	17	33	160
Intrepid Hoods	18	10	3	5	32	24	8	33	162
Lads Club Dacia O45B	18	8	2	8	29	31	-2	26	160
Cochrane Rangers O45B	17	8	0	9	40	37	3	24	124
Villains Alumni O45	18	5	5	8	30	43	-13	20	173
Rangers FC O45	17	6	1	10	32	45	-13	19	127
Southside Rangers O45B	18	4	4	10	27	50	-23	16	151
Chile O45	17	4	1	12	23	40	-17	13	92
Red Devils O45-1	18	3	1	14	18	54	-36	10	166
Crusaders O45	17	0	4	13	20	54	-34	4	153

Over 45C	MP	W	D	L	GF	GA	GD	Pts	FP
FC Stars	18	15	3	0	73	20	53	48	158
Storm FC O45	18	11	1	6	53	45	8	34	154
Hoods FC Suns	18	8	2	8	40	39	1	26	194
White Eagles O45-2	18	7	4	7	43	40	3	25	137
CCSC Croatia O45	18	8	1	9	50	50	0	25	155
Rangers Royals O45	18	7	3	8	40	42	-2	24	182
Eagles O45	18	7	2	9	38	47	-9	23	127
FC Stallions Old Boys	18	5	6	7	30	37	-7	21	159
Airdrie United O45	18	5	3	10	37	60	-23	18	186
Calgary United Old Bhoys	18	3	3	12	36	60	-24	12	201

Over 45D	MP	W	D	L	GF	GA	GD	Pts	FP
Memorial United	18	12	3	3	50	18	32	39	175
Rangers Athletics O45	18	11	2	5	58	36	22	35	184
CJSC Blues O45	18	11	1	6	56	35	21	34	189
Beddington United	18	10	2	6	65	42	23	32	163
Rovers O45	18	5	4	9	32	48	-16	19	207
SWU Relics O45	18	5	3	10	30	44	-14	18	203
Red Devils O45-2	18	5	2	11	34	58	-24	17	159
Fish Creek	18	4	1	13	32	76	-44	13	197

Over 55	MP	W	D	L	GF	GA	GD	Pts	FP
Selects	18	11	6	1	39	22	17	39	144
Cochrane Rangers O55	18	11	1	6	41	31	10	34	144
Lads Club O55	18	9	4	5	48	33	15	31	150
Southside Rangers O55	18	4	5	9	28	39	-11	17	194
Explorers	18	4	4	10	36	46	-10	16	171
Villains Alumni O55	18	3	4	11	28	49	-21	13	207

Women's Classics	MP	W	D	L	GF	GA	GD	Pts	FP
Phoenix Rebels	17	17	0	0	104	10	94	51	196
Revolution FC	17	12	0	5	51	29	22	36	150
Jaguars	18	10	4	4	45	32	13	34	174
Alliance	18	10	1	7	57	42	15	31	175
Renegades	18	7	5	6	48	32	16	26	157
Forza	17	5	5	7	33	36	-3	20	174
Crue	18	4	3	11	22	64	-42	15	174
Galaxy FC	18	3	2	13	21	64	-43	11	165
SWU Mirage	17	1	0	16	15	87	-72	3	192

Major	MP	W	D	L	GF	GA	GD	Pts	FP
Calgary Villains Elite FC	15	12	2	1	82	37	45	38	130
Foothills Darts Spurs	15	7	3	5	53	45	8	24	148
Dinosaurs Major	15	7	2	6	68	50	18	23	89
CJSC A	15	6	3	6	63	64	-1	21	104
Calgary Sportif FC	15	4	1	10	49	62	-13	13	96
Callies Majors	15	3	1	11	38	95	-57	10	119
Premier	MP	W	D	L	GF	GA	GD	Pts	FP

Premier	MP	W	D	L	GF	GA	GD	Pts	FP
Sparta FC	18	11	2	5	74	47	27	35	111
Evolution FC	18	9	4	5	69	53	16	31	150
FC Albania	18	9	2	7	61	51	10	29	132
Foothills Darts Premier U20	18	8	2	8	71	64	7	26	155
Storm FC	18	7	4	7	49	60	-11	25	143
Calgary Villains Elite Reserves	18	6	3	9	52	77	-25	21	151
Dinosaurs Premier	18	3	3	12	44	68	-24	12	148

Division 1	MP	W	D	L	GF	GA	GD	Pts	FP
Calgary West Lads United	18	12	2	4	74	38	36	38	166
NE United FC Elite	18	10	4	4	55	43	12	34	148
Calgary Boom FC	18	10	2	6	83	59	24	32	133
PASS FC	18	10	2	6	78	56	22	32	144
Foothills Darts United	18	10	1	7	58	50	8	31	191
Chinooks Bafana Bafana	18	7	4	7	49	62	-13	25	159
Hoods FC 1	18	7	3	8	70	66	4	24	144
Villains Alumni 1	18	6	2	10	55	58	-3	20	131
CJSC Phoenix	18	6	0	12	50	81	-31	18	133
South Boys FC 1	18	1	2	15	32	91	-59	5	160

Division 2	MP	W	D	L	GF	GA	GD	Pts	FP
CJSC Azzurri	18	18	0	0	92	24	68	54	166
PASS FC Storm	18	12	2	4	67	48	19	38	158
Timberhawks	18	9	1	8	59	60	-1	28	153
FK BiH	18	8	3	7	62	59	3	27	85
Avalanche FC 1	18	8	3	7	51	58	-7	27	159
White Eagles	18	7	1	10	51	67	-16	22	155
Airdrie United 1	18	6	1	11	43	70	-27	19	174
Calgary West Lads 2	18	6	0	12	44	57	-13	18	155
CCSC Croatia	18	5	1	12	54	68	-14	16	141
Rangers FC	18	4	2	12	60	72	-12	14	154
Division 3A	MP	W	D	L	GF	GA	GD	Pts	FP
PASS FC United	18	15	2	1	88	26	62	47	166
Callies Bhoys	18	13	2	3	72	31	41	41	151
WHU Aliens	18	10	2	6	54	38	16	32	134
Hoods CCCP FC	18	9	3	6	61	55	6	30	175
FK Beli Orlovi Srbija	18	7	5	6	43	50	-7	26	137
Calgary Boom FC 2	18	8	0	10	66	70	-4	24	156
Calgary West Lads 3	18	6	2	10	48	66	-18	20	132
Chinooks Broheims	18	6	2	10	43	64	-21	20	145
MAC United	18	5	1	12	46	69	-23	16	131
SWU Cruzeiro	18	1	1	16	37	89	-52	4	158
Division 3B	MP	W	D	L	GF	GA	GD	Pts	FP
CCSC Torcida	18	13	2	3	73	31	42	41	132
SVK City	18	12	1	5	71	53	18	37	126
Cedars Rush FC	18	11	3	4	62	52	10	36	103
Cascade Bulldogs	18	9	5	4	74	56	18	32	144
FPF	18	8	2	8	69	59	10	26	121
Crusaders FC	18	6	4	8	45	50	-5	22	179
Chinooks Chipolopolo	18	6	2	10	47	49	-2	20	144
SWU Relics FC	18	6	2	10	45	51	-6	20	113
VSC Viper	18	4	1	13	34	88	-54	13	148
St. Georges	18	4	0	14	40	71	-31	12	150

Division 4A	MP	W	D	L	GF	GA	GD	Pts	FP
NE United FC Selects	20	14	2	4	76	50	26	44	143
EMFC Blue Devils	20	14	0	6	82	45	37	42	195
Eagles	20	12	3	5	56	44	12	39	121
Calgary Boom Revolution	20	11	0	9	71	54	17	33	192
Royals FC	20	10	3	7	80	66	14	33	184
Lycans FC	20	9	2	9	62	64	-2	29	64
SWU South City FC	20	9	1	10	72	65	7	28	158
Maccabi	20	8	3	9	55	63	-8	27	171
South Boys FC 2	20	4	2	14	49	81	-32	14	144
CFC Dynamos	20	1	0	19	32	103	-71	3	153
Division 4B	MP	W	D	L	GF	GA	GD	Pts	FP
United Nova FC	20	17	2	1	124	40	84	53	156
Rogues	20	14	3	3	106	49	57	45	170
FC Wizards	20	12	0	8	96	72	24	36	148
MDS	20	11	3	6	89	75	14	36	121
Sampdoria	20	11	3	6	67	56	11	36	90
Chinooks Raiders	20	7	4	9	58	71	-13	25	162
Callies Neighbourhoods FC	20	6	2	12	53	86	-33	20	138
Centurions FC	20	6	1	13	42	72	-30	19	172
Punjab United	20	3	2	15	60	95	-35	11	143
Barrabrava FC	20	3	0	17	36	115	-79	9	175
Division 4C	MP	W	D	L	GF	GA	GD	Pts	FP
CFC Raiders	18	13	1	4	87	35	52	40	149
Stella Clavisque	18	13	1	4	84	48	36	40	133
Calgary Celtic	18	11	3	4	75	42	33	36	142
Villains Alumni 2	18	11	0	7	73	53	20	33	183
Neighbourhoods	18	8	6	4	87	45	42	30	138
PASS FC Kamikaze	18	9	3	6	87	55	32	30	118
AFPC FC	18	4	1	13	53	84	-31	13	123
Calgary West Lads Freemen	18	3	0	15	59	126	-67	9	163
Callies Rovers	18	1	1	16	27	144	-117	4	164
Aramaic FC	DNF								

Division 5A	MP	W	D	L	GF	GA	GD	Pts	FP
Alberta United FC 2.0	20	15	2	3	91	44	47	47	99
VSC Alliance	20	10	4	6	82	71	11	34	187
Avalanche FC 2	20	11	1	8	79	79	0	34	169
XiFC	20	10	3	7	70	52	18	33	163
NE Warriors	20	9	6	5	76	61	15	33	141
EMFC United	20	9	6	5	67	57	10	33	166
Eldorado Kickers B	20	9	2	9	58	55	3	29	175
Royals Storm FC	20	4	2	14	60	70	-10	14	170
Adrenaline Rush	20	0	0	20	16	110	-94	0	182
Division 5B	MP	W	D	L	GF	GA	GD	Pts	FP
Pilsner FC	20	15	0	5	83	54	29	45	154
PASS FC Arsenal	20	13	1	6	74	60	14	40	187
United Nova Armada	20	12	2	6	81	52	29	38	178
MSB United	20	10	1	9	64	78	-14	31	180
China	20	6	6	8	64	61	3	24	141
Villains Blizzards United	20	6	5	9	54	66	-12	23	128
South Side Rangers	20	7	2	11	52	71	-19	23	173
Latin Furia	20	6	2	12	59	65	-6	20	131
Fooz FC	20	4	3	13	46	70	-24	15	153
Division 5C	MP	W	D	L	GF	GA	GD	Pts	FP
Calgary Inter FC	20	14	3	3	99	44	55	45	164
Ismaili Soccer Club	20	14	2	4	94	40	54	44	180
Red And Gold FC	20	13	2	5	78	51	27	41	146
United Nova Vega	20	12	1	7	90	47	43	37	157
Airdrie United 2	20	9	2	9	53	61	-8	29	163
PSA FC	20	6	2	12	39	87	-48	20	179
VSC United	20	3	4	13	32	77	-45	13	187
Crotone F.C.	20	0	2	18	30	108	-78	2	129
The Soccer Team	DNF								

Master's Elite	MP	W	D	L	GF	GA	GD	Pts	FP
Transilvania O35	16	15	0	1	120	30	90	45	148
1904 Caledonian	16	9	0	7	57	60	-3	27	145
Chinooks Elephants	16	7	1	8	37	60	-23	22	141
Santiago Wanderers	16	6	1	9	40	67	-27	19	143
Lads Club 035A	16	2	0	14	31	68	-37	6	148
Master's Premier	MP	W	D	L	GF	GA	GD	Pts	FP
Chinooks Blackstars	16	13	0	3	79	39	40	39	156
Lads Club 035B	16	11	1	4	57	35	22	34	140
Scimitar Eagles	16	10	2	4	57	34	23	32	118
Blue Steele	16	10	2	4	74	52	22	32	153
Eldorado Kickers C	16	8	1	7	68	55	13	25	98
Chile	16	6	2	8	43	55	-12	20	108
Airdrie United O35 A	16	4	2	10	40	56	-16	14	87
Southside Rangers O-35	16	4	1	11	37	73	-36	13	128
Eagles O35	16	0	1	15	31	87	-56	1	123
Master's 1A	MP	W	D	L	GF	GA	GD	Pts	FP
Dacia O35	20	18	1	1	120	45	75	55	164
Southside Rangers O45A	20	11	3	6	93	78	15	36	177
Lions - Ship & Anchor	20	9	4	7	51	47	4	31	168
Andinos 035	20	7	8	5	61	54	7	29	136
Scimitar Blizzards	20	8	3	9	60	54	6	27	198
Neighbourhoods O35A	20	7	4	9	49	63	-14	25	150
Rangers FC O35	20	5	1	14	54	83	-29	16	193
Master's 1B	MP	W	D	L	GF	GA	GD	Pts	FP
Calgary Storm 035	20	14	3	3	83	43	40	45	205
Calgary Boom Legends	20	10	3	7	75	64	11	33	176
Rogues Masters	20	10	2	8	72	60	12	32	150
	20								
Lads Club O35C	20	9	3	8	66	45	21	30	177
Lads Club O35C Napoli Vecchia Scuola					66 56	45 59			
	20	9	3	8			21	30	177

Standings Indoor 2016-2017

Storm FC O45

Ismaili O45

Hoods United O45

EMFC United O45

Rangers Athletics O45

MP	W	D	L	GF	GA	GD	Pts	FP
20	16	1	3	72	40	32	49	155
20	10	2	8	61	39	22	32	174
20	9	4	7	65	53	12	31	190
20	8	5	7	50	52	-2	29	168
20	8	4	8	72	76	-4	28	204
20	7	5	8	37	49	-12	26	157
20	6	3	11	52	67	-15	21	127
20	3	2	15	50	83	-33	11	204
MP	W	D	L	GF	GA	GD	Pts	FP
20	19	1	0	177	31	146	58	183
20	15	0	5	93	49	44	45	147
20	13	1	6	91	37	54	40	162
20	12	2	6	83	54	29	38	124
20	4	4	12	49	118	-69	16	159
20	4	1	15	52	133	-81	13	170
20	3	3	14	43	89	-46	12	94
20	4	0	16	39	116	-77	12	184
MP	W	D	L	GF	GA	GD	Pts	FP
MP 20	W	D	L	GF 126	GA 45	GD	Pts 52	FP 183
	20 20 20 20 20 20 20 20 20 20 20 20 20 2	20 16 20 9 20 8 20 8 20 7 20 6 20 3 MP W 20 19 20 15 20 13 20 12 20 4 20 4 20 3	20 16 1 20 9 4 20 8 5 20 8 4 20 7 5 20 6 3 20 3 2 MP W D 20 19 1 20 15 0 20 13 1 20 12 2 20 4 4 20 4 1 20 3 3	20 16 1 3 20 9 4 7 20 8 5 7 20 8 4 8 20 7 5 8 20 6 3 11 20 3 2 15 MP W D L 20 19 1 0 20 15 0 5 20 13 1 6 20 12 2 6 20 4 1 15 20 3 3 14	20 16 1 3 72 20 10 2 8 61 20 9 4 7 65 20 8 5 7 50 20 8 4 8 72 20 7 5 8 37 20 6 3 11 52 20 3 2 15 50 MP W D L GF 20 19 1 0 177 20 15 0 5 93 20 13 1 6 91 20 12 2 6 83 20 4 1 15 52 20 3 3 14 43	20 16 1 3 72 40 20 10 2 8 61 39 20 9 4 7 65 53 20 8 5 7 50 52 20 8 4 8 72 76 20 7 5 8 37 49 20 6 3 11 52 67 20 3 2 15 50 83 MP W D L GF GA 20 19 1 0 177 31 20 15 0 5 93 49 20 13 1 6 91 37 20 12 2 6 83 54 20 4 4 12 49 118 20 4 1 15 52 133 20 3 3 14 43 89	20 16 1 3 72 40 32 20 10 2 8 61 39 22 20 9 4 7 65 53 12 20 8 5 7 50 52 -2 20 8 4 8 72 76 -4 20 7 5 8 37 49 -12 20 6 3 11 52 67 -15 20 3 2 15 50 83 -33 MP W D L GF GA GD 20 19 1 0 177 31 146 20 15 0 5 93 49 44 20 13 1 6 91 37 54 20 12 2 6 83 54 29 20 4 4 12 49 118 -69 <td< th=""><th>20 16 1 3 72 40 32 49 20 10 2 8 61 39 22 32 20 9 4 7 65 53 12 31 20 8 5 7 50 52 -2 29 20 8 4 8 72 76 -4 28 20 7 5 8 37 49 -12 26 20 6 3 11 52 67 -15 21 20 3 2 15 50 83 -33 11 MP W D L GF GA GD Pts 20 19 1 0 177 31 146 58 20 15 0 5 93 49 44 45 20 13 1 6 91 37 54 40 20 12 2 6</th></td<>	20 16 1 3 72 40 32 49 20 10 2 8 61 39 22 32 20 9 4 7 65 53 12 31 20 8 5 7 50 52 -2 29 20 8 4 8 72 76 -4 28 20 7 5 8 37 49 -12 26 20 6 3 11 52 67 -15 21 20 3 2 15 50 83 -33 11 MP W D L GF GA GD Pts 20 19 1 0 177 31 146 58 20 15 0 5 93 49 44 45 20 13 1 6 91 37 54 40 20 12 2 6

-39

-37

-43

Standings Indoor 2016-2017

Over 45-3	MP	W	D	L	GF	GA	GD	Pts	FP
Explorers	20	18	1	1	182	50	132	55	173
White Eagles O45-2	20	16	2	2	154	46	108	50	179
CJSC Blues 045	20	12	1	7	98	87	11	37	203
Airdrie United O45	20	10	2	8	69	76	-7	32	189
Red Devils O45B	20	6	2	12	55	79	-24	20	186
Rovers	20	6	0	14	48	114	-66	18	198
SWU Relics O45	20	4	3	13	43	95	-52	15	188
Fish Creek	20	2	1	17	38	140	-102	7	205

Women's Classics	MP	W	D	L	GF	GA	GD	Pts	FP
Phoenix Rebels	18	17	0	1	108	22	86	51	198
Alliance	18	12	3	3	63	33	30	39	173
Revolution FC	18	12	2	4	70	42	28	38	168
Jaguars	20	8	2	10	36	52	-16	26	199
Renegades	20	6	1	13	35	52	-17	19	187
Crue	20	6	0	14	42	75	-33	18	195
Forza	20	5	3	12	36	79	-43	18	198
NRG	18	3	3	12	37	72	-35	12	173

Men's Futsal	MP	W	D	L	GF	GA	GD	Pts	FP
Footy FC	10	9	0	1	82	19	63	27	109
Kirins	10	7	0	3	56	29	27	21	96
FC Smash Bros	10	7	0	3	60	41	19	21	79
Miyagis FC	10	4	1	5	37	63	-26	13	82
Ambrose Lions (M)	10	2	0	8	22	52	-30	6	82
Okotoks United	10	0	1	9	26	79	-53	1	92

Standings Summer 2016 Co-Ed Season

Austria	MP	W	L	D	GF	GA	GD	Pts	FP	TPts
Super Sonic Avengers	10	8	0	2	61	26	35	26	109	80.5
Danny Dichio & The Slippery Pigeons	10	8	1	1	55	22	33	25	111	80.5
U Mad Bro?	10	6	4	0	45	40	5	18	110	73.0
Bayer Neverlusen	10	5	4	1	35	33	2	16	93	62.5
Marky Mark And The Funky Bunch	10	5	5	0	44	45	-1	15	87	58.5
Mean Machine	10	3	7	0	34	48	-14	9	95	56.5
Blue Steele	10	2	8	0	30	64	-34	6	114	63.0
Ligers	10	1	9	0	27	53	-26	3	86	46.0

Belgium	MP	W	L	D	GF	GA	GD	Pts	FP	TPts
United FC	10	8	1	1	51	23	28	25	88	69.0
Timberhawks	10	8	2	0	46	28	18	24	98	73.0
S. Wanderers	10	5	5	0	34	35	-1	15	98	64.0
Hornets	10	3	5	2	35	45	-10	11	107	64.5
Skirts And Kilts	10	3	5	2	34	46	-12	11	89	55.5
Qa'Pla	10	3	6	1	25	37	-12	10	93	56.5
Shoot It Straight	10	2	8	0	30	41	-11	6	95	53.5

Canada	MP	W	L	D	GF	GA	GD	Pts	FP	TPts
The Call Me Maybes	10	7	0	3	48	28	20	24	116	82.0
Vicious And Delicious	10	7	2	1	41	26	15	22	99	71.5
Onion Baggers	10	6	4	0	50	31	19	18	106	71.0
MUSC Saints	10	5	4	1	50	55	-5	16	95	63.5
The Mega Whats	10	5	5	0	43	34	9	15	109	69.5
Drunk And Looking To Score	10	3	5	2	26	45	-19	11	101	61.5
Super Serious Soccer Squad	10	2	7	1	20	44	-24	7	105	59.5
Claymores FC	10	1	9	0	29	44	-15	3	97	51.5

Denmark	MP	W	L	D	GF	GA	GD	Pts	FP	TPts
FC Zio	10	7	0	3	55	32	23	24	96	103.0
Al Fakher	10	7	1	2	44	25	19	23	82	85.0
Forplay	10	5	2	3	52	46	6	18	78	91.0
Goaldiggas	10	3	4	3	33	33	0	12	91	78.5
Kensington Wednesdays	10	3	5	2	29	36	-7	11	97	77.5
Rompe Palle	10	2	4	4	38	37	1	10	105	90.5
Pioneer FC	10	2	7	1	25	52	-27	7	39	44.5
Jimmy Kick Its	10	1	7	2	32	47	-15	5	94	79.0


Standings Summer 2016 Co-Ed Season

Ecuador	MP	W	L	D	GF	GA	GD	Pts	FP	TPts
Fresh Meat	10	7	1	2	48	34	14	23	103	74.5
Moose Knuckles	10	6	2	2	34	17	17	20	111	75.5
Wolfpack	10	6	3	1	42	36	6	19	107	72.5
Timberhawks 2	10	3	4	3	44	43	1	12	92	58.0
Monstars	10	4	6	0	24	36	-12	12	84	54.0
Victorious Secret	10	3	5	2	31	29	2	11	87	54.5
Alliance	10	3	5	2	32	37	-5	11	107	64.5
Fuzzy Navel	10	1	7	2	22	45	-23	5	90	50.0
Faroe Islands	MP	W	L	D	GF	GA	GD	Pts	FP	TPts
Trojans FC	10	7	2	1	62	27	35	22	93	68.5
Outta Nowhere	10	6	2	2	48	23	25	20	108	74.0
Goalschlager	10	6	2	2	47	31	16	20	109	74.5
GPS Strategists	10	6	4	0	49	43	6	18	94	65.0
Elegantly Wasted	10	5	4	1	41	46	-5	16	112	72.0
Tripods	10	2	5	3	43	43	0	9	108	63.0
Alberta Beef	10	2	7	1	22	48	-26	7	90	52.0
Knobs & Knockers	10	1	9	0	30	81	-51	3	76	41.0
Ghana	MP	W	L	D	GF	GA	GD	Pts	FP	TPts
Locos Amigos	10	9	0	1	41	16	25	28	110	83.0
CSC United	10	6	3	1	36	24	12	19	105	71.5
Tokidoki	10	5	3	2	37	30	7	17	92	63.0
Team Tuna	10	3	3	4	39	32	7	13	118	72.0
Dregs	10	3	5	2	29	47	-18	11	113	67.5
Ball Busters	10	3	7	0	36	44	-8	9	96	57.0
Retro Blitz	10	1	9	0	27	52	-25	3	106	56.0
Locos Amigos	10	9	0	1	41	16	25	28	110	83.0
Honduras	MP	W	L	D	GF	GA	GD	Pts	FP	TPts
Purple Cobras	10	9	1	0	55	22	33	27	120	87.0
Domestic House Cats	10	8	2	0	51	29	22	24	95	71.5
Just For Fun	10	6	3	1	45	36	9	19	93	65.5
Ryenose	10	5	4	1	51	37	14	16	97	64.5
Turbo Turtles	4.0	3	5	2	32	38	-6	11	120	71.0
Turbo Turties	10	3	9		_					_
MUSC Gong Show	10 10	3	7	0	29	45	-16	9	102	60.0

Standings
Summer 2016 Co-Ed Season

Ireland	MP	W	L	D	GF	GA	GD	Pts	FP	TPts
LKN2SCR	10	8	2	0	37	20	17	24	105	76.5
Cheato's	10	8	2	0	53	30	23	24	107	77.5
Football Club Sandwich	10	5	4	1	35	36	-1	16	120	76.0
Octosharks	10	5	4	1	36	29	7	16	104	68.0
Red Eyes	10	3	5	2	34	37	-3	11	94	58.0
MUSC Rabble	10	2	5	3	29	36	-7	9	117	67.5
Young And The Rested	10	2	6	2	17	24	-7	8	116	66.0
Rabid Salamanders	10	2	7	1	26	55	-29	7	115	64.5

Outdoor 7 vs 7	MP	W	L	D	GF	GA	GD	Pts	FP	TPts
CFC Sabres	18	14	2	2	69	25	44	44	167	127.5
Lions	18	11	3	4	70	34	36	37	152	113.0
ТСОВ	18	10	5	3	51	32	19	33	174	120.0
Midnight Raiders FC	18	9	7	2	53	35	18	29	158	108.0
Tripods	18	5	9	4	50	57	-7	19	209	123.5
McKinley Burkart Football Club	18	5	11	2	30	54	-24	17	164	99.0
Velocity	18	0	17	1	22	108	-86	1	214	108.0



Standings Winter 2016- 2017 Co-Ed Season

Austria	MP	W	L	D	GF	GA	GD	Pts	FP	TPts
Nicos & Friends CFC	18	15	1	2	111	66	45	47	169	131.5
Danny Dichio & The Slippery Pigeons	18	15	2	1	92	34	58	46	174	133.0
Super Sonic Avengers	18	14	2	2	89	45	44	44	155	121.5
United FC	18	8	8	2	59	73	-14	26	152	102.0
Marky Mark and The Funky Bunch	18	7	10	1	76	81	-5	22	157	100.5
U Mad Bro?	18	6	12	0	63	85	-22	18	163	99.5
FC Steve	18	4	10	4	75	95	-20	16	165	98.5
Mean Machine	18	5	12	1	69	92	-23	16	162	97.0
Ligers	18	0	17	1	58	121	-63	1	171	86.5

Belgium	MP	W	L	D	GF	GA	GD	Pts	FP	TPts
Hornets	18	13	5	0	109	82	27	39	162	120.0
The Call Me Maybes	18	11	5	2	79	60	19	35	170	120.0
Skirts and Kilts	18	11	5	2	77	70	7	35	160	115.0
Vicious and Delicious	18	11	5	2	92	61	31	35	156	113.0
CFC Sabres	18	10	5	3	64	45	19	33	144	105.0
Timberhawks	18	10	7	1	83	64	19	31	164	113.0
Grasshoppers FC1	18	8	9	1	68	61	7	25	168	109.0
Claymores FC	18	5	11	2	53	78	-25	17	166	100.0
Fresh Meat	18	4	13	1	76	109	-33	13	174	100.0
Tripods	18	0	18	0	33	104	-71	0	171	85.5

Canada	MP	W	L	D	GF	GA	GD	Pts	FP	TPts
S. Wanderers	18	13	2	3	99	57	42	42	151	117.5
Shoot It Straight	18	12	6	0	77	58	19	36	166	119.0
McKinley Burkart Football Club	18	11	5	2	73	57	16	35	169	119.5
Mega Whats	18	10	6	2	72	56	16	32	164	114.0
Onion Baggers	18	10	7	1	62	51	11	31	169	115.5
Ball Hoggs United	18	8	6	4	55	56	-1	28	143	99.5
NWO	18	5	12	1	71	96	-25	16	159	95.5
Super Serious Soccer Squad	18	2	14	2	48	85	-37	8	161	88.5
Monstars	18	2	15	1	34	75	-41	7	150	82.0

Standings Winter 2016-2017 Co-Ed Season

Denmark	MP	W	L	D	GF	GA	GD	Pts	FP	TPts
Kensington Wednesday	18	11	5	2	67	47	20	35	153	111.5
Qa'Pla	18	11	6	1	73	63	10	34	170	119.0
Rompe Palle	18	10	5	3	83	66	17	33	163	114.5
ТСОВ	18	10	5	3	62	48	14	33	165	115.5
Al Fakher	18	9	5	4	64	55	9	31	176	119.0
Trojans FC	18	7	8	3	64	65	-1	24	171	109.5
Drunk and Looking To Score	18	7	9	2	53	59	-6	23	170	108.0
Goalschlager	18	5	10	3	57	71	-14	18	170	103.0
Purple Cobras	18	4	12	2	49	72	-23	14	159	93.5
GPS Strategists	18	4	13	1	59	85	-26	13	161	93.5

Ecuador	MP	W	L	D	GF	GA	GD	Pts	FP	TPts
Goaldiggas	18	13	2	3	81	46	35	42	162	123.0
Cheato's	18	13	4	1	71	50	21	40	147	113.5
Moose Knuckles	18	11	4	3	74	42	32	36	163	117.5
Bye Week FC	18	11	6	1	69	50	19	34	121	94.5
Beercelona	18	9	6	3	59	44	15	30	137	98.5
Wolfpack	18	7	7	4	62	57	5	25	157	103.5
CSC United	18	4	10	4	38	56	-18	16	143	87.5
Team Tuna	18	5	12	1	45	87	-42	16	162	97.0
Victorious Secret	18	3	13	2	41	73	-32	11	142	82.0
Fuzzy Navel	18	3	15	0	43	78	-35	9	144	81.0

Faroe Island	MP	W	L	D	GF	GA	GD	Pts	FP	TPts
FC Zio	18	14	3	1	102	58	44	43	157	121.5
Outta Nowhere	18	13	4	1	84	48	36	40	151	115.5
KAM United	18	12	5	1	66	46	20	37	167	120.5
Alberta Beef	18	10	5	3	80	65	15	33	174	120.0
Jimmy Kick-Its	18	9	7	2	74	71	3	29	168	113.0
Elegantly Wasted	18	9	7	2	79	72	7	29	168	113.0
Midnight Raiders FC	18	8	8	2	74	75	-1	26	159	105.5
Timberhawks 2	18	5	11	2	65	77	-12	17	171	102.5
Tokidoki	18	5	12	1	53	89	-36	16	160	96.0
Retro Blitz	18	2	12	4	64	103	-39	10	157	88.5

<u>Standings</u> Winter 2016-2017 Co-Ed Season

Ghana	MP	W	L	D	GF	GA	GD	Pts	FP	TPts
MUSC GongShow	18	15	3	0	96	51	45	45	165	127.5
Locos Amigos	18	14	2	2	74	35	39	44	170	129.0
Turbo Turtles	18	8	7	3	61	67	-6	27	164	109.0
Domestic House Cats	18	7	7	4	67	75	-8	25	173	111.5
Knobs & Knockers	18	7	7	4	86	78	8	25	170	110.0
Hot Danger	18	7	7	4	77	81	-4	25	179	114.5
Football Club Sandwich	18	7	9	2	52	60	-8	23	179	112.5
Dregs	18	6	10	2	82	90	-8	20	170	105.0
Octosharks	18	5	10	3	67	75	-8	18	171	103.5
Tigerball Z	18	5	12	1	65	99	-34	16	176	104.0
Young and the Rested	18	4	11	3	31	47	-16	15	175	102.5

Honduras	MP	W	L	D	GF	GA	GD	Pts	FP	TPts
Velocity	18	16	2	0	98	33	65	48	178	137.0
Ball Busters	18	13	4	1	82	45	37	40	174	127.0
Floor Play	18	11	4	3	71	57	14	36	175	123.5
Insurance Misfits	18	11	5	2	79	69	10	35	166	118.0
Rabid Salamanders	18	9	7	2	67	56	11	29	179	118.5
Crushenbru SC	18	7	6	5	70	61	9	26	163	107.5
MUSC Rabble	18	7	9	2	57	76	-19	23	177	111.5
LKN2SCR	18	5	10	3	66	70	-4	18	165	100.5
Just for Fun	18	5	11	2	58	72	-14	17	175	104.5
Red Eyes	18	4	13	1	45	80	-35	13	177	101.5
Rat Pack	18	0	17	1	26	100	-74	1	178	90.0



Additional Information

CUSA Discipline Committee

Chairs:

Celest Herauf Rob Knight Paul Wyatt

Mike McMahon Joshua Wood

Clayton Becker

Referee Representatives:

Garth Elgie Nik Rasula Tony Ovechkin Steve Papp Mario Moretti Michael Mund

Greg Enno Ron Stephenson

Members at Large:

Ann Blackwood Brian Atkinson Matthew Dinardo
Mat Price Selay Okbai Gui Diegoli-Rosini

Coed Advisory Committee

Clayton Becker: Timberhawks Mike Pointmeier: Velocity
Scott de Koning: Young and the Michael Mund: The Other Team
Rested Sara Richard: Super Sonic Avengers

Calgary's Nations Cup Committee

lain Sneddon Altaz Kajla

Karen Kajla Maria Marshall – Referee in Chief

CUSA Life Members

The Lifetime Achievement Award has been presented to the following individuals for years of outstanding contribution and unselfish effort towards the growth of the Calgary United Soccer Association.

Ron Coldrick Pietro Castagnaro (2003) Alistair Fraser (2010)
Ian Swift Henry Sattler (2005) Jim Britton (2011)
Pier Siccardi Chris Sore (2007) Peter Farrell (2011)
Peter McKenzie Peter Moonen (2008) Steve Hill (2013)
William A Malone (1998) Felicia Swift 2009) Peter Welsh (2015)

Board of Directors

President : Jasprit Lail

First Vice President : Bill Malone

Second Vice President : Gene Pawlak

Treasurer: Rajinder Uppal, CPA, CGA

Directors: Kent Breedlove

Jennifer Charlebois

John Courtliff
Megan Kossowan
Peter Newman
Brian Railton
Sean Wilson
Tayfun Zehir

Administration:

Executive Director: Pearl Doupe

Office Manager: Patti Newfield

Program Coordinator Administration: Ric Blackwell

Program Coordinator Administration: Adelle Young / Devin Varsek

Program Coordinator Co-Ed: Devin Varsek / Jaleesa Johnston



Suite 183
2880 Glenmore Trail SE
Calgary, AB T2C 2E7
403.270.0363
www.cusa.ab.ca
www.calgarycoedsoccer.com



