

2020 Annual Report

About Calgary United Soccer Association

We – the Calgary United Soccer Association (CUSA) – provide an unmatched adult soccer league experience to registered players, officials and coaches. Our inclusive community brings individuals from all walks of life to the field to engage in competitive play and celebrate a shared passion for the sport of soccer.

As a leader in organized sport, we approach the future of CUSA with bold determination while honouring our rich heritage. We believe soccer is far more than a game. It's a platform for physical challenge, personal enrichment, and meaningful connection that we are dedicated to reinforcing.

We pride ourselves on taking care of the heavy lifting, empowering our members to play structured and quality games with ease. Beyond action, we provide opportunities for meaningful growth and development.

Our association exists to foster belonging and build community on and off the field. Welcoming all. . . Together, for the love of the game.



Contents

| Letter from the President | 4 |
|---|----|
| Financial Highlights | 5 |
| Executive Summary | 6 |
| 2020 Accomplishments | 7 |
| 2021 Areas of Focus | 8 |
| A Year of Soccer in Review | 9 |
| League Structure | 10 |
| Programs | 11 |
| Promotional Challenges | 12 |
| Calgary COED Soccer Program | 13 |
| Futsal Program | 14 |
| Provincial Results | 15 |
| Cups, Tournaments & Special Events | 16 |
| City Cups | 17 |
| COED Tournament | 18 |
| 2020 Discipline Report | 19 |
| Common Trends from Discipline Committee | 20 |
| Communications | 21 |
| Giving Back | 24 |
| Financial Review | 25 |
| Standings | 30 |
| OUTDOOR 2019 | 31 |
| OUTDOOR COED | 37 |
| COED FAIRPLAY AWARDS | 39 |
| INDOOR 2019-2020 | 40 |
| COED FAIR PLAY AWARDS | 46 |
| Additional Information | 52 |
| Board of Directors | 53 |

Letter from the President

Dear members, stakeholders and fans of the beautiful game,

This year, on September 15, 2020, we celebrated the 40th anniversary of the founding of our Association. CUSA was founded as an amalgamation of Calgary Men's Soccer League and Calgary United Soccer. In its inaugural season, CUSA operated leagues for approximately 30 teams and 600 players. We should all be proud of the strength of our Association and of our growth.

This past year is a year we will remember for a very long time as our lives and society had to face something, we never even could have imagined with the



shutdown due to COVID-19. It meant that our 2019-20 Indoor Season ended abruptly and the suspension of the 2020 Outdoor. As we wait to resume full operations, it was great to see all our members respect the situation and follow the guidelines while patiently waiting a return to the pitch.

CUSA is always looking for new ways to give back to the community and especially within the soccer community in our city as soccer can be used as a positive social change. CUSA continues to give back to the community which would not be possible without the support of the members. We have continued our support of KidSport with a donation of \$9,429 over the past 12 months. This support will be even more in need in the near future as we recover from the impact of COVID-19. In addition, CUSA is also very proud to support Soccer Without Boundaries with a donation of \$4,712 over the past year. We also were able to provide some kids of this great program the opportunity to escort the finalists at both the Indoor and Outdoor Nations Cup.

We are very proud to work with the Drop-In Centre and the Calgary Police Service in presenting the Goodwill Match at our Indoor Nations Cup. The Goodwill Match started September 16, 2017 on a field in Bridgeland and has become a must-see event at the Indoor Nations Cup with hundreds of fans to cheer on the teams. CUSA is also a proud supporter of the Woodall Cup that took place in June 2019 between the Edmonton Police Service and the Calgary Police Service in remembrance of Constable Daniel Woodall who lost his life in the line of duty. We are looking forward to continuing our support of the above matches and for new opportunities to give back to the community.

As we celebrate the year ahead and our 40th anniversary we look forward to the transformation of the new building at the Broadview field reflecting the status of Broadview being the best pitch in the city. The building will be barrier free, sporting a high quality design and clean attractive look while offering our members upgraded dressing rooms and showers, an officials room, and family friendly public washrooms. It is our hope that our members will embrace this facility as a long term hub to be active, connect and develop a shared sense of belonging. We will build on each season as opportunities and AHS/ASA guidelines allow. We will always have a home for our membership choosing to take some time away from sport. We look forward to welcoming them back too. Together we will raise awareness of our association and provide a home for the beautiful game for all who wish to be involved.

Together for the love of the game.

Sincerely,

Rajinder Uppal

Financial Highlights

CUSA's financial position remains strong with the Board and Administration working to ensure that members receive good value for their fees.

| | 2020 | 2019 | 2018 | 2017 |
|--|----------------|----------------|----------------|------------------|
| League Registration Fees | 1,724,480 | 1,787,756 | 1,777,997 | 2,005,093 |
| Sponsorship Revenue | 5,500 | 2,000 | 4,000 | 0 |
| Total Revenues | 2,318,020 | 2,472,861 | 2,381,606 | <u>2,828,379</u> |
| Less: Total Expenses | 2,194,774 | 2,341,052 | 2,371,423 | 2,494,179 |
| Less: Contribution to Future Facilities Fund | <u>98,600</u> | <u>94,200</u> | <u>108,200</u> | <u>114,800</u> |
| Change in Unrestricted Net Assets | <u>146,975</u> | <u>159,004</u> | <u>14,763</u> | <u>349,200</u> |
| Cash | 682,842 | 313,543 | 428,730 | 397,292 |
| Investments (Current & Long Term) | 1,622,029 | 1,830,790 | 1,383,627 | 1,633,838 |
| Total Assets | 2,504,245 | 3,268,289 | 3,094,986 | 3,167,593 |
| Total Liabilities | 484,992 | 1,372,282 | 1,335,468 | 1,418,258 |
| Net Assets | 2,019,253 | 1,896,007 | 1,759,518 | 1,749,335 |



Executive Summary

CUSA Business Plan 2017 – 2022

Calgary United Soccer has incredible potential. We've always been guided by our deep love of the sport of soccer and our mission to help the sport grow in Calgary and in the Province of Alberta.

CUSA delivered strong operational performance and sound progress in implementing the strategic initiatives central to the achievement of our goals. We are confident through the implementation of our 2017 Strategic Plan, CUSA can meet its tremendous potential, and help soccer in Calgary reach its potential, too.

Objects (2011):

- To promote, foster, develop, and manage all aspects of senior amateur indoor and outdoor soccer in District four (4) as defined by the Alberta Soccer Association.
- To acquire real estate by purchase or lease, to provide playing fields or structures for the games and social activities of its members.
- To make financial arrangements for the acquisition or sale of real property in such a manner as the Association may, from time to time, see fit.
- To pursue ways and means of raising funds for the Association and its members.
- To promote and foster the transition of players from youth to senior soccer.

Pillars

Social Integrity

CUSA promotes respect through sportsmanship and fair play, believing that the field is a place for inclusion, diversity and equality.

Organization

CUSA is prided on professionalism that is bolstered by company-wide organization and stability, advocating for uninhibited play time.

Passion

CUSA is a passionate community builder dedicated to supporting the promotion of the game.

Strategic Priorities

Strong Communication and Brand Awareness

- Improve access to information
- Strengthen Partner Association and Community Ties
- Enrich relationships within the soccer community

Grow and Diversify Services

- Retention and recruitment of Membership
- Expand playing opportunities across association
- Enhanced capacity of membership

Strengthen Association

- Drive and maintain high satisfaction levels in the Association's programs
- Expand Soccer Related events hosted and promoted
- Demonstrated excellence in Association management

2020 Accomplishments

Strong Communication and Brand Awareness

- The Association launched an updated, mobile friendly website in April 2019.
- CUSA was successful in receiving a Digital Strategy for Youth Grant that enabled the league to hire a Social Media and Marketing Interim. The Association launched an Instagram page (Oct 2019) and developed an overall Social Media strategy and presence.
- Completed audit of CUSA branded materials to ensure alignment with Brand Guidelines.
- Continued strong focus on infrastructure and facilities planning.
- Participated in MRU Career Fair promoting Association, Student Employment and opportunities for officiating and playing.
- The 2019 AGM in June was sponsored by Chartwell Retirement Facilities.

Grow and Diversify Services

- The format of Coed League was changed to combine teams of similar skill within larger divisions: Competitive, Intermediate; Recreational and Ultra Recreational.
- CUSA continued to support local training of officials through the provision of Broadview for on field work.
- 8v8 Indoor program grew from 34 to 55 teams in its second full season. CUSA worked closely with ASA to enhance the quality of the game through the provision of two officials.
- Calgary player, Nico Gonzales, was invited to the National Futsal camps in 2019.
- Internazionale FC captured their first Futsal Provincial Championship March 9th just 4 days prior to CSA suspension of all soccer programs in Canada.
- Nations Cup Tournaments remain popular with strong representation from a diverse range of teams for the competition. The 2020 Indoor Nations Cup was cancelled after 34 teams had registered for the event. The Outdoor Tournament could not be offered with COVID restrictions in place.

Strengthen Association

- Government compliance requirements and other key obligations effectively met.
- Auditors returned an unqualified audit opinion. The Association received *Good* rating for financial management from City of Calgary for 8th consecutive year.
- CUSA recognizes the valuable contribution post secondary students can provide to Calgary's amateur athletic scene. We are committed playing a role in this development; as such providing jobs over the past 15 plus years playing key roles with operational support, event coordination and marketing of our programs and services.



2021 Areas of Focus

Strong Communication and Brand Awareness

- Continue to work with web developer for additional features and enhancement to platform.
- Focus on provision of timely and current updates in the evolving world of COVID and the impacts to the sport and league.

Grow and Diversify Services

- Implementation of the Modified Return to Play program for CUSA Membership.
- Demand for facilities is greater than supply capacity. This emphasizes the need to optimize use of existing facilities, and strategically plan and invest in future sporting facility developments and renewal of existing facilities. To ensure that future decisions are made through fact based business case CMSA, CWSA and CUSA will launch a city wide survey of Calgary community on soccer and its future needs and demands.

Strengthen Association

- Assess internal needs to strengthen connection to and support of existing CUSA Community.
- Celebrate 40th Anniversary of CUSA through the announcement of four \$1000 Scholarships.
- Review of sport governance best practices and documentation.
- Further develop workforce skills and capabilities.
- Continue to offer training for new officials, mentorship for existing and strive to increase the pool of strong, qualified officials.




A Year of Soccer in Review Effects of COVID-19 and CUSA Programs Competitions Cancelled

| Competition | Dates | Status |
|--|-------------------------|---|
| CUSA League Play | March 16 2020 – TBD | CUSA League play saw the season come to a halt on March 16 2020. Many teams were not able to finish their season. |
| Promotional Challenge ID 19-20 | April 2020 | Teams who worked all season to finish top of their league to qualify to challenge higher division, were not able to complete their season goals. |
| Nations Cup 2020 | April 2020 | CUSA's premier Indoor Tournament was 2 weeks away from kick off when it was called off. This was a disappointing loss to the hundreds of players and spectators who participate in the Nations Cup annually. |
| Outdoor 2020 Pre-Season and League Play | April 2020-October 2020 | CUSA held no formally organized games from March 16 th through to September 8, when we hosted our first organized game play, the Fall Cup. |
| Indoor Provincials 2020 | March 2020 | Indoor provincials were cancelled 2 weeks prior to start. |
| City Cups – Outdoor | Summer 2020 | CUSA hosts 5 city cup annually in the Outdoor season, none of which were hosted due to COVID |

League Structure

| | #OfT | eame | Competition | Provincial | National |
|---------------------------|----------------------|----------|------------------|-----------------|---------------------|
| | #UN | | Level | Championship | Championship |
| | Outdoor | Indoor | | | |
| Open Divisions | | | | | |
| USL2 | 74 (1 in Calgary) | NA | North America | N/A | USL Championship |
| AMSL (Outdoor) | 10 (4 in Calgary) | NA | Provincial | ChallengeCup | Challenge Trophy |
| Major (Indoor) | NA | 5 | City | ChallengeCup | - |
| Premier | 10 | 7 | City | Premier | - |
| Division 1 | 10 | 9 | City | Tier 1 | - |
| Division 2 | 10 | 10 | City | Tier 2 | 5 . -3 |
| Division 3A 3B | 20 | 10 | City | Tier 3 | |
| Division 4A 4B 4C | 30 | 20 | City | - | - |
| Division 5A 5B 5C | 23 | 0 | City | - | - |
| Age Restricted Divisions | | | | | |
| Master's Elite | 6 | 1 | City | Masters Major | Westem Canadians |
| Master's Premier | 10 | 10 | City | Masters Premier | - |
| Master's 1 | 10 | 11 | City | | - |
| Master's 2 | 11 | 0 | City | | - |
| Master's 3 | 11 | 0 | City | | - |
| Over 45A | 10 | 6 | City | - | - |
| Over 45B | 10 | 10 | City | | - |
| Over 45C | 9 | 10 | City | - | - |
| Over <mark>4</mark> 5D | 7 | 0 | City | | |
| Over 55 | 7 | 0 | City | | |
| Futsal Divisions | | | | | |
| Men's | 0 | 7 | City | Futsal | National |
| Women's | 0 | 6 | City | - | - |
| 8v8 Non-Boarded Divisions | | | | | |
| Competitive | 0 | 14 | City | - | - |
| Intermediate | 0 | 14 | City | - | - |
| Recreational | 0 | 7 | City | - | - |
| Master's Competitive | 0 | 10 | City | - | - |
| Master's Recreational | 0 | 9 | City | - | - |
| Coed Divisions | | | | | |
| Competitive | 12 | 10 | City | 552 | 353 |
| Intermediate | 33 | 30 | City | 572 | |
| Recreational | 15 | 16 | City | 572 | - |
| Ultra Recreational | 0 | 8 | City | 572 | - |
| Outdoor 8v8 | 4 | <u>0</u> | City | | 120 |
| TOTAL | 263 | 280 | | | |

Programs Men's Program



The Men's Programs offer competitive league play for players as young as 16 years of age. The Program also offers age restricted divisions for older players to solely play with others of their age. The minimum age in the Open Division is 16 years of age, players in the Master's Division must be at least 35, and CUSA offers divisions for Over 45 and 55 age groups as well.

CUSA offers a comprehensive range of leagues and competitions to provide a platform for players of all ages, 16 and above, and of all skill levels. On top of our existing leagues - Open-aged from AMSL through to Division 6, Masters (Over 35), Over 45, Over 55, we followed a successful return to CUSA's running of a Men's Futsal league with an increased division size, while also introducing a competitive Women's Futsal league for the first time.

The league structure is based on promotion and relegation. Teams earn their way into higher divisions through the previous season results. Top performing teams from the Premier, 1st, 2nd and 3rd divisions of the Men's Open League and of the Masters Premier division qualify to compete in the provincial championships. Provincial Champions from the AMSL and Master's Elite Divisions qualify for the Canada Soccer National Club Championships.

In total we had teams competing in 25 Outdoor Divisions, 19 Indoor Divisions and 8 different City Cup competitions throughout the year. We continue to work with our teams to be flexible and forward-thinking by providing as many opportunities as possible for them to play soccer. Non-Boarded 8v8 league was

introduced in 2018, 34 teams across 5 divisions..

Newly registered teams in the Open Division are required to start in the lowest division. Those demonstrating strong performance during the season have the option to participate in the league's Promotional Challenge held at the end of each season. An undefeated team from Division 6 has the ability, through a series of challenge games, to earn a position in Division 3 for the following season. Teams from all other divisions have the ability to move up two divisions based on results from challenge games, i.e. from Division 4 to Division 2.

2019 saw the addition of the two CPL Reserve teams in Alberta, Cavalry FC Reserves and FC Edmonton Reserves, into the AMSL. The CPL Reserve Teams are excluded from the opportunity to attend Club Nationals and their addition to the league added more depth and competition to Alberta's highest level of amateur soccer.

Promotional Challenges

| Outdoor | 2019 |
|---------|------|
|---------|------|

| AMSL | Villains Elite FC defeated Rangers Sportif FC 7-5 on aggregate to retain their position |
|------------|--|
| Division 1 | Atletico Cuervos defeated Callies United 8-2 on aggregate to earn promotion to Division 1 |
| Division 2 | United Nova Phoenix were challenged by Cruzeiro. A 5-5 aggregate was the result, so United Nova Phoenix retained their spot in Division 2 |
| Division 3 | PRIMO FC defeated United Nova Impact 4-2 on aggregate to earn promotion to Division 3 |
| | Indoor 2019/20 |
| | No challenge games held |



Calgary COED Soccer Program

Calgary Coed Rec Soccer was first introduced by the Calgary Soccer Federation (CSF) in the summer of 2002. During this time, the break between the Indoor and Outdoor month's left unused Indoor field space throughout the city of Calgary and allowed for the Introduction of COED soccer during the summer months. Creating the Coed program allowed for adults (18+) to learn and enjoy the game of soccer in a fun, social and recreational environment

As part of the rebranding process the COED league is represented solely under the CUSA banner and website. In 2019 four separate divisions were offered. CUSA supported 43 teams in the 2019 COED Boarded season and 64 teams during the 2019-2020 COED Boarded Indoor season.



| Competitive | |
|--------------------|--|
| Intermediate | |
| Recreational | |
| Ultra-Recreational | |

Futsal Program Men's Division

This was the 4th successful season that Futsal has been incorporated into the CUSA programs. The program was previously known as the COPA Futsal league which became an Associate Member within CUSA prior to the Indoor 2016/17 season.

With the opportunity for a trip to Kingston to compete for a National Title the Men's Division in 2019-20 was contested by 8 competitive teams.

Ambrose University continued to be the main site for CUSA Futsal Games on Sunday and Monday nights while the Blue Gym at Vivo hosted Futsal Games on Saturday nights.



Provincial competition which ran from Mar 1- Mar 9, 2020 saw 6 teams battle for the right to represent CUSA and the province of Alberta at the Canadian Futsal National Championships in Kingston, Ontario. After capturing their third consecutive league title, Callies Progressive FC encountered a strong willed Internazionale team in the Provincial Championship final. Internazionale captured the Provincial title with a dramatic last second winner and would have represented Alberta at the Canadian Futsal National Championships, however due to the COVID-19 pandemic, the competition was unfortunately cancelled.

National Exposure

In October and December 2019, Nicolas Gonzalez (Internazionale) was called up to the Canadian Futsal National team to

participate in 2 three day training camps in Laval + Montreal, Quebec. The purpose of the training camps was to evaluate talent and prepare the national team for the 2020 Concacaf Futsal Championships to be contested in May 2020, with the top 4 teams advancing to the FIFA Futsal World Cup Lithuania 2020.

Women's Division


The 2019-2020 season was the 3rd successful women's futsal season hosted by CUSA. 6 teams comprised the division and a new division champions was crowned. In a very closely contested final the CSJC Old Lady Trojans beat the SAIT Women's team in overtime, thereby denying SAIT a chance at a three-peat.



Provincial Results

Senior teams from across Alberta participated in Outdoor and Futsal Provincial Championships in Edmonton and Calgary. The indoor boarded provincial championships were cancelled due to the COVID-19 pandemic. The table below highlights recent results for CUSA teams at the Alberta Soccer Provincial Championships

| COMPETITION | | Outdoor 2019 | Indoor 2019-20 |
|---------------------------|---------------------|--|-------------------------------|
| | GOLD | Scottish | |
| CHALLENGE CUP | Silver | Green & Gold | |
| CUSA Major / AMSL | Bronze | Drillers | N/A |
| | | | |
| | GOLD | Croatia Dinamo | |
| PREMIER | Silver | Rangers Sportif FC - CUSA | |
| CUSA Premier | Bronze | Callies Bhoys – CUSA | N/A |
| | Fair Play | Croatia Dinamo | |
| Ticol | GOLD | United Nova FC - CUSA | |
| TIER I CUSA Division 1 | Silver Bronze | Edmonton Warriors | N/A |
| CUSA DIVISION T | Fair Play | Punjab Warriors/FC Al-Ikhwan United Nova FC - CUSA | IN/A |
| | GOLD | Nations FC | |
| TIER II | Silver | Hoods FC 1 - CUSA | |
| CUSA Division 2 | Bronze | Pass FC Alumni - CUSA | N/A |
| | Fair Play | Deportivo | |
| | GOLD | FC Banter | |
| TIER III | Silver | Atletico Cuervos - CUSA | |
| CUSA Division 3 | Bronze | Northside United | N/A |
| | Fair Play | FC Banter | |
| | GOLD | Scottish Masters | |
| MASTER'S MAJOR | Silver | EMFC Crew - CUSA | N/A |
| CUSA Master's Elite | Bronze | Lads Club 035A - CUSA | |
| | Fair Play | EMFC Crew - CUSA | |
| MASTER'S PREMIER | GOLD | Scottish Premier Masters | |
| CUSA Master's | Silver | Eldorado Kickers 035A - CUSA | N/A |
| Premier | Bronze Foir Dlov | Emerald Exports Masters Lakeland Masters | |
| | Fair Play GOLD | Lakeianu Masters | Internazionale - CUSA |
| FUTSAL MEN'S | Silver | | Callies Progressive FC - CUSA |
| | | | ounico riogreconici o 000A |



Cups, Tournaments & Special Events Alberta Major League

The Alberta Major Soccer League (AMSL) started as an idea from Adrian Newman, Bill Malone and Mike Traficante to start a provincial-wide league to help Alberta teams prepare and compete at Provincial and National Championships. The men's program started play in 1992 and the women's

program began in 1993. The top teams from Calgary, Edmonton, Red Deer and Lethbridge compete for the chance to represent Alberta at Canada Soccer Association's National Club Championships.

Alberta has captured 17 National Championships, between the men's and women's leagues, including 7 men's championships. The AMSL league play season runs from May to September with the Provincial Championships held as the marque event in Alberta Soccer's Senior Soccer Fest over the September Long Weekend.

Alberta Major League Men's Standings

| Year | League Champions |
|------|-----------------------|
| 2019 | Edmonton Green & Gold |
| 2018 | Edmonton Green & Gold |
| 2017 | Calgary Callies |
| 2016 | Edmonton Scottish |
| 2015 | Calgary Villains |
| 2014 | Lethbridge FC |
| 2013 | Edmonton Scottish |
| 2012 | Edmonton Scottish |
| 2011 | Calgary Dinosaurs |
| 2010 | Calgary Dinosaurs |
| 2009 | Edmonton Scottish |
| 2008 | Calgary Callies |
| 2007 | Calgary Callies |

| Provincial Champions |
|-----------------------|
| Edmonton Scottish |
| Edmonton Scottish |
| Calgary Callies |
| Edmonton Scottish |
| Edmonton Scottish |
| Calgary Callies |
| Edmonton Scottish |
| Edmonton Scottish |
| Edmonton Green & Gold |
| Calgary Dinosaurs |
| Calgary Callies |
| Calgary Callies |
| Calgary Callies |

National Champions

- BS Central City Breakers FC
- BC Surrey Tigers Hurricanes
- NS Western Halifax FC

AB – Edmonton Scottish

- ON London Marconi
- ON London Marconi
- ON Gloucester Celtic
- QC Royal Sélect Beauport
- SK Saskatoon HUSA Alumni
- PE Churchill Arms
- MB Hellas SC
- AB Calgary Callies
- AB Calgary Callies





City Cups Black Cup Est.1914

The Black Cup is the oldest soccer trophy in Calgary. The first competition for the Black Cup was held in 1914. The tournament format is a single-elimination and is held in September following the completion of Provincials

| Year | Champion | Runner-Up | |
|------|---------------|-----------|----|
| 2019 | Callies Bhoys | Foothills | FC |
| | | Premier | |



Tony Marques Memorial Cup Est.1997

The **Tony Marques Memorial Cup** is open to nonprovincial teams. The competition is named after a past CUSA President, the first elected following the amalgamation of Calgary Soccer and United Soccer.

YearChampionRunner-Up2019CPA BluesCruzerio



Calgary Cup Est.1999



The Calgary Cup gives a second and final opportunity for Division 2, Division 3 and Master's Elite teams to win a City Cup. The Cup is a single-elimination format and is traditionally held in September

| Year | Champion | Runner-Up |
|------|------------------|----------------|
| 2019 | Calgary Inter FC | United Nova FC |



Centennial Cup Est. 2005

The **Centennial Cup** was first offered in 2005 as a tournament for lower division Master's, Over 45 and Over 55 teams to coincide with the celebration of the 100th year of soccer in Calgary.

| Year | Champion | Runner-Up |
|------|----------------|--------------|
| 2019 | Ginos Drillers | Cyclones 045 |



Kaiser Cup Est. 2008

The Kaiser Cup started in 2008 as an Over 55 tournament in recognition for Bernie Kaiser, who, at the time, was CUSA's oldest active player. Bernie last played in the tournament in 2012.

The 2019 final saw Lads Club 055 narrowly beat Eurostars 055 with a late goal to seal their first Kaiser Cup. In a fitting tribute to Bernie Kaiser, his son, Chris Kaiser officiated the final.

YearChampionRunner-Up2019Lads Club 055Eurostars 055

COED Tournament

BOXERS, BRAS AND BEERFEST

The 16th Annual Boxers, Bras and Beerfest (BBB) Tournament was held on the weekend of September 27-28, 2019 at the Calgary Soccer Centre.

The Boxers, Bras and Beerfest is best known for it's long tradition of players, referees and coaches wearing boxers and/or bras over their uniforms throughout the tournament. The team that dresses the best during the tournament is awarded the "Best Dressed Team" award.

Originally, when the BBB was first introduced to the Coed program in 2004, it was limited to the first 16 teams to register with Calgary Coed, due to limits on field

availability. Throughout the years the 16 team maximum was eliminated and extended to unlimited registration due to field availability and the growing interest in the tournament.

During the 2019 tournament, a total of 8 teams took part in the event. Teams were randomly divided into two groups of 4. Each team played in a total of 4 games over the two day event with 2 games on Friday, September 27th and 2 games (including finals) Saturday the 28th. During the event we saw some unique team outfits such as Captain Underpants and a team dressed as "Man Chest Hair"

Year

2019



| e. | |
|---|--|
| n of players, referees rms throughout the ment is awarded the | |

Champion

Super Sonics

Boxers, Bras & Beerfest, Indoor Co-Ed Tournament

Runner-Up

Dutch Lions




2020 Discipline Report

CUSA is committed to providing a competitive, fun and SAFE soccer experience for all its members. This means working with our players, coaches, officials and administration to ensure that our participants adhere to the rules and laws of the competition. Players or teams who do not stay within the rules or who display actions not befitting of the standards set are subject to disciplinary sanctions as per our Discipline Code and procedures.

We respect our membership's right to appeal against a decision that they disagree with. We offer a weekly opportunity to attend a Discipline Hearing so that a player/coach/team is given the chance to voice their opinion. They appear before a Discipline Committee comprised of 3 volunteers, who give up their time to determine the appropriate outcome for the betterment of our Association.

| Chairpersons: Brian Atkinson | Acting Official Bevon Phang | Members-At-Larg e Arvin Kalar | e |
|--|--------------------------------|---|------------------|
| Celest Herauf | Cam Emrenko | Christopher Lance | elot |
| Clayton Becker | Garth Elgie | Emilio Loria | |
| Gui Rosini | Greg Enno | Eugenio Bellusci | |
| Maritess Escala | na | Hasan Kaya | Ivan Tomljanovic |
| Mike McMahon | | Hasan Keskic | Luke Couper |
| | | Jordan Whittier | Mody Ibrahim |
| | | Mario Moretti | Paul McMullen |
| | | Ron Stephenson | Sergio Ferreira |
| | | | Yohan Garzon |

We welcomed 7 new members to our Committee, some as a result of previous issues where it was felt it would be a good exercise to learn about and from, and we continue to strive for as open and as diverse a Discipline Committee as possible from within our membership, and welcome new members to our Committee.



Common Trends from Discipline Committee

| | | 0 | utdoor | | Indoor | | |
|--|------|-----------------------|--------|---------|--------|------------|--|
| | 2019 | | 2018 | 20 2 | | 2018 19 | |
| OIAL (Offensive/Insulting/Abusive Language) at official | 31 | $\mathbf{\Psi}$ | 39 | 2 | 3 🔰 | 43 | |
| Violent Conduct | 56 | $\mathbf{\Psi}$ | 75 | 4 | 7 1 | 41 | |
| Boarding | | | | 5 | 3 🗸 | 66 | |
| Second Caution | 102 | $\mathbf{\Psi}$ | 122 | 7 | 7 🗸 | 9 3 | |
| Red Cards (total) | 235 | $\mathbf{\Psi}$ | 313 | 21 | 2 🗸 | 274 | |
| | | | | | | | |
| Discipline Cases | | | | | | | |
| By Review | 211 | $\mathbf{\Psi}$ | 277 | 18 | 89 🔰 | 235 | |
| By Committee | 24 | $\mathbf{\Psi}$ | 36 | 2 | 3 🗸 | / 39 | |
| Sent to Alberta Soccer (annual) | 4 | $\mathbf{\mathbf{v}}$ | 7 | | | | |

We saw decreases across the board in comparison to last years' figures. Boarding saw a reduction, but a large part of that was due to more 8v8 games being played in the Indoor season, and there are no Board's to contend with in 8v8. Pleasing to see was less 'Offensive, Insulting, Abusive Language' red cards and only 4 Outdoor cases and zero Indoor cases which were sent to ASA, which are usually reserved for severe cases of being verbally or physically abusive of a referee. So hopefully that upward trend that we strive for towards more respect of officials continues.

Referee Management Operations Committee

The Referee Management Operations Committee (RMOC) is an operational, joint committee of the Calgary soccer associations (CMSA, CWSA and CUSA).

RMOC are also driven by Seven Core Values in order to deliver a Referee service to the 3 Leagues in Calgary.

- Respect
- Empathy
- Fitness
- Evaluation
- Reliability
- Education
- Excellence

RMOC, the Scheduler and representatives from the 3 Leagues meet on a monthly basis to discuss and action any matters to help improve the officiating and communication between the leagues. Tasks that we have accomplished during 2019 and early part of 2020:

Referee Ratings

Referees ratings were reviewed with the use of :

- Mentorships
- Assessments
- Referees who are registered in the ASA Upgrade Program considerations were taken into account as they have to pass ASA written exams, Assessments and Fitness tests.
- League Referee Evaluations were reviewed on every game that referee was evaluated on and the scores were added up and then averaged out to come up with a percentage to assist the committee as to determine if the referee should have a rating upgrade, stay at level or downgraded.

League & Team complaints & concerns

All of the concerns and complaints from the 3 Leagues were investigated by RMOC. There are a few ways the complaints were dealt with in accordance to the severity. Face to face meeting, ASA involvement, not scheduled for games for a certain league or all leagues, Rating downgrade, spot check or regular mentoring last of all removal from the schedule.

Fitness Tests

In the past only ASA have run the Fitness Tests where it is mandatory for Regional and Provincial to pass the test in order to keep their ASA rating. The Fitness Test is not mandatory for District referees. For the first time ever ASA requested the District Referee Assistants to run Fitness tests as well. RMOC offered two sessions where 30 referees took part for mainly District referees in order for us to get a feel for that level as well. All of the results were entered into an RMOC data base and sent to ASA.

<u>Mentorships</u>

114 Mentorships were completed during the 2019 Outdoor and Indoor season. The results of the Mentorship assists in the ratings procedure, helps build confidence and growth, supports referees who are entering an upgrade program it also concentrates on one on one training to an individual referee needs. We have had positive feedback from the teams when they see a Mentor at the game mentoring referees.

Education

RMOC listed an Education curriculum where the topics meet the requirements of the Leagues.

• 8v8 implementation to referees with on field training

Refresher courses

RMOC attended all the courses to update referees on league initiatives. CUSA's main initiative was the 8v8 implementation to referees with on field training

Tournaments

Referee lists for tournaments were adjusted for referees showing potential, who were given the opportunity to referee in a Tournament(s)

3 Strike letters

Letters are sent out to referees as a notification when they are in breach of the 3 Strike policy. There are 19 infractions that are listed as requiring disciplinary action.

- First Offense results in a warning letter from RMOC
- Second Offense results in an restricted amount or level of games from the schedule
- Third Offense results in an immediate, permanent removal from the schedule

3 Strike letters were sent out to individual referees for various infractions.



Communications

The goal of our Social Media communications is to share information with CUSA membership and create a sense of community. With consideration to our rebranding, all updates are made with CUSA colours and logos as a launch point. Currently our community is connected with Facebook, Twitter, and Instagram. All information shared to our membership with these platforms is designed to deliver a sense of community through sharing game photos, CUSA stories, CUSA heritage and user generated content; and to keep members informed through timely updates.

Facebook serves our membership with information and association updates. In conjunction with our rebranding all communications occur under one page, and the decision to remove the COED stand alone page has been made. All stakeholders in the soccer community from the Canada Soccer Association, to Alberta Soccer Association and many others have a presence on Facebook which we collaborate with and share informational content to our membership.

Twitter serves to share our message to the local sports community, and while it isn't our focus we maintain a general presence there to be connected to sports, and the soccer community in Calgary.

Instagram - our main source of engagement with members – daily posts communicate membership updates, time lines of importance, office updates, and items of interest. Over time the membership has grown to trust Instagram as a source of communication, and engagement with CUSA. Members seek information from this source, and easily reach out to us with questions, or support us with our information sharing in the typical ways of liking, and sharing our content.

Brand presence has been reinforced in pictures and visuals using our branded colours, fonts, and story telling pictures. A file of branded pictures has been created for use to tell our story or share pertinent information. In addition, the use of the specific hashtags: #lovethegameyyc, and #cusayyc accompany each post made on all our social media platforms. Recently #footyFriday as been used in our Instagram Stories to share items of humour, and random soccer related content. The purpose is to generate relatable and fun content our membership can count on each Friday.

Using Social Media enhances our presence in the local community of sport and soccer in a way which our members are accessing daily. We continue to increase followers on these platforms, and are known as trusted point of sharing appropriate information with our membership.

#lovethegameyyc #cusayyc



| Website | March 2020 | April 2019 (new site) |
|------------------|---------------|--------------------------|
| Session Duration | 2:13 | 2.87 |
| Pages/Session | 2.96 | 3.89 |
| Users | 77,269 | 13,338 |
| sessions | 57,389 | 38.317 |
| Page Views | 169,740 | 149,082 |

| f |
|---|

| | CUSA | | COED | | | |
|-----------|------|-------|-------|------|------|------|
| | 2019 | 2018 | 2017 | 2019 | 2018 | 2017 |
| Followers | 1351 | 1,301 | 1,010 | 809 | 822 | 730 |
| Like | 1306 | 1,236 | 990 | 803 | 808 | 728 |



| @calgaryunitedsa | | | | |
|------------------|--|--|--|--|
| 2019 | | | | |
| 780 | | | | |



| | @CalgaryUnitedSA | | |
|-----------|------------------|------|--|
| | 2019 | 2018 | |
| Followers | 77 | 58 | |

Followers

Giving Back

CUSA 2019 Contribution: \$4,712

Soccer Without Boundaries is a grassroots volunteer group has grown into an innovative multicultural outreach program aimed at integrating new Canadians into their community. Soccer is something they all share, regardless of their culture, creed or nationality, and Soccer Without Boundaries is designed to bring them together. It breaks down barriers and lets children feel that they belong. It allows them to build self-esteem, develop leadership skills and strengthen social relationships through team work, fair play, and conflict resolution. It also provides their parents and families with a means to volunteer and get involved.

The program runs all year, in-door and outdoor, on the strength of its wonderful volunteers: coaches, assistant coaches, helpers and donated soccer gear (shin guards, shoes, balls). To help engage the program with CUSA Members the kids escorted the two finalists onto the pitch for the Championship Match for Nations Cup.





CUSA 2019 Contribution: \$9,429.00

KidSport Calgary is the largest of the 178 KidSport chapters working across Canada. Its mission is to make sure no child is on the sidelines because they cannot afford sport registration fees. According to a 2014 CIBC national survey, a third of Canadian children cannot afford to participate in organized sports due to high registration fees. Alberta has the highest costs of children's sport in Canada; on average, Alberta parents spend \$1,428 per child each year to participate in sports.

The Calgary chapter of KidSport was founded in 1995 and is an amateur athletic association rather than a registered charity. It is eligible to issue donation receipts.



Financial Review

On August 26, 2020 the independent external auditors of Lockhart LLP carried out the audit on Calgary United Soccer Association for the year ended March 31, 2020 in accordance with Canadian accounting standards for not-for-profit organizations.

On March 13, 2020 the COVID-19 pandemic caused the cancellation of all soccer activities. At this time CUSA was forced to suspend the 2020 Outdoor season, refund any deposits received and issued refunds to our 2019-2020 Indoor season teams for an incomplete season.

Although the current economic climate in Calgary and Alberta is challenging, CUSA has maintained a strong financial position and is focusing its efforts on continued financial stability in these trying times. As diligent stewards of the funds and resources our members provided us, CUSA will continue to deliver exceptional programs to Calgarians.

Financial Highlights Total Revenue – 2.3M

There is a strong focus on meeting the operational needs of The Association while continuing to provide resources for the growth of the sport by reinvesting future surpluses in the development of infrastructure, officials and coaches to deliver a diverse array of affordable programs to its members.

 CUSA's main source of revenue is from team registration fees. Attracting third party partnership revenues remain a goal of the association. CUSA engages in partnerships to increase value to our members, create and sustain a vibrant, healthy and complete soccer community. We have established corporate partnership with Fishers Soccer Shack that provides discounted products and services to our members.



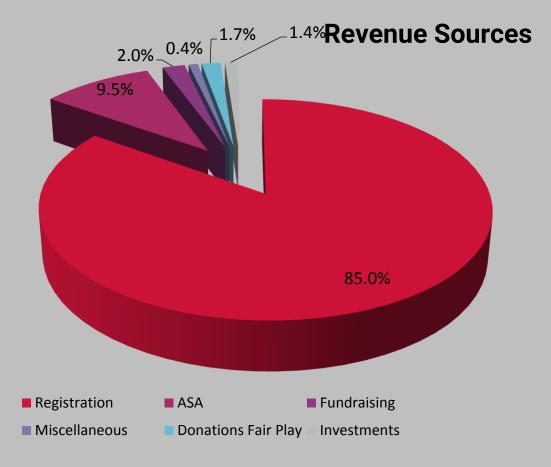
- CUSA has consistently demonstrated leadership, diversity and accessibility forging strategic relationships with community partners. Chartwell Retirement Residences was CUSA's named 2019 Annual General Meeting sponsor reducing the cost of hosting this event.
- Striving to sustain operations, the Association has taken a number of steps to access emergency funding including applications to the Canada Emergency Wage Subsidy, Canada Emergency Business Account, Canada Emergency Commercial Rent Assistance program and City of Calgary COVID relief funding.
- CUSA recognizes the valuable contribution post secondary students can provide to Calgary's amateur athletic scene. We are committed playing a role in this development; as such providing jobs over the past 15 plus years playing key roles with operational support, event coordination and marketing of our programs and services.
- Ability to leverage a growing principal on long term investment certificates into better rates of return.

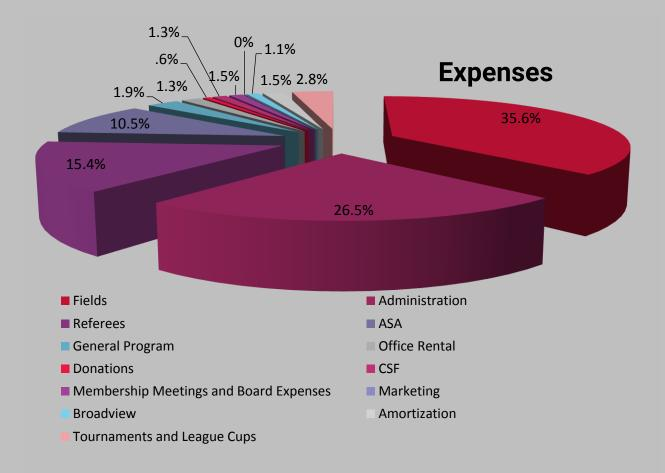
• On September 3, 2020 the Government of Alberta announced Casinos were permitted to fully re-open and CUSA is scheduled to hold an event in Q1 of 2021. This is a significant fundraiser for our members as revenues fund on-field expenses and up to 10% of revenues are returned directly to members in the form of team credits for their 300 plus hours working at the two day event.

Total Expenses – 2.2M

The major expenditure categories for CUSA are field rentals and officials. CUSA continues to devote its use of funds to on-field activities, with over 70% of all expenditures disbursed directly to on-field expenses excluding administrative items.

- 2020 was an opportunity for CUSA to transition over to digital payments for our vendors. This has resulted in a reduction of operational expenses, increased the speed of payment and overall satisfaction.
- Further cost savings were realized by replacing credit card payment processors, group benefit providers and eliminating redundancies on its IT contracts.
- CUSA is in year 2 of 6 of a negotiated office lease contract resulting in annual savings to the Association of 38.5%.
- CUSA continues to run the district's officials certification courses increasing access, cost control and service delivery to our members.





CALGARY UNITED SOCCER ASSOCIATION Statement of Operations March 31, 2020

| | 2020 | 2019 |
|--|------------------|------------------|
| REVENUE | | |
| Outdoor program | \$ 981,831 | \$ 989,307 |
| Indoor program | 820,841 | 901,653 |
| Alberta Soccer Association | 219,218 | 240,334 |
| Future facility fund contributions | 98,600 | 94,200 |
| Tournaments and league cups | 46,873 | 83,593 |
| Casino | 40,378 | 45,950 |
| Donations | 38,642 | 40,842 |
| Interest revenue | 34,448 | 28,602 |
| Membership meetings and miscellaneous | 11,730 | 7,500 |
| Grants | 10,500 | 5,134 |
| Amortization of deferred capital contributions | 9,459 | 20,242 |
| Sponsorship | 5,500 | 2,000 |
| Inter-association administrative support | - | 13,505 |
| | <u>2,318,020</u> | <u>2,472,861</u> |
| EXPENSES | | |
| Salaries and benefits | 422,320 | 387,151 |
| Field rentals – Indoor program | 407,777 | 488,103 |
| Field rentals – Outdoor program | 373,399 | 391,243 |
| Referee fees | 337,727 | 359,733 |
| Alberta Soccer Association | 229,837 | 241,628 |
| Tournaments and league cups | 61,697 | 80,812 |
| Bank charges and processing fees | 50,995 | 45,264 |
| Licenses and contracts | 40,253 | 43,626 |
| Amortization | 33,188 | 42,757 |
| Awards | 32,053 | 36,939 |
| Referee program administration | 28,222 | 27,627 |
| Office rent and janitorial | 28,059 | 38,062 |
| Office supplies | 23,676 | 23,092 |
| Repairs and maintenance - Broadview | 23,458 | 24,042 |
| Utilities – Broadview and office | 20,260 | 17,797 |
| Board initiatives | 17,245 | 12,819 |
| Board and membership meetings | 15,783 | 13,608 |
| Donations | 14,142 | 14,942 |
| Professional fees | 11,275 | 10,180 |
| Team travel | 9,250 | 20,000 |
| Bad debts | 7,897 | 7,206 |
| Insurance | 5,755 | 4,974 |
| Advertising and promotion | 506 | 1,809 |
| Casino | - | 7,639 |
| | | |
| | | |

| | 2,194,774 | 2,341,053 |
|--|----------------|----------------|
| EXCESS OF REVENUE OVER EXPENSES BEFORE OTHER ITEMS | \$ 123,246 | \$ 131,809 |
| Insurance claim recovery | - | 4,680 |
| EXCESS OF REVENUE OVER EXPENSES | <u>123,246</u> | <u>136,489</u> |

See note to financial statements LOCKHART LLP

CALGARY UNITED SOCCER ASSOCIATION

Statement of Financial Position

March 31, 2020

| | 2020 | 2019 |
|---|---------------------|---------------------|
| ASSETS | | |
| CURRENT | | |
| Cash | \$ 682,842 | \$ 313,543 |
| Restricted cash (Note 2) | 35,074 | 7,748 |
| Investments (Note 3) | 1,622,029 | 1,830,790 |
| Accounts receivable | 37,162 | 882,096 |
| Prepaid expenses | 900 | 12,842 |
| Goods and services tax recoverable | 22,463 | - |
| | 2,400,470 | 3,047,019 |
| LONG TERM INVESTMENTS (<i>Note 3)</i> | - | 105,198 |
| CAPITAL ASSETS (Note 4) | 103,775 | 116,072 |
| | \$ 2,504,245 | \$ 3,268,289 |
| LIABILITES AND NET ASSETS | | |
| CURRENT | | |
| Accounts payable (Note 6) | \$ 384,066 | \$ 36,095 |
| Wages payable | 13,253 | 13,703 |
| Employee deductions payable | 10,018 | 9,291 |
| Goods and services tax payable | - | 39,482 |
| Team fees and team deposits received | 6,121 | 1,218,675 |
| Deferred cash contributions | 35,074 | 7,748 |
| | 448,532 | 1,324,994 |
| DEFERRED CONTRIBUTIONS RELATED TO CAPITAL ASSETS (Note 5) | 28,376 | 37,835 |
| PERFORMANCE BONDS | 8,084 | 9,453 |
| | 484,992 | 1,372,282 |
| NET ASSETS | | 1,372,202 |
| Unrestricted fund | 1,117,518 | 1,092,269 |
| Investment in capital assets | 77,635 | 78,238 |
| Future Facility Fund (Note 7) | 824,100 | 725,500 |
| | 2,019,253 | 1,896,007 |
| | <u>\$ 2,504,245</u> | <u>\$ 3,268,289</u> |
| COMMITMENTS (Note 8) | | |

COMMITMENTS (Note 8)



See Notes to Financial Statements Lockhart LLP



Standings

OUTDOOR 2019

| Premier | | GP | W | L | Т | PTS | GF | GA | GD |
|--------------------------|----|----|-----|-----|--------|------|-----|----|-----|
| Rangers Sportif FC | | 18 | 13 | 1 | 4 | 43 | 50 | 18 | 32 |
| Callies Bhoys | | 18 | 11 | 2 | 5 | 38 | 49 | 22 | 27 |
| Foothills FC Premier | | 18 | 9 | 5 | 4 | 31 | 39 | 22 | 17 |
| CJSC A | | 18 | 9 | 5 | 4 | 31 | 27 | 21 | 6 |
| Lads Club United | | 18 | 6 | б | 6 | 24 | 31 | 27 | 4 |
| FC Albania | | 18 | 7 | 8 | 3 | 24 | 25 | 35 | -10 |
| Storm FC | | 18 | 6 | 9 | 3 | 21 | 20 | 39 | -19 |
| PASS FC | | 18 | 4 | 10 | 4 | 16 | 28 | 31 | -3 |
| Calgary Villains Proline | | 18 | 4 | 14 | 0 | 12 | 31 | 60 | -29 |
| Brothers United | | 18 | 2 | 11 | 5 | 11 | 13 | 38 | -25 |
| Division 1 | | GP | W | L | Т | PTS | GF | GA | GD |
| PASS FC United | | 18 | 13 | 1 | 4 | 43 | 47 | 21 | 26 |
| United Nova FC | | 18 | 13 | 3 | 2 | 41 | 56 | 29 | 27 |
| NE United FC Elite | | 18 | 11 | 4 | 3 | 36 | 31 | 18 | 13 |
| Miyagis FC | | 18 | 8 | 9 | 1 | 25 | 28 | 33 | -5 |
| EMFC Boom | | 18 | 7 | 9 | 2 | 23 | 37 | 43 | -6 |
| Villains Alumni 1 | | 18 | 6 | 8 | 4 | 22 | 23 | 32 | -9 |
| Lads Club 2 | | 18 | 6 | 10 | 2 | 20 | 40 | 39 | 1 |
| Callies United | | 18 | 6 | 10 | 2 | 20 | 27 | 35 | -8 |
| CJSC Azzurri | | 18 | 4 | 12 | 2 | 14 | 23 | 35 | -12 |
| Foothills FC Div1 | | 18 | 4 | 12 | 2 | 14 | 30 | 57 | -27 |
| Division 2 | GP | W | L | Т | PT | S GI | = G | ЭA | GD |
| PASS FC Alumni | 18 | 13 | | 4 1 | | 40 | 46 | 30 | 16 |
| Hoods FC1 | 18 | 12 | | 4 2 | - | 38 | 48 | 28 | 20 |
| Calgary Inter FC | 18 | 10 | | 35 | - | 35 | 53 | 35 | 18 |
| Airdrie United 1 | 18 | 9 | | 5 4 | Ļ | 31 | 35 | 34 | 1 |
| Calgary Celtic | 18 | 7 | | 7 4 | Ļ | 25 | 39 | 34 | 5 |
| WHU Aliens | 18 | 6 | | 8 4 | Ļ | 22 | 27 | 33 | -6 |
| South Boys FC1 | 18 | 5 | 1 | 03 | ; | 18 | 29 | 46 | -17 |
| United Nova Phoenix | 18 | 4 | | 9 5 | -) | 17 | 25 | 36 | -11 |
| Avalanche FC1 | 18 | 4 | . 1 | 2 2 | - | 14 | 28 | 40 | -12 |
| CFC Raiders | 18 | 4 | . 1 | 2 2 | - | 14 | 32 | 46 | -14 |

| Division 3A | GP | W | L | Т | PTS | GF | GA | GD |
|--------------------------|----|----|----|---|-----|----|----|-----|
| Atletico Cuervos | 18 | 12 | 6 | 0 | 36 | 45 | 27 | 18 |
| Calgary Ethiostar | 18 | 10 | 4 | 4 | 34 | 51 | 32 | 19 |
| SWU Avo | 18 | 11 | б | 1 | 34 | 33 | 19 | 14 |
| Rogues | 18 | 9 | б | 3 | 30 | 41 | 35 | 6 |
| Centurions FC | 18 | 8 | 5 | 5 | 29 | 31 | 27 | 4 |
| Croatia Dinamo | 18 | 8 | 6 | 4 | 28 | 43 | 33 | 10 |
| United Nova Impact | 18 | б | 9 | 3 | 21 | 31 | 40 | -9 |
| Stella Clavisque | 18 | 6 | 10 | 2 | 20 | 25 | 44 | -19 |
| Lads Club 3 | 18 | 5 | 11 | 2 | 17 | 22 | 35 | -13 |
| EMFC Blue Devils | 18 | 2 | 14 | 2 | 8 | 25 | 55 | -30 |
| Division 3B | GP | W | L | Т | PTS | GF | GA | GD |
| Rangers FC U35 | 18 | 14 | 2 | 2 | 44 | 83 | 12 | 71 |
| Croatia Crotone | 18 | 10 | 4 | 4 | 34 | 59 | 40 | 19 |
| Evolution-Crusaders | 18 | 10 | 5 | 3 | 33 | 42 | 26 | 16 |
| Dynamo FC | 18 | 10 | 6 | 2 | 32 | 53 | 49 | 4 |
| United Nova Chinooks FC | 18 | 8 | 4 | 6 | 30 | 58 | 26 | 32 |
| SWU Relics | 18 | 9 | 8 | 1 | 28 | 46 | 44 | 2 |
| MAC United | 18 | 7 | 9 | 2 | 23 | 34 | 41 | -7 |
| Glen Rovers YYC | 18 | б | 12 | 0 | 18 | 26 | 54 | -28 |
| FK Beli Orlovi Srbija | 18 | 3 | 15 | 0 | 9 | 24 | 76 | -52 |
| Timberhawks | 18 | 3 | 15 | 0 | 9 | 17 | 74 | -57 |
| Division 4A | GP | W | L | Т | PTS | GF | GA | GD |
| NE United FC Selects | 18 | 14 | 4 | 0 | 42 | 63 | 23 | 40 |
| International FC | 18 | 13 | 4 | 1 | 40 | 53 | 32 | 21 |
| China New Western Motors | 18 | 11 | б | 1 | 34 | 39 | 31 | 8 |
| Calgary Boom Revolution | 18 | 10 | 8 | 0 | 30 | 46 | 32 | 14 |
| Southside Rangers | 18 | 9 | 9 | 0 | 27 | 29 | 25 | 4 |
| Airdrie United 2 | 18 | 6 | 8 | 4 | 22 | 41 | 41 | 0 |
| Avalanche FC2 | 18 | 7 | 10 | 1 | 22 | 39 | 66 | -27 |
| United Nova Spitfire | 18 | 6 | 10 | 2 | 20 | 25 | 35 | -10 |
| Lads Club 4 | 18 | 4 | 12 | 2 | 14 | 25 | 48 | -23 |
| GDC FC | 18 | 4 | 13 | 1 | 13 | 22 | 49 | -27 |
| Division 4B | GP | W | L | Т | PTS | GF | GA | GD |
| Cruzeiro | 16 | 13 | 0 | 3 | 42 | 70 | 11 | 59 |
| Croatia Torcida | 17 | 10 | 3 | 4 | 34 | 45 | 26 | 19 |
| Oromo FC | 18 | 9 | 4 | 5 | 32 | 48 | 24 | 24 |
| Royal Stars FC | 18 | 9 | 6 | 3 | 30 | 36 | 41 | -5 |
| XiFC | 18 | 8 | 5 | 5 | 29 | 49 | 40 | 9 |

| Villains Alumni 2 | | 18 | 8 | (|) 1 | 25 | 46 | 44 | 2 |
|--------------------------|----|----|-----|----|-----|------|-----|-----|-----|
| Eagles | | 17 | 7 | 3 | | 23 | 33 | 33 | 0 |
| Orinoco FC | | 18 | 4 | 1 | | 15 | 25 | 59 | -34 |
| Ismaili Soccer Club | | 18 | 3 | 13 | | 11 | 18 | 59 | -41 |
| Punjab Eagles | | 18 | 3 | 1 | | 9 | | 48 | -33 |
| Division 4C | GP | W | L | Т | PT | -S G | F (| GA | GD |
| Navua FC | 17 | 14 | | 2 | 1 | 43 | 65 | 21 | 44 |
| FC Wizards | 18 | 14 | | 4 | 0 | 42 | 68 | 30 | 38 |
| Cochrane Rangers First | 17 | 10 | I | 4 | 3 | 33 | 51 | 29 | 22 |
| Neighbourhoods United | 18 | 9 | | 6 | 3 | 30 | 53 | 39 | 14 |
| South Boys FC2 | 18 | 9 | I | 7 | 2 | 29 | 50 | 37 | 13 |
| EMFC Spurs | 18 | 6 | 1 | 0 | 2 | 20 | 39 | 43 | -4 |
| Callies Calglen United | 18 | 2 | . 1 | 6 | 0 | 6 | 20 | 73 | -53 |
| DFA FC | 18 | 1 | 1 | 6 | 1 | 4 | 14 | 88 | -74 |
| Division 5A | | GP | W | L | Т | PTS | GF | GA | GD |
| FC KOSOVA | | 18 | 12 | ļ | 5 1 | 37 | 76 | 27 | 49 |
| Pinnacle FC | | 18 | 10 | (| 5 2 | 32 | 30 | 25 | 5 |
| PASS FC Infinity | | 18 | 10 | (| 5 2 | 32 | 33 | 35 | -2 |
| CPA Blues | | 17 | 6 | - | 7 4 | 22 | 40 | 37 | 3 |
| YYC United FC | | 18 | 6 | (| 9 3 | 21 | 32 | 52 | -20 |
| Fooz FC | | 17 | 5 | 1(|) 2 | 17 | 29 | 45 | -16 |
| NE United FC Titans | | 18 | 4 | 1(|) 4 | 16 | 37 | 56 | -19 |
| Division 5B | | GP | W | L | Т | PTS | GF | GA | GD |
| PRIMO FC | | 17 | 15 | 1 | 1 | 46 | 59 | 14 | 45 |
| Yazidi Boy's Team | | 18 | 12 | 4 | 2 | 38 | 79 | 25 | 54 |
| Rangers Athletics | | 18 | 10 | 6 | 2 | 32 | 64 | 35 | 29 |
| MSB United | | 18 | 10 | 6 | 2 | 32 | 69 | 50 | 19 |
| En Fuego FC | | 18 | 7 | 9 | 2 | 23 | 49 | 47 | 2 |
| Tequila SC | | 18 | б | 8 | 4 | 22 | 30 | 45 | -15 |
| Eldorado Kickers B | | 17 | 3 | 13 | 1 | 10 | 35 | 79 | -44 |
| Calgary Fire Soccer Club | | 18 | 1 | 17 | 0 | 3 | 13 | 103 | -90 |

| Division 5C | GP | W | L | Т | PTS | GF | GA | GD |
|---------------------|----|----|----|---|-----|----|----|-----|
| Chile FC | 18 | 14 | 4 | 0 | 42 | 80 | 30 | 50 |
| Greta FC | 18 | 12 | 3 | 3 | 39 | 70 | 31 | 39 |
| RNGX Patriots | 17 | 9 | 5 | 3 | 30 | 50 | 34 | 16 |
| Hot Dawgs FC | 17 | 9 | 7 | 1 | 28 | 56 | 43 | 13 |
| Skyview FC | 18 | б | 10 | 2 | 20 | 39 | 65 | -26 |
| CFC Atletico | 17 | 6 | 10 | 1 | 19 | 27 | 48 | -21 |
| United Nova Nemesis | 17 | 5 | 9 | 3 | 18 | 36 | 52 | -16 |
| Callies Rovers | 18 | 2 | 15 | 1 | 7 | 26 | 81 | -55 |

| Masters Elite | GP | W | L | Т | PTS | GF | GA | GD |
|--------------------------------|----|----|----|---|-----|----|----|-----|
| EMFC Crew | 15 | 14 | 0 | 1 | 43 | 45 | 12 | 33 |
| Lads Club 035A | 15 | 10 | 3 | 2 | 32 | 36 | 19 | 17 |
| Dinosaurs 035 | 15 | 7 | 7 | 1 | 22 | 43 | 30 | 13 |
| Callies 035 | 15 | 4 | 9 | 2 | 14 | 28 | 31 | -3 |
| Rampant Lions | 15 | 3 | 10 | 2 | 11 | 15 | 46 | -31 |
| United Nova Chinooks Elephants | 15 | 2 | 11 | 2 | 8 | 27 | 56 | -29 |

| Masters Premier | GP | W | L | Т | PTS | GF | GA | GD |
|---------------------------------|----|----|----|---|-----|----|----|-----|
| Calgary Ital | 18 | 12 | 4 | 2 | 38 | 45 | 27 | 18 |
| White Eagles 035 | 18 | 10 | 5 | 3 | 33 | 53 | 37 | 16 |
| Eldorado Kickers 035A | 18 | 10 | б | 2 | 32 | 48 | 35 | 13 |
| Chile Masters | 18 | 10 | 6 | 2 | 32 | 43 | 39 | 4 |
| Lads Club 035B | 18 | 9 | 5 | 4 | 31 | 39 | 23 | 16 |
| Airdrie United 035A | 18 | 9 | 8 | 1 | 28 | 36 | 30 | 6 |
| United Nova Chinooks Blackstars | 18 | 6 | 10 | 2 | 20 | 29 | 42 | -13 |
| Lions - Ship & Anchor | 18 | 5 | 11 | 2 | 17 | 33 | 44 | -11 |
| Calgary Boom Legends | 18 | 4 | 11 | 3 | 15 | 27 | 49 | -22 |
| Blue Steele | 18 | 3 | 12 | 3 | 12 | 32 | 59 | -27 |

| Masters 1 | GP | W | L | Т | PTS | GF | GA | GD |
|-----------------------|----|----|----|---|-----|----|----|-----|
| Andinos 035 | 18 | 14 | 3 | 1 | 43 | 64 | 16 | 48 |
| Villains Alumni 035 | 18 | 12 | 4 | 2 | 38 | 51 | 30 | 21 |
| Calgary Storm 035 | 18 | 10 | 4 | 4 | 34 | 52 | 27 | 25 |
| Pisco SC | 18 | 9 | 7 | 2 | 29 | 43 | 38 | 5 |
| Atletico Ogden FC | 18 | 8 | 8 | 2 | 26 | 30 | 34 | -4 |
| Neighbourhoods | 18 | 8 | 8 | 2 | 26 | 35 | 45 | -10 |
| Rangers Athletics 035 | 18 | 8 | 10 | 0 | 24 | 52 | 46 | 6 |
| Cyclones Masters | 18 | 6 | 11 | 1 | 19 | 37 | 39 | -2 |
| Rogues Masters | 18 | 5 | 11 | 2 | 17 | 31 | 56 | -25 |
| Boca Seniors | 18 | 2 | 16 | 0 | 6 | 17 | 81 | -64 |

| Masters 2 | GP | W | L | Т | PTS | GF | GA | GD |
|-----------------------|----|----|----|---|-----|----|----|-----|
| Fusion FC 035 | 18 | 15 | 1 | 2 | 47 | 72 | 23 | 49 |
| Napoli Vecchia Scuola | 18 | 14 | 3 | 1 | 43 | 64 | 22 | 42 |
| Super Eagles 035 | 18 | 12 | 5 | 1 | 37 | 54 | 24 | 30 |
| Neighbourhoods 035 | 18 | 10 | б | 2 | 32 | 52 | 38 | 14 |
| Calgary Gunners 035 | 18 | 8 | 7 | 3 | 27 | 44 | 43 | 1 |
| CFC Dynamos | 18 | 7 | 7 | 4 | 25 | 39 | 44 | -5 |
| Eagles 035 | 18 | 6 | 8 | 4 | 22 | 24 | 35 | -11 |
| Rangers FC 035 | 18 | 6 | 11 | 1 | 19 | 24 | 52 | -28 |
| Sunstone 035 | 18 | 4 | 8 | б | 18 | 31 | 41 | -10 |
| Wolves Soccer Club | 18 | 1 | 14 | 3 | 6 | 31 | 79 | -48 |
| Airdrie United O35B | 18 | 0 | 13 | 5 | 5 | 16 | 50 | -34 |

| Masters 3 | GP | W | L | Т | P | TS | GF | GA | GD |
|---------------------------|----|----|----|-----|---|-----|------|-----|-----|
| FC Calgerona | 18 | 14 | , | 2 | 2 | 44 | 73 | 29 | 44 |
| Punjab United | 18 | 13 | , | 2 | 3 | 42 | 79 | 27 | 52 |
| Cochrane Rangers 035 | 18 | 12 | ļ | 5 | 1 | 37 | 71 | 41 | 30 |
| Eldorado Kickers D | 18 | 9 | ļ | 5 . | 4 | 31 | 69 | 50 | 19 |
| Latin Furia Soccer Club | 18 | 7 | - | 7. | 4 | 25 | 38 | 43 | -5 |
| Calgary VFC 035 | 18 | 7 | 5 | 3 | 3 | 24 | 57 | 53 | 4 |
| Real Calgary FC | 18 | 6 | 1 | 1 | 1 | 19 | 43 | 60 | -17 |
| FC International | 18 | 5 | 1: | 2 | 1 | 16 | 29 | 56 | -27 |
| Croatia Armada | 18 | 5 | 12 | 2 | 1 | 16 | 36 | 68 | -32 |
| The Fighting Peacocks | 18 | 5 | 1: | 2 | 1 | 16 | 38 | 71 | -33 |
| Gino's Drillers | 18 | 4 | 1. | 1 : | 3 | 15 | 28 | 63 | -35 |
| Over 45A | | GP | W | L | Т | PTS | GF | GA | GD |
| Southside Rangers 045A | | 18 | 14 | 2 | 2 | 44 | 1 75 | 24 | 51 |
| United Nova Chinooks 1974 | | 17 | 10 | 4 | 3 | 33 | 3 54 | 36 | 18 |
| Scimitar FC | | 17 | 10 | 5 | 2 | 32 | 2 51 | 24 | 27 |
| Lads Club 045A | | 17 | 8 | 3 | 6 | 30 |) 53 | 18 | 35 |
| Scimitar Blizzards | | 17 | 8 | 5 | 4 | 28 | 3 40 | 23 | 17 |
| Euro Stars 045 | | 15 | 9 | 6 | 0 | 27 | 7 50 | 30 | 20 |
| Lads Club Dacia O45 | | 18 | 6 | 10 | 2 | 20 |) 44 | 50 | -6 |
| Villains Alumni 045 | | 18 | 5 | 9 | 4 | 19 | | 46 | -19 |
| Renegade Hoods | | 18 | 4 | 13 | 1 | 13 | | 71 | -46 |
| Suns FC | | 17 | 0 | 17 | 0 | (|) 10 | 107 | -97 |

| Over 45B | GP | W | L | Т | PTS | GF | GA | GD |
|--------------------------|----|----|----|---|-----|----|----|-----|
| Andinos 045 | 18 | 14 | 2 | 2 | 44 | 63 | 20 | 43 |
| Cochrane Rangers 045 | 18 | 11 | 5 | 2 | 35 | 52 | 25 | 27 |
| Cyclones O45 | 18 | 11 | 5 | 2 | 35 | 36 | 30 | 6 |
| Southside Rangers 045B | 18 | 10 | 7 | 1 | 31 | 38 | 33 | 5 |
| Airdrie United O45B | 18 | 9 | 6 | 3 | 30 | 45 | 23 | 22 |
| Eagles 045 | 18 | 7 | 7 | 4 | 25 | 31 | 22 | 9 |
| Crusaders 045 | 18 | 8 | 9 | 1 | 25 | 28 | 33 | -5 |
| Calgary United Old Bhoys | 18 | 7 | 9 | 2 | 23 | 33 | 41 | -8 |
| Croatia Inter | 18 | 2 | 15 | 1 | 7 | 29 | 80 | -51 |
| Hoods Utd 045 | 18 | 1 | 15 | 2 | 5 | 16 | 64 | -48 |

| Over 45C | GP | W | L | Т | PTS | GF | GA | GD |
|-----------------------|----|----|----|---|-----|----|----|-----|
| Explorers | 16 | 11 | 4 | 1 | 34 | 51 | 28 | 23 |
| Wolf Pack | 16 | 9 | 6 | 1 | 28 | 45 | 45 | 0 |
| CKSC Legend | 16 | 7 | 3 | б | 27 | 46 | 24 | 22 |
| EMFC United | 16 | 8 | 5 | 3 | 27 | 37 | 33 | 4 |
| Calgary VFC | 15 | б | 3 | б | 24 | 48 | 30 | 18 |
| FC Stallions Old Boys | 16 | 5 | 7 | 4 | 19 | 28 | 40 | -12 |
| Fusion FC 045 | 15 | 5 | 8 | 2 | 17 | 27 | 25 | 2 |
| Storm FC 045 | 16 | 3 | 8 | 5 | 14 | 24 | 36 | -12 |
| Airdrie United 045C | 16 | 2 | 12 | 2 | 8 | 22 | 67 | -45 |

| Over 45D | GP | W | L | Т | PTS | GF | GA | GD |
|-----------------------|----|----|----|---|-----|----|----|-----|
| Rangers Royals 045 | 18 | 17 | 1 | 0 | 51 | 77 | 17 | 60 |
| Rangers Athletics 045 | 18 | 10 | 4 | 4 | 34 | 44 | 31 | 13 |
| CJSC 045 | 18 | 11 | 7 | 0 | 33 | 44 | 38 | 6 |
| United Punjab | 18 | 8 | 7 | 3 | 27 | 49 | 37 | 12 |
| Red Devils 045 | 18 | 8 | 8 | 2 | 26 | 51 | 23 | 28 |
| SWU Relics 045 | 18 | 3 | 15 | 0 | 9 | 28 | 84 | -56 |
| Rovers 045 | 18 | 1 | 16 | 1 | 4 | 18 | 81 | -63 |

| Over 55 | GP | W | L | Т | PTS | GF | GA | GD |
|-----------------------|----|----|----|---|-----|----|----|-----|
| Lads Club 055 | 18 | 12 | 5 | 1 | 37 | 42 | 25 | 17 |
| Eurostars 055 | 18 | 10 | 5 | 3 | 33 | 40 | 20 | 20 |
| Southside Rangers 055 | 18 | 8 | б | 4 | 28 | 38 | 31 | 7 |
| Selects 055 | 18 | 7 | 7 | 4 | 25 | 31 | 34 | -3 |
| White Eagles 055 | 18 | 7 | 8 | 3 | 24 | 42 | 45 | -3 |
| Villains Alumni 55 | 18 | 6 | 9 | 3 | 21 | 29 | 42 | -13 |
| Rangers FC 055 | 18 | 3 | 13 | 2 | 11 | 21 | 46 | -25 |

OUTDOOR COED

| Outdoor Coed | GP | W | L | Т | P | TS | GF | GA | GD | F | air Play | / Pts |
|-------------------------------------|-----|----|----|-----|----|----|-----|----|------|------|----------|-----------------------|
| Beercelona | 12 | 9 | | 0 3 | 3 | 30 | 46 | 12 | | 34 | 119 | FP 2nd |
| Claymores FC | 12 | 7 | | 2 3 | 3 | 24 | 36 | 17 | , | 19 | 110 | |
| Ground3 Grinders | 12 | 5 | | 7 (|) | 15 | 26 | 37 | | 11 | 107 | |
| #Footbawlers | 12 | 0 | 1 | 2 (|) | 0 | 12 | 54 | . –. | 42 | 120 | FP 1st |
| COED | | | | | | | | | | | | |
| Competitive | | | GΡ | W | L | Т | PTS | GF | GA | GD | Fair | [.] Play Pts |
| Danny Dichio and The Slippery Pigeo | ons | | 16 | 15 | 1 | 0 | 45 | 84 | 25 | 59 | 173 | FP 2nd |
| Super Sonics | | | 16 | 12 | 2 | 2 | 38 | 89 | 47 | 42 | 164 | |
| Marky Mark and The Funky Bunch | | | 16 | 10 | 5 | 1 | 31 | 89 | 74 | 15 | 150 | |
| U Mad Bro? | | | 16 | 8 | 6 | | 26 | 63 | 56 | 7 | 165 | |
| Ligers | | | 16 | 5 | 9 | | 17 | 58 | 77 | -19 | 154 | |
| Blue Steele | | | 16 | 5 | 10 | | 16 | 71 | 86 | -15 | 184 | FP 1st |
| Timberhawks | | | 16 | 2 | 12 | | 8 | 46 | 84 | -38 | 135 | |
| Skirts and Kilts | | | 16 | 2 | 14 | 0 | 6 | 45 | 96 | -51 | 155 | |
| Intermediate A | | | GP | W | L | Т | PTS | GF | GA | GD | Fair | Play Pts |
| The Call Me Maybes | | | 16 | 13 | 1 | 2 | 41 | 63 | 30 | 33 | 183 | FP 1st |
| Outta Nowhere | | | 16 | 12 | 2 | 2 | 38 | 74 | 31 | 43 | 179 | FP 2nd |
| Locos Amigos | | | 16 | 8 | 6 | 2 | 26 | 70 | 61 | 9 | 149 | |
| Ryenose | | | 16 | 8 | 7 | 1 | 25 | 53 | 57 | -4 | 133 | |
| Onion Baggers | | | 16 | 5 | 8 | 3 | 18 | 51 | 46 | 5 | 156 | |
| Stone Foxes | | | 16 | 5 | 9 | 2 | 17 | 57 | 78 | -21 | 156 | |
| CFC Sabres | | | 16 | 3 | 10 | 3 | 12 | 37 | 50 | -13 | 164 | |
| What the FC | | | 16 | 2 | 13 | 1 | 7 | 26 | 78 | -52 | 133 | |
| Intermediate B | GP | W | L | Т | P | ΓS | GF | GA | GD | | Fair F | Play Pts |
| Shoot It Straight | 16 | 14 | | 1 1 | | 43 | 82 | 45 | | 37 ^ | 174 | |
| Beastmode | 16 | 11 | Į | 5 C |) | 33 | 91 | 62 | 2 | 29 - | 181 | FP tied |
| Timberhawks 2 | 16 | 9 | - | 7 C |) | 27 | 54 | 65 | - | 11 1 | 150 | |
| Cheatos | 16 | 6 | (| 5 Z | ļ | 22 | 58 | 56 | | 2 ^ | 177 | |
| Renegades | 16 | 7 | (| 9 (|) | 21 | 53 | 65 | - | 12 - | 181 | FP tied |
| Notorious F.U.N. | 16 | 5 | (| 9 2 | 2 | 17 | 68 | 63 | | 5 ^ | 153 | |
| Fresh Meat | 16 | 4 | 1(| |) | 14 | 62 | 82 | -2 | 20 ^ | 175 | |
| Turbo Turtles | 16 | 3 | 12 | | | 10 | 59 | 89 | | | 157 | |

| Intermediate C | GP | W | L | Т | PTS | GF | GA | GD | Fair | Play Pts |
|----------------------|----|----|----|---|-----|----|----|-----|------|----------|
| Rompe Palle | 16 | 12 | 3 | 1 | 37 | 69 | 45 | 24 | 160 | |
| QaPla | 16 | 11 | 4 | 1 | 34 | 82 | 61 | 21 | 145 | |
| Prestige World Wide | 16 | 11 | 5 | 0 | 33 | 76 | 52 | 24 | 139 | |
| Jimmy Kick-its | 16 | 11 | 5 | 0 | 33 | 59 | 51 | 8 | 147 | |
| Goalschlager | 16 | 8 | 7 | 1 | 25 | 65 | 67 | -2 | 157 | |
| Wolfpack | 16 | 7 | 7 | 2 | 23 | 66 | 56 | 10 | 149 | |
| Kensington Wednesday | 16 | 5 | 8 | 3 | 18 | 49 | 57 | -8 | 176 | |
| CSC United | 16 | 4 | 10 | 2 | 14 | 46 | 63 | -17 | 178 | FP 2nd |
| Team Tuna | 16 | 4 | 12 | 0 | 12 | 46 | 73 | -27 | 187 | FP 1st |
| Alberta Beef | 16 | 1 | 13 | 2 | 5 | 46 | 79 | -33 | 160 | |

| Recreational | GP | W | L | Т | PTS | GF | GA | GD | Fair | Play Pts |
|---------------------|----|----|----|---|-----|-----|----|-----|------|----------|
| Moose Knuckles | 16 | 14 | 1 | 1 | 43 | 98 | 47 | 51 | 184 | FP 2nd |
| Hangover United | 16 | 12 | 3 | 1 | 37 | 101 | 61 | 40 | 183 | |
| Tokidoki | 16 | 11 | 4 | 1 | 34 | 60 | 40 | 20 | 162 | |
| Tripods | 16 | 9 | 3 | 4 | 31 | 70 | 57 | 13 | 175 | |
| Domestic House Cats | 16 | 9 | б | 1 | 28 | 70 | 62 | 8 | 186 | FP 1st |
| MUSC Saints | 16 | 8 | б | 2 | 26 | 58 | 54 | 4 | 163 | |
| Retro Blitz | 16 | 7 | 8 | 1 | 22 | 60 | 55 | 5 | 174 | |
| Real Hotspur | 16 | 4 | 11 | 1 | 13 | 48 | 85 | -37 | 137 | |
| Crushenbru | 16 | 4 | 12 | 0 | 12 | 58 | 83 | -25 | 159 | |
| FSU | 16 | 1 | 12 | 3 | б | 41 | 68 | -27 | 175 | |
| Octosharks | 16 | 1 | 14 | 1 | 4 | 41 | 93 | -52 | 162 | |

| Ultra Recreational | GP | W | L | Т | PTS | GF | GA | GD | Fair | Play Pts |
|------------------------|----|----|----|---|-----|----|----|-----|------|----------|
| Young and the Rested | 16 | 10 | 3 | 3 | 33 | 47 | 30 | 17 | 172 | |
| Knobs and Knockers | 16 | 9 | 5 | 2 | 29 | 58 | 48 | 10 | 184 | |
| Rabid Salamanders | 16 | 8 | 5 | 3 | 27 | 68 | 53 | 15 | 190 | FP 1st |
| Rat Pack | 16 | 8 | 5 | 3 | 27 | 67 | 51 | 16 | 178 | |
| Football Club Sandwich | 16 | 7 | б | 3 | 24 | 51 | 50 | 1 | 182 | |
| Tigerball Z | 16 | 6 | 10 | 0 | 18 | 49 | 55 | -6 | 187 | FP 2nd |
| Dregs | 16 | 5 | 10 | 1 | 16 | 50 | 79 | -29 | 182 | |
| MUSC Rabble | 16 | 3 | 12 | 1 | 10 | 35 | 59 | -24 | 144 | |

COED FAIRPLAY AWARDS

| Outdoor | Fair Play Pts | |
|---------------------------------------|---------------|---------|
| #Footbawlers | 120 FP 1st | |
| Beercelona | 119 FP 2nd | |
| | | |
| Competitive | Fair Play F | Yts |
| Blue Steele | 184 | FP 1st |
| Danny Dichio and The Slippery Pigeons | 173 | FP 2nd |
| | | |
| Intermediate A | Fair Play Pts | |
| The Call Me Maybes | 183 | FP 1st |
| Outta Nowhere | 179 | FP 2nd |
| | | |
| Intermediate B | Fair Play Pts | |
| Beastmode | 181 FP TIED | |
| Renegades | 181 | FP tied |
| | | |
| Intermediate C | Fair Play Pts | |
| Team Tuna | 187 | FP 1st |
| CSC United | 178 | FP 2nd |
| | | |
| Recreational | Fair Play Pts | |
| Domestic House Cats | 186 | FP 1st |
| Moose Knuckles | 184 | FP 2nd |
| | | |
| Ultra Recreational | Fair Play Pts | |
| Rabid Salamanders | 190 FP 1st | _ |
| Tigerball Z | 187 FP 2nd | |
| | | |

INDOOR 2019-2020

MEN'S BOARDED

| MAJOR | W | / | L | Т | GP | Points | GF | GA | FP Points | Win % | FP Po | oints/Game |
|---------------------|----|---|----|----|------|--------|----|----|-----------|-------|-------|------------|
| Callies Major | 11 | | 1 | 2 | 14 | 35 | 71 | 31 | 158 | 0.79 | | 11.29 |
| Dinosaurs Major | 10 |) | 1 | 2 | 13 | 32 | 68 | 27 | 150 | 0.77 | | 11.54 |
| PASS FC | 7 | ' | 3 | 4 | 14 | 25 | 46 | 41 | 131 | 0.50 | | 9.36 |
| Rangers Sportif FC | 7 | , | 4 | 3 | 14 | 24 | 49 | 37 | 135 | 0.50 | | 9.64 |
| Lads Club United | 4 | - | 7 | 3 | 14 | 15 | 39 | 48 | 132 | 0.29 | | 9.4 |
| CJSC Azzurri | 3 | : | 8 | 2 | 13 | 11 | 29 | 54 | 96 | 0.23 | | 7.3 |
| Villains Elite FC | 1 | | 9 | 4 | 14 | 7 | 27 | 58 | 120 | 0.07 | | 8.5 |
| FC Albania | 1 | | 11 | 2 | 14 | 5 | 33 | 66 | 110 | 0.07 | | 7.8 |
| PREMIER | W | L | Т | GP | Poin | ts (| θF | GA | FP Points | Win % | FP Pc | oints/Game |
| EMFC Boom | 11 | 1 | 2 | 14 | 3 | 35 7 | 77 | 42 | 128 | 0.79 | | 9.14 |
| EMFC Crew | 6 | б | 2 | 14 | 2 | 20 5 | 53 | 54 | 115 | 0.43 | | 8.2 |
| United Nova FC | 6 | б | 3 | 15 | 2 | 21 ! | 53 | 54 | 127 | 0.40 | | 8.4 |
| Storm FC | 6 | б | 3 | 15 | 2 | 21 ! | 51 | 58 | 125 | 0.40 | | 8.3 |
| PASS FC United | 3 | б | 5 | 14 | 1 | 4 4 | 43 | 52 | 119 | 0.21 | | 8.5 |
| Hoods FC1 | 2 | 9 | 3 | 14 | | 9 4 | 19 | 66 | 132 | 0.14 | | 9.4 |
| DIVISION 1 | | | W | | L | Т | | GP | Points | GF | GA | FP Points |
| Calgary Inter FC | | | 13 | | 3 | 2 | | 18 | 41 | 91 | 61 | 14 |
| Croatia Dinamo | | | 12 | | 4 | 2 | | 18 | 38 | 70 | 51 | 14 |
| Callies United | | | 9 | | 4 | 5 | | 18 | 32 | 68 | 50 | 16 |
| Lads Club 2 | | | 8 | | 7 | 3 | | 18 | 27 | 58 | 61 | 16 |
| Dynamo FC | | | 4 | | 9 | 5 | | 18 | 17 | 56 | 73 | 19 |
| PASS FC Goats | | | 4 | 1 | 1 | 3 | | 18 | 15 | 50 | 57 | 15 |
| United Nova Phoenix | | | 1 | 1 | 3 | 4 | | 18 | 7 | 38 | 78 | 14 |

| DIVISION 2 | W | L | Т | GP | Points | GF | GA | FP Points |
|---------------------------|----|----|---|----|--------|----|----|-----------|
| NE United FC Selects | 16 | 1 | 1 | 18 | 49 | 91 | 35 | 148 |
| MAC United | 11 | 6 | 1 | 18 | 34 | 82 | 48 | 177 |
| Airdrie United 1 | 9 | 6 | 3 | 18 | 30 | 65 | 50 | 170 |
| Rangers FC U35 | 9 | 7 | 2 | 18 | 29 | 87 | 95 | 167 |
| Rogues | 9 | 7 | 2 | 18 | 29 | 65 | 48 | 158 |
| CFC Raiders | 9 | 8 | 1 | 18 | 28 | 70 | 61 | 174 |
| Avalanche FC1 | 8 | 7 | 3 | 18 | 27 | 53 | 44 | 160 |
| United Nova Vega Chinooks | 5 | 12 | 1 | 18 | 16 | 54 | 86 | 154 |
| Lads Club 3 | 4 | 13 | 1 | 18 | 13 | 43 | 81 | 158 |
| Centurions FC | 2 | 15 | 1 | 18 | 7 | 33 | 95 | 161 |

| PASS FC Infinity 12 3 2 17 38 59 48 140 0.71 8.24 Cruzeiro 11 6 0 17 33 82 50 148 0.65 8.71 Torcida FC 10 5 2 17 32 73 46 163 0.59 9.59 | DIVISION 3 | W | L | Т | GP | Pc | pints | GF | GA | FP P | oints | Win % | FF | Points/ | Game |
|---|-------------------------|----|----|---|----|----|-------|-----|----|-------|-------|-------|---------|---------|-------|
| PASS FC Infinity 12 3 2 17 38 59 48 140 0.71 8.24 Cruzeiro 11 6 0 17 33 82 50 148 0.65 8.71 Torcida FC 10 5 2 17 32 73 46 163 0.59 9.59 EMFC Spurs 9 5 3 17 32 73 45 133 0.9 18 17 66 79 189 0.28 10.50 Royal Stars FC 5 11 2 18 17 66 71 163 0.11 9.66 Meighbourhoods United 2 14 1 17 7 38 87 143 0.12 7.83 Division 4A W L T P P 8 17 0.56 8.72 EMFC Blue Devils 15 0 3 18 32 73 43 <th>Chile FC</th> <th>14</th> <th>4</th> <th>0</th> <th>18</th> <th></th> <th>42</th> <th>94</th> <th>45</th> <th></th> <th>125</th> <th>0.78</th> <th></th> <th></th> <th>6.94</th> | Chile FC | 14 | 4 | 0 | 18 | | 42 | 94 | 45 | | 125 | 0.78 | | | 6.94 |
| Cruzeiro 11 6 0 17 33 82 50 148 0.65 8.71 Torcida FC 10 5 2 17 32 73 46 163 0.59 9.59 EMFC Spurs 9 5 3 17 26 61 53 129 0.47 7.59 Royal Stars FC 5 11 2 18 17 26 61 53 129 0.47 7.59 Royal Stars FC 5 13 0 18 15 47 91 141 0.28 7.83 Neighbourhoods United 2 10 6 18 12 45 71 163 0.11 9.06 Timberhawks 1 17 7 38 75 143 0.12 8.78 Calgary Boom Revolution 12 7 0 19 36 55 20.44 0.53 10.74 Avalanche FC | | 12 | | | | | | 59 | | | | | | | |
| EMFC Spurs 9 5 3 17 30 52 47 155 0.53 9.12 FPF 8 7 2 17 26 61 53 129 0.47 7.59 Royal Stars FC 5 11 2 18 15 47 91 141 0.28 7.83 Reighbourhoods United 2 10 6 18 12 45 71 163 0.11 9.06 Timberhawks 2 14 1 17 7 38 87 143 0.12 8.41 DIVISION 4A W L T R Point GF GA FP Points/Game EMFC Blue Devils 15 0 3 18 48 10 36 158 0.83 10.74 Avalanche FC2 10 5 3 18 32 73 43 157 0.56 8.72 En Fugo FC 9 4 5 18 32 73 43 148 0.44 <td< th=""><th></th><th>11</th><th>б</th><th>0</th><th>17</th><th></th><th>33</th><th>82</th><th>50</th><th></th><th>148</th><th>0.65</th><th></th><th></th><th>8.71</th></td<> | | 11 | б | 0 | 17 | | 33 | 82 | 50 | | 148 | 0.65 | | | 8.71 |
| FPF 8 7 2 17 26 61 53 129 0.47 7.59 Royal Stars FC 5 11 2 18 17 66 79 189 0.28 10.50 FC Wizards 5 13 0 18 15 47 91 141 0.28 7.83 Neighbourhoods United 2 10 6 18 12 45 71 163 0.11 9.64 Timberhawks 2 14 1 17 7 38 87 143 0.12 8.41 DIVISION 4A W L T R P Pints R Pints/Game EMFC Blue Devils 15 0.7 3 18 30 79 58 157 0.56 8.72 En Fuego FC 9 6 3 18 30 63 45 162 0.50 9.00 NE United FC Titans 8 5 5 18 30 63 145 0.28 8.72 | Torcida FC | 10 | 5 | 2 | 17 | | 32 | 73 | 46 | | 163 | 0.59 | | | 9.59 |
| Royal Stars FC 5 11 2 18 17 66 79 189 0.28 10.50 FC Wizards 5 13 0 18 15 47 91 141 0.28 7.83 Neighbourhoods United 2 10 6 18 12 45 71 163 0.11 9.06 Timberhawks 2 14 1 17 7 38 87 143 0.12 8.41 DIVISION 4A W L T P Point GF GA FP Win Points/Game EMFC Blue Devils 15 0 3 18 48 10 36 157 0.56 8.72 En Fuego FC 9 63 18 32 73 43 154 0.50 8.56 XIFC 9 63 18 32 73 43 144 0.44 8.22 Callaies Rovers 6 <th>EMFC Spurs</th> <th>9</th> <th>5</th> <th>3</th> <th>17</th> <th></th> <th>30</th> <th>52</th> <th>47</th> <th></th> <th>155</th> <th>0.53</th> <th></th> <th></th> <th>9.12</th> | EMFC Spurs | 9 | 5 | 3 | 17 | | 30 | 52 | 47 | | 155 | 0.53 | | | 9.12 |
| FC Wizards 5 13 0 18 15 47 91 141 0.28 7.83 Neighbourhoods United 2 10 6 18 12 45 71 163 0.11 906 Timberhawks 2 14 1 17 7 38 87 143 0.12 841 DIVISION 4A W L T 6 Point 6F Point Points 87 Points 87 EMFC Blue Devils 15 0 3 18 33 79 58 155 204 0.63 10.74 Avalanche FC2 10 5 3 18 33 79 58 155 204 0.63 10.74 Avalanche FC2 10 5 18 23 73 43 154 0.43 10.03 8.72 En tego FC 9 4 5 18 29 45 38 148 0.44 0.43 8.22 Callies Rovers 6 12 0 <th< th=""><th>FPF</th><th>8</th><th>7</th><th>2</th><th>17</th><th>•</th><th>26</th><th>61</th><th>53</th><th></th><th>129</th><th>0.47</th><th></th><th></th><th>7.59</th></th<> | FPF | 8 | 7 | 2 | 17 | • | 26 | 61 | 53 | | 129 | 0.47 | | | 7.59 |
| Neighbourhoods United 2 10 6 18 12 45 71 163 0.11 9.06 Timberhawks 2 14 1 17 7 38 87 143 0.12 8.41 DIVISION 4A W L T 6 Point 6 A Points % Points/Game EMFC Blue Devils 15 .0 3 .18 .33 79 58 155 .204 0.63 10.74 Avalanche FC2 10 5 3 18 .33 79 58 155 .050 .8.72 En Fuego FC 9 6 3 18 .30 63 .45 162 0.50 .9.00 NE United FC Titans 8 .5 18 .20 .43 .148 .033 .110.0 .3 .8.89 United Nova Spitfire 6 .12 0 .18 .18 .50 .71 .160 | Royal Stars FC | 5 | 11 | 2 | 18 | | 17 | 66 | 79 | | 189 | 0.28 | | | 10.50 |
| Timberhawks 2 1 1 1 7 38 87 143 0.12 8.41 DIVISION 4A W L T 6 Point 6F A FP Win FP EMFC Blue Devils 15 0 3 18 48 10 36 158 0.83 8.78 Calgary Boom Revolution 12 7 0 19 36 59 55 2.04 0.63 10.74 Avalanche FC2 10 5 18 32 73 43 154 0.50 8.72 En Fuego FC 9 4 5 18 32 73 43 154 0.50 8.56 XiFC 9 6 3 18 30 63 45 162 0.50 8.56 Vilted Nova Spitfire 6 12 0 18 18 50 78 143 0.40 9.33 11.00 < | FC Wizards | 5 | 13 | 0 | 18 | | 15 | 47 | 91 | | 141 | 0.28 | | | 7.83 |
| DIVISION 4A W L T G Point GF GA FP Win FP EMFC Blue Devils 15 0 3 18 48 10 36 158 0.83 8.78 Calgary Boom Revolution 12 7 0 19 36 59 55 204 0.63 10.74 Avalanche FC2 10 5 3 18 33 79 58 157 0.56 8.72 En Fuego FC 9 4 5 18 30 63 45 162 0.50 9.00 NE United FC Titans 8 5 5 18 29 45 38 148 0.44 8.22 Callies Rovers 6 12 0 18 18 69 71 160 0.33 8.89 United Nova Spitfire 6 8 5 19 23 64 59 149 0.23 7.84 | Neighbourhoods United | 2 | 10 | 6 | 18 | | 12 | 45 | 71 | | 163 | 0.11 | | | 9.06 |
| F s Points % Points/Geme EMFC Blue Devils 15 0 3 18 48 10 3 188 8 Calgary Boom Revolution 12 7 0 19 36 59 55 204 0.63 10.74 Avalanche FC2 10 5 18 32 73 43 154 0.50 8.72 En Fuego FC 9 4 5 18 32 73 43 154 0.50 8.56 XiFC 9 6 3 18 30 63 45 162 0.50 9.00 NE United FC Titans 8 5 18 29 45 38 148 0.40 0.33 8.89 United Nova Spitfire 6 12 0 18 169 78 11.00 Yazidi Boys Team 6 12 18 28 13 169 0.06 \$7.93 | Timberhawks | 2 | 14 | 1 | 17 | | 7 | 38 | 87 | | 143 | 0.12 | | | 8.41 |
| F s Points % Points/Geme EMFC Blue Devils 15 0 3 18 48 10 3 188 8 Calgary Boom Revolution 12 7 0 19 36 59 55 204 0.63 10.74 Avalanche FC2 10 5 18 32 73 43 154 0.50 8.72 En Fuego FC 9 4 5 18 32 73 43 154 0.50 8.56 XiFC 9 6 3 18 30 63 45 162 0.50 9.00 NE United FC Titans 8 5 18 29 45 38 148 0.40 0.33 8.89 United Nova Spitfire 6 12 0 18 169 78 11.00 Yazidi Boys Team 6 12 18 28 13 169 0.06 \$7.93 | | | | _ | - | | | ~ . | | | | | | | |
| EMFC Blue Devils 15 0 3 18 48 10 36 158 0.83 8.78 Calgary Boom Revolution 12 7 0 19 36 59 55 204 0.63 10.74 Avalanche FC2 10 5 3 18 33 79 58 157 0.56 8.72 En Fuego FC 9 4 5 18 32 73 43 154 0.50 8.56 XiFC 9 6 3 18 30 63 45 162 0.50 9.00 NE United FC Titans 8 5 5 18 29 45 38 148 0.44 8.22 Callies Rovers 6 12 0 18 18 50 78 198 0.33 11.00 Yazidi Boys Team 6 8 5 19 23 64 59 149 0.32 7.84 | DIVISION 4A | VV | L | I | | | GF | GA | C | | | | ointe/ | | |
| Calgary Boom Revolution 12 7 0 19 36 59 55 204 0.63 10.74 Avalanche FC2 10 5 18 33 79 58 1157 0.56 8.72 En Fuego FC 9 4 5 18 32 73 43 114 0.50 8.56 XiFC 9 6 3 18 30 63 45 162 0.50 9.00 NE United FC Titans 8 5 5 18 29 45 38 148 0.44 8.22 Callies Rovers 6 12 0 18 18 69 71 160 0.33 11.00 Yazidi Boys Team 6 8 5 19 23 64 59 149 0.32 7.84 Chestermere United 5 11 2 18 13 169 0.06 9.39 Mavericks 1 <t></t> | EMEC Blue Devils | 15 | 0 | 3 | | | 10 | 36 | Г | | | | JIIIIS/ | | |
| Avalanche FC2 10 5 3 18 33 79 58 157 0.56 8.72 En Fuego FC 9 4 5 18 32 73 43 154 0.50 8.56 XiFC 9 6 3 18 30 63 45 162 0.50 9.00 NE United FC Titans 8 5 5 18 29 45 38 148 0.44 8.22 Callies Rovers 6 12 0 18 18 69 71 160 0.33 8.89 United Nova Spitfire 6 12 0 18 18 50 78 198 0.33 11.00 Yazidi Boys Team 6 8 5 19 23 64 59 149 0.32 7.84 Chestermere United 5 11 2 18 3 28 13 169 0.06 9.39 Mavericks L T GP Points GF GA FP Points< | | 10 | 0 | U | 10 | 10 | | 00 | | 100 | 0.00 | | | 0.70 | |
| En Fuego FC 9 4 5 18 32 73 43 154 0.50 8.56 XIFC 9 6 3 18 30 63 45 162 0.50 9.00 NE United FC Titans 8 5 5 18 29 45 38 148 0.44 8.22 Callies Rovers 6 12 0 18 18 69 71 160 0.33 8.89 United Nova Spitfire 6 12 0 18 18 50 78 198 0.33 11.00 Yazidi Boys Team 6 8 5 19 23 64 59 149 0.32 7.84 Chestermere United 5 11 2 18 17 44 68 157 0.28 8.72 Calgary Foothills 1 7 0 18 3 169 0.06 9.39 Mavericks 1 7 9 2 18 44 79 45 149 F | Calgary Boom Revolution | 12 | 7 | 0 | 19 | 36 | 59 | 55 | | 204 | 0.63 | | | 10.74 | |
| NiFC 9 6 3 18 30 63 45 162 0.50 9.00 NE United FC Titans 8 5 18 29 45 38 148 0.44 8.22 Callies Rovers 6 12 0 18 18 69 71 160 0.33 8.89 United Nova Spitfire 6 12 0 18 18 50 78 198 0.33 11.00 Yazidi Boys Team 6 8 5 19 23 64 59 149 0.32 7.84 Chestermere United 5 11 2 18 3 28 13 169 0.06 9.39 Calgary Foothills 1 17 0 18 3 28 13 169 0.06 9.39 Acces FC 15 2 1 18 440 79 3 149 Villains Alumni 2 12 <t></t> | | | | | | | | | | | | | | | |
| NE United FC Titans 8 5 18 29 45 38 148 0.44 8.22 Callies Rovers 6 12 0 18 18 69 71 160 0.33 8.89 United Nova Spitfire 6 12 0 18 18 50 78 198 0.33 11.00 Yazidi Boys Team 6 8 5 19 23 64 59 149 0.32 7.84 Chestermere United Excelsior 5 11 2 18 3 28 13 169 0.06 9.39 Calgary Foothills Mavericks 1 17 0 18 3 28 13 169 0.06 9.39 Acces FC 1 17 0 18 3 28 13 169 0.06 GA FP VIISION 4B 11 17 2 18 38 46 79 34 159 FC Kosova 14 2 2 18 36 59 36 201 <th>•</th> <th></th> <th>4</th> <th></th> | • | | 4 | | | | | | | | | | | | |
| Callies Rovers 6 12 0 18 18 69 71 160 0.33 889 United Nova Spitfire 6 12 0 18 18 50 78 198 0.33 11.00 Yazidi Boys Team 6 8 5 19 23 64 59 149 0.32 7.84 Chestermere United Excelsior 5 11 2 18 17 44 68 157 0.28 8.72 Calgary Foothills Mavericks 1 7 0 18 3 28 13 169 0.06 9.39 Mavericks 1 7 0 18 3 28 13 169 0.06 9.39 Mavericks 1 7 0 18 3 28 13 169 0.06 9.39 Kaces FC 15 2 1 18 46 79 34 159 FC Kosova 14 2 2 18 35 74 48 170 | | | | | | | | | | | | | | | |
| United Nova Spitfire 6 12 0 18 18 50 78 198 0.33 11.00 Yazidi Boys Team 6 8 5 19 23 64 59 149 0.32 7.84 Chestermere United Excelsior 5 11 2 18 17 44 68 157 0.28 8.72 Calgary Foothills Mavericks 1 17 0 18 3 28 13 169 0.06 9.39 Mavericks 1 7 0 18 3 28 13 169 0.06 9.39 Mavericks 1 7 0 18 3 28 13 169 0.06 9.39 Mavericks 1 7 0 18 3 28 13 169 0.06 9.39 Mavericks 11 17 Q Prints GF Points GF GA FP Points GF 13 2 18 34 39 36 201 | | | | | | | | | | | | | | | |
| Yazidi Boys Team 6 8 5 19 23 64 59 149 0.32 7.84 Chestermere United Excelsior 5 11 2 18 17 44 68 157 0.28 8.72 Calgary Foothills Mavericks 1 17 0 18 3 28 13 169 0.06 9.39 Mavericks 1 17 0 18 3 28 13 169 0.06 9.39 Mavericks 1 17 0 18 3 28 13 169 0.06 9.39 Mavericks 1 17 0 18 3 28 13 169 0.06 9.39 Mavericks 1 17 Q 28 13 169 0.06 9.39 Mavericks 11 2 1 18 46 79 34 159 Acces FC 15 2 1 18 36 59 36 201 Greta FC 11 5 | | | | | | | | | | | | | | | |
| Chestermere United Excelsior 5 11 2 18 17 44 68 157 0.28 8.72 Calgary Foothills Mavericks 1 17 0 18 3 28 13 169 0.06 9.39 Mavericks 1 17 0 18 3 28 13 169 0.06 9.39 Mavericks 1 17 0 18 3 28 13 169 0.06 9.39 Mavericks W L T GP Points GF GA FP Points 46 79 34 159 14 2 18 446 79 34 159 FC Kosova 14 2 2 18 345 59 36 201 Greta FC 11 5 2 18 35 74 48 170 Pinnacle FC 8 8 2 18 23 26 57 156 Glagary Inter FC Mary Chaldean 7 9 2 | • | | | | | | | | | | | | | | |
| Excelsior Calgary Foothills 1 17 0 18 3 28 13 169 0.06 9.39 Mavericks 1 17 0 18 3 28 13 169 0.06 9.39 DIVISION 4B W L T GP Points GF GA FP Aces FC 15 2 1 18 46 79 34 159 FC Kosova 14 2 2 18 444 79 45 149 Villains Alumni 2 12 4 2 18 335 74 48 170 Greta FC 11 5 2 18 355 74 48 170 Pinnacle FC 8 8 2 18 26 52 58 176 Galgary Inter FC Mary Chaldean 7 9 2 18 23 66 57 156 Ismaili Soccer Club 6 11 1 18 19 56 61 162 | | | | | | | | | | | | | | | |
| Mavericks 1 DIVISION 4B W L T GP Points GF GA FP Points Aces FC 15 2 1 18 46 79 34 159 FC Kosova 14 2 2 18 444 79 45 149 Villains Alumni 2 12 4 2 18 38 59 36 201 Greta FC 11 5 2 18 355 74 48 170 Pinnacle FC 8 8 2 18 23 66 57 156 Calgary Inter FC Mary Chaldean 7 9 2 18 23 66 57 156 Ismaili Soccer Club 6 11 1 18 19 56 61 162 Airdrie United 2 3 13 2 18 11 34 72 174 | | 5 | | 2 | 18 | 17 | 44 | 68 | | 157 | 0.28 | | | 8.72 | |
| Aces FC152118467934159FC Kosova142218447945149Villains Alumni 2124218385936201Greta FC115218357448170Pinnacle FC88218265258176Calgary Inter FC Mary Chaldean79218195661162Ismaili Soccer Club611118195661162Airdrie United 2313218113472174 | | 1 | 17 | 0 | 18 | 3 | 28 | | | 169 | 0.06 | | | 9.39 | |
| FC Kosova142218447945149Villains Alumni 2124218385936201Greta FC115218357448170Pinnacle FC88218265258176Calgary Inter FC Mary Chaldean79218236657156Ismaili Soccer Club611118195661162Airdrie United 2313218113472174 | DIVISION 4B | | W | | L | | Т | GP | Po | oints | GI | Ξ | GA | | - |
| Villains Alumni 2124218385936201Greta FC115218357448170Pinnacle FC88218265258176Calgary Inter FC Mary Chaldean79218236657156Ismaili Soccer Club611118195661162Airdrie United 2313218113472174 | Aces FC | | 15 | | 2 | | 1 | 18 | | 46 | 79 |) | 34 | 159 | |
| Greta FC115218357448170Pinnacle FC88218265258176Calgary Inter FC Mary Chaldean79218236657156Ismaili Soccer Club611118195661162Airdrie United 2313218113472174 | FC Kosova | | 14 | | 2 | | 2 | 18 | | 44 | 79 | 9 | 45 | 149 | |
| Pinnacle FC88218265258176Calgary Inter FC Mary Chaldean79218236657156Ismaili Soccer Club611118195661162Airdrie United 2313218114285208United Nova Nemesis313218113472174 | Villains Alumni 2 | | 12 | | 4 | | 2 | 18 | | 38 | 59 |) | 36 | 201 | |
| Calgary Inter FC Mary Chaldean79218236657156Ismaili Soccer Club611118195661162Airdrie United 2313218114285208United Nova Nemesis313218113472174 | Greta FC | | 11 | | 5 | | 2 | 18 | | 35 | 74 | 1 | 48 | 170 | |
| ChaldeanIsmaili Soccer Club611118195661162Airdrie United 2313218114285208United Nova Nemesis313218113472174 | Pinnacle FC | | 8 | | 8 | | 2 | 18 | | 26 | 52 | 2 | 58 | 176 | |
| Airdrie United 2313218114285208United Nova Nemesis313218113472174 | Chaldean | | | | | | | | | | | | | | |
| United Nova Nemesis 3 13 2 18 11 34 72 174 | | | | | | | | | | | | | | | |
| | | | | | | | | | | | | | | | |
| Fooz FC 2 14 2 18 8 32 77 151 | | | | | | | | | | | | | | | |
| | Fooz FC | | 2 | | 14 | | 2 | 18 | | 8 | 32 | 2 | 77 | 151 | _ |

** No win percentage, the season was 2 games shorter but everyone played 18 games** $% \left({{{\rm{B}}} \right) = {{\rm{B}}} \right)$

| MASTER'S PREMIER | W | L | Т | GP | Points | GF | GA | FP |
|-----------------------|----|----|---|----|--------|-----|----|--------|
| | | | | | | | | Points |
| FCR | 15 | 3 | 0 | 18 | 45 | 120 | 55 | 155 |
| Eldorado Kickers 035A | 14 | 1 | 3 | 18 | 45 | 69 | 33 | 187 |
| Calgary Ital | 13 | 2 | 3 | 18 | 42 | 70 | 39 | 153 |
| Andinos 035 | 8 | 8 | 2 | 18 | 26 | 63 | 67 | 145 |
| United Nova Chinooks | 7 | 7 | 4 | 18 | 25 | 33 | 43 | 165 |
| Blackstars | | | | | | | | |
| Calgary Storm 035 | 6 | 10 | 2 | 18 | 20 | 55 | 61 | 161 |
| Fusion FC 035 | 5 | 10 | 3 | 18 | 18 | 60 | 67 | 142 |
| Chile | 5 | 12 | 1 | 18 | 16 | 47 | 79 | 182 |
| Neighbourhoods | 4 | 10 | 4 | 18 | 16 | 59 | 75 | 187 |
| Blue Steele | 1 | 15 | 2 | 18 | 5 | 37 | 94 | 192 |

** No win percentage needed as full season was completed**

| MASTER'S | W | L | Т | GP | Points | GF | GA | FP | Win | D | FP |
|---------------------------|------|----|----|----|--------|----|----|--------|------|--------|--------------|
| DIVISION 1 | | | | | | | | Points | % | Points | /Game |
| FC Albania 035 | 13 | 3 | 2 | 18 | 41 | 68 | 46 | 155 | 0.72 | | 8.61 |
| Rangers Athletics 035 | 12 | 5 | 1 | 18 | 37 | 78 | 50 | 178 | 0.67 | | 9.89 |
| Punjab United | 11 | 4 | 3 | 18 | 36 | 74 | 39 | 167 | 0.61 | | 9.28 |
| Tequila SC | 11 | 4 | 3 | 18 | 36 | 67 | 41 | 138 | 0.61 | | 7.67 |
| Calgary Boom Legends | 11 | 6 | 1 | 18 | 34 | 65 | 33 | 150 | 0.61 | | 8.33 |
| Rogues Masters | 8 | 9 | 2 | 19 | 26 | 52 | 73 | 179 | 0.42 | | 9.42 |
| Neighbourhoods 035 | 6 | 9 | 3 | 18 | 21 | 47 | 51 | 167 | 0.33 | | 9.28 |
| Calgary Gunners 035 | 6 | 10 | 2 | 18 | 20 | 50 | 70 | 158 | 0.33 | | 8.78 |
| Atletico Ogden FC | 4 | 11 | 3 | 18 | 15 | 41 | 51 | 159 | 0.22 | | 8.83 |
| CFC Dynamos | 3 | 11 | 4 | 18 | 13 | 50 | 87 | 158 | 0.17 | | 8.78 |
| Eldorado Kickers D | 2 | 15 | 2 | 19 | 8 | 34 | 85 | 202 | 0.11 | | 10.63 |
| | | | | | | | | | | | |
| MASTER'S 045A | | | W | l | - | Т | GP | Points | GF | GA | FP Points |
| Southside Rangers | 045A | | 12 | 2 | 2 | 0 | 14 | 36 | 93 | 41 | 129 |
| Lads Club Dacia O4 | 45B | | 8 | Z | 1 | 1 | 14 | 25 | 54 | 36 | 127 |
| Euro Stars 045 | | | 6 | Z | 1 | 4 | 14 | 22 | 63 | 60 | 120 |
| Scimitar Blizzards | | | 6 | Ę | 5 | 3 | 14 | 21 | 41 | 39 | 154 |
| United Nova Chino 1974 | oks | | 3 | 3 | | 2 | 14 | 11 | 39 | 61 | 121 |
| Explorers | | | 0 | 12 | 2 | 2 | 14 | 2 | 49 | 102 | 138 |

** No win percentage needed, the season was 1 game shorter than intended but all teams played the same amount of games**

| MASTER'S | W | L | Т | GΡ | Points | GF | GΑ | FP | Win | FP |
|-----------------------------|----|----|---|----|--------|----|----|--------|------|-------------|
| 045B | | | | | | | | Points | % | Points/Game |
| Andinos 045 | 14 | 4 | 1 | 19 | 43 | 78 | 43 | 162 | 0.74 | 8.53 |
| Eagles 045 | 13 | 5 | 1 | 19 | 40 | 80 | 26 | 150 | 0.68 | 7.89 |
| Southside Rangers 045B | 9 | 6 | 3 | 18 | 30 | 54 | 39 | 154 | 0.50 | 8.56 |
| Storm FC 045 | 9 | 7 | 2 | 18 | 29 | 40 | 49 | 197 | 0.50 | 10.94 |
| SD Serbia | 8 | 8 | 2 | 18 | 26 | 55 | 55 | 207 | 0.44 | 11.50 |
| Fusion FC 045 | 8 | 6 | 5 | 19 | 29 | 38 | 45 | 176 | 0.42 | 9.26 |
| Calgary United Old Bhoys | 7 | 9 | 3 | 19 | 24 | 64 | 65 | 212 | 0.37 | 11.16 |
| Suns FC | 6 | 12 | 1 | 19 | 19 | 38 | 62 | 220 | 0.32 | 11.58 |
| Renegade Hoods | 5 | 13 | 1 | 19 | 16 | 33 | 66 | 188 | 0.26 | 9.89 |
| White Eagles 055 | 4 | 13 | 1 | 18 | 13 | 26 | 56 | 154 | 0.22 | 8.56 |

| MASTER'S 045C | W | L | Т | GΡ | Points | GF | GA | FP | Win | FP |
|--------------------------|----|----|---|----|--------|----|-----|--------|------|-------------|
| | | | | | | | | Points | % | Points/Game |
| Hoods Utd 045 | 14 | 2 | 3 | 19 | 45 | 96 | 37 | 200 | 0.74 | 10.53 |
| United Punjab | 14 | 4 | 1 | 19 | 43 | 73 | 42 | 188 | 0.74 | 9.89 |
| EMFC United | 13 | 3 | 2 | 18 | 41 | 90 | 37 | 173 | 0.72 | 9.61 |
| Rangers Athletics 045 | 10 | 4 | 4 | 18 | 34 | 78 | 51 | 195 | 0.56 | 10.83 |
| Ismaili 045 | 7 | 5 | 4 | 16 | 25 | 52 | 33 | 142 | 0.44 | 8.88 |
| Chile O45 | 7 | 7 | 4 | 18 | 25 | 49 | 59 | 141 | 0.39 | 7.83 |
| CJSC Blues 045 | 5 | 11 | 2 | 18 | 17 | 55 | 72 | 199 | 0.28 | 11.06 |
| SWU Relics 045 | 5 | 14 | 0 | 19 | 15 | 55 | 109 | 209 | 0.26 | 11.00 |
| Rovers 045 | 2 | 15 | 0 | 17 | 6 | 31 | 90 | 165 | 0.12 | 9.71 |
| Red Devils 045 | 2 | 14 | 2 | 18 | 8 | 42 | 91 | 154 | 0.11 | 8.56 |
| | | | | | | | | | | |

COED 2019-2020

| COLD 2019-2 | 020 | | | | | | | | | | | | | |
|--|----------|----|----------|---------|----|--------|--------|------|----|-------------|-----------|------|-------------|--------|
| COMPETITIVE | | (| GΡ | W | L | Т | Pt | is (| GF | GA | FP | Win | | FP |
| | | | | | | | | | | | Points | % | Points/Gan | |
| Danny Dichio and The Slippery Pigeons | ! | | 19 | 18 | 0 | 1 | 5 | | 14 | 31 | 216 | 0.95 | 11.3 | |
| Super Sonics | | | 19 | 15 | 4 | 0 | 4 | | 13 | 64 | 196 | 0.79 | 10.3 | |
| Marky Mark and The F Bunch | Funky | | 19 | 12 | 5 | 2 | 3 | 8 1 | 03 | 71 | 173 | 0.63 | 9. | 11 |
| Beercelona | | | 19 | 8 | 9 | 2 | 2 | | 83 | 86 | 175 | 0.42 | 9.1 | |
| Ligers | | | 19 | 6 | 8 | 5 | 2 | | 85 | 98 | 181 | 0.32 | | 53 |
| Blue Steele | | | 19 | 6 | 10 | 3 | 2 | | 72 | 98 | 214 | 0.32 | 11.: | |
| KAM United | | | 19 | 5 | 8 | 6 | 2 | | 68 | 88 | 174 | 0.26 | | 16 |
| Druzyna FC | | | 19 | 2 | 15 | 2 | | | 44 | 98 | 178 | 0.11 | | 37 |
| The Call Me Maybes | | | 18 | 1 | 14 | 3 | | 6 | 50 | 98 | 209 | 0.06 | 11.0 | 61 |
| INTERMEDIATE A | GP | W | L | Т | Po | ints | GF | GA | | FP | Win | | FP | - |
| | | | | | | | | | | Points | % | Pc | oints/Game | |
| Timberhawks | 18 | 13 | 3 | 2 | | 41 | 93 | 51 | | 179 | 0.72 | | 9.94 | |
| Ground3 Grinders | 18 | 11 | 6 | 1 | | 34 | 71 | 56 | | 162 | 0.61 | | 9.00 | |
| TCOB | 17 | 9 | 5 | 3 | | 30 | 62 | 53 | | 165 | 0.53 | | 9.71 | |
| Beastmode | 18 | 9 | 7 | 2 | | 29 | 93 | 79 | | 207 | 0.50 | | 11.50 | |
| Prestige World Wide | 18 | 7 | 9 | 2 | | 23 | 56 | 63 | | 160 | 0.39 | | 8.89 | |
| QaPla | 17 | 6 | 3 | 8 | | 26 | 68 | 60 | | 152 | 0.35 | | 8.94 | |
| CFC Sabres | 17 | 6 | б | 5 | | 23 | 54 | 56 | | 141 | 0.35 | | 8.29 | |
| Fresh Meat | 18 | 6 | 10 | 2 | | 20 | 75 | 87 | | 203 | 0.33 | | 11.28 | |
| Onion Baggers | 17 | 5 | 8 | 4 | | 19 | 60 | 71 | | 199 | 0.29 | | 11.71 | |
| Ryenose | 18 | 0 | 15 | 3 | | 3 | 51 | 107 | | 173 | 0.00 | | 9.61 | |
| | | | | | | | | | | ainta | | | | Dairt |
| INTERMEDIATE B Outta Nowhere | | | GP 18 | V 18 | | L 0 | Т 0 | | Р | oints 54 | GF 112 | | GA FP 42 | Points |
| Shoot It Straight | | | 18 18 | 1: | | 4 | 1 | | | 54 40 | 88 | | 42 63 | 203 |
| Brewhouse TTFC | | | 18 | 1: | | 5 | 0 | | | 39 | 104 | | 60 | 16 |
| Claymores FC | | | 18 | 1: | | 5 | 1 | | | 37 | 71 | | 56 | 167 |
| 8090 United | | | 18 | | 8 | 8 | 2 | | | 26 | 69 | | 66 | 17(|
| Arse N All | | | 18 | - | 7 | 10 | 1 | | | 22 | 72 | (| 68 | 174 |
| Renegades | | | 18 | (| 6 | 10 | 2 | | | 20 | 50 | | 72 | 18 |
| Rompe Palle | | | 18 | | 6 | 11 | 1 | | | 19 | 55 | | 85 | 20 |
| Stone Foxes | | | 18 | | 2 | 16 | 0 | | | 6 | 55 | | 94 | 18 |
| Purple Cobras | | | 18 | | 1 | 17 | 0 | | | 3 | 31 | 10 | 01 | 199 |
| | | | | | | | | | | | | | | |

| INTERMEDIATE C | GP | W | L | Т | Pts | GF | GA | FP Pts | | Win | FP | |
|-------------------------|----|----|----|----|------|-----|-----|--------|-----------|-------|--------------|---------|
| | | | | | | | | | | | nts/Game | |
| Wolfpack | 19 | | 5 | 2 | 38 | 81 | 55 | 202 | | 0.63 | 10.63 | |
| Hat Trick Swayze | 19 | | 5 | 2 | 38 | 61 | 40 | 162 | | 0.63 | 8.53 | |
| Notorious FUN | 19 | 9 | 8 | 2 | 29 | 89 | 79 | 188 | | 0.47 | 9.89 | |
| CSC United | 19 | 9 | 8 | 2 | 29 | 63 | 61 | 189 | | 0.47 | 9.95 | |
| Timberhawks 2 | 19 | 9 | 8 | 2 | 29 | 63 | 70 | 175 | | 0.47 | 9.21 | |
| Jimmy Kick Its | 19 | 8 | 10 | 1 | 25 | 58 | 68 | 175 | | 0.42 | 9.21 | |
| Goalschlager | 19 | 8 | 10 | 1 | 25 | 61 | 72 | 191 | | 0.42 | 10.05 | |
| Cheatos | 18 | 7 | 7 | 4 | 25 | 72 | 62 | 203 | | 0.39 | 11.28 | |
| Kensington Wednesday | 18 | 6 | 10 | 2 | 20 | 52 | 59 | 197 | | 0.33 | 10.94 | |
| Turbo Turtles | 19 | 5 | 14 | 0 | 15 | 49 | 83 | 194 | | 0.26 | 10.21 | |
| | | | | | | | | | | | | |
| RECREATION A | W | L | Т | GP | Poir | nts | GF | GA | FP Points | Win % | FP Poin | ts/Game |
| Tripods | 15 | 2 | 2 | 19 | | 47 | 87 | 57 | 213 | 0.79 | | 11.21 |
| Calcio Calgary | 11 | 6 | 2 | 19 | | 35 | 100 | 66 | 175 | 0.58 | | 9.21 |
| Incredi-balls FC | 9 | 8 | 2 | 19 | | 29 | 92 | 86 | 184 | 0.47 | | 9.68 |
| Alberta Beef | 8 | 10 | 1 | 19 | | 25 | 88 | 95 | 215 | 0.42 | | 11.32 |
| Panthers | 7 | 7 | 5 | 19 | | 26 | 80 | 73 | 181 | 0.37 | | 9.53 |
| Ball Sacks FC | 6 | 10 | 3 | 19 | | 21 | 77 | 100 | 170 | 0.32 | | 8.95 |
| Hot Danger | 1 | 14 | 3 | 18 | | 6 | 52 | 99 | 182 | 0.06 | | 10.11 |
| | | | | | | | | | | | | |
| RECREATION B | | W | | L | | Т | GP | Point | | GA | FP Points | |
| Hangover United | | 12 | | 4 | | 2 | 18 | 3 | | 66 | 216 | |
| Moose Knuckles | | 11 | | 4 | : | 3 | 18 | 3 | 6 87 | 55 | 196 | |
| Tokidoki | | 10 | | 4 | | 4 | 18 | 3 | 4 76 | 50 | 210 | |
| MUSC Saints | | 10 | | 6 | | 2 | 18 | 3 | 2 92 | 82 | 174 | |
| Domestic House Cats | | 7 | | 8 | : | 3 | 18 | 2 | 4 57 | 62 | 205 | |
| Retro Blitz | | 7 | | 10 | | 1 | 18 | 2 | 2 53 | 66 | 191 | |
| Crushenbru | | 3 | | 12 | | 3 | 18 | 1 | 2 53 | 98 | 183 | |
| Young and the Rested | | 3 | | 15 | | 0 | 18 | | 9 31 | 71 | 208 | |

| ULTRA RECREATION | W | L | Т | GP | Points | GF | GA | FP Points |
|------------------------|----|----|---|----|--------|----|----|-----------|
| #Footbawlers | 10 | 4 | 1 | 15 | 31 | 83 | 53 | 175 |
| Rabid Salamanders | 9 | 5 | 1 | 15 | 28 | 63 | 49 | 178 |
| Dregs | 8 | 5 | 2 | 15 | 26 | 72 | 71 | 175 |
| Knobs and Knockers | 8 | 6 | 1 | 15 | 25 | 54 | 51 | 168 |
| Real Hotspur | 8 | б | 1 | 15 | 25 | 57 | 53 | 138 |
| Tigerball Z | 8 | 6 | 1 | 15 | 25 | 60 | 48 | 172 |
| Rat Pack | 7 | 8 | 0 | 15 | 21 | 60 | 75 | 165 |
| Octosharks | 5 | 7 | 3 | 15 | 18 | 54 | 63 | 150 |
| Football Club Sandwich | 5 | 9 | 1 | 15 | 16 | 52 | 59 | 180 |
| MUSC Rabble | 1 | 13 | 1 | 15 | 4 | 38 | 71 | 172 |

COED FAIR PLAY AWARDS

| The Call Me Maybes | 11.61 | 1st FP |
|----------------------|-------|--------|
| Danny Dichio and The | | |
| Slippery Pigeons | 11.37 | 2nd FP |

INTERMEDIATE A

| Onion Baggers | 11.71 | $1^{ST} FP$ |
|---------------|-------|-------------|
| Beastmode | 11.50 | $2^{ND} FP$ |

INTERMEDIATE B

| Rompe | | |
|----------|-----|--------|
| Palle | 204 | 1st FP |
| Shoot It | | |
| Straight | 203 | 2nd FP |
| | | |

INTERMEDIATE C

| Cheatos | 11.28 | 1st FP |
|------------|-------|--------|
| Kensington | | |
| Wednesday | 10.94 | 2nd FP |

RECREATIONAL A

| Alberta Beef | 11.32 | <mark>1st FP</mark> |
|--------------|-------|---------------------|
| Tripods | 11.21 | <mark>2nd FP</mark> |

RECREATIONAL B

| Hangover United | 216 | 1st FP |
|-----------------|-----|--------|
| Tokidoki | 210 | 2nd FP |

ULTRA REC

Football Club Sandwich Rabid Salamanders

| 180 | 1st FP |
|-----|--------|
| 178 | 2nd FP |

FUTSAL

| MEN | W | L | Т | GP | Points | GF | GA | FP Points |
|---------------------------|----|----|---|----|--------|-----|-----|--------------|
| Callies Progressive FC | 13 | 1 | 0 | 14 | 39 | 123 | 49 | 158 |
| Villains Elite FC | 11 | 3 | 0 | 14 | 33 | 104 | 71 | 127 |
| SAIT Trojans (M) | 10 | 5 | 0 | 14 | 27 | 95 | 59 | 118 |
| Rangers Sportif FC | 8 | 4 | 2 | 14 | 26 | 125 | 85 | 130 |
| Internazionale | 7 | 5 | 2 | 14 | 23 | 134 | 60 | 116 |
| Ambrose Lions (M) | 2 | 13 | 0 | 14 | 6 | 61 | 132 | 137 |
| Calgary Tigers | 2 | 12 | 0 | 14 | 6 | 38 | 170 | 135 |
| NWC FC | 2 | 12 | 0 | 14 | 6 | 55 | 108 | 132 |
| WOMEN | W | L | Т | GP | Points | GF | GA | FP Points |
| CJSC Old Lady Trojans | 11 | 3 | 1 | 15 | 34 | 97 | 39 | 148 |
| SAIT Trojans (W) | 10 | 4 | 1 | 15 | 31 | 84 | 36 | 148 |
| Ambrose Lions (W) | 8 | 5 | 2 | 15 | 26 | 42 | 38 | 149 |
| Wrangler Raiders | 6 | 5 | 4 | 15 | 22 | 59 | 45 | 176 |
| Rapids FC Thunder | 5 | 9 | 1 | 15 | 16 | 53 | 60 | 149 |
| Calgary West SC GU19A | 0 | 14 | 1 | 15 | 1 | 15 | 132 | 150 |

8V8

| COMPETITIVE | W | L | Т | GP | Points | GF | | GA |
|-----------------------------------|----|---------|---|----------|---------|----------|----|------------|
| Rangers FC U35 | 11 | 0 | 1 | 12 | 34 | 44 | | 15 |
| Dinosaurs Premier | 8 | 1 | 3 | 12 | 27 | 37 | | 18 |
| Calgary Foothills U20 | 8 | 4 | 0 | 12 | 24 | 37 | | 16 |
| Calgary Foothills Senior | 8 | 4 | 0 | 12 | 24 | 49 | | 25 |
| Villains Elite FC | 7 | 3 | 2 | 12 | 23 | 34 | | 25 |
| CJSC A | 7 | 4 | 1 | 12 | 22 | 40 | | 16 |
| Callies Progressive FC | 6 | 4 | 2 | 12 | 20 | 33 | | 20 |
| Chinooks Rangers FC Elite | 4 | 5 | 3 | 12 | 15 | 18 | | 21 |
| NE United FC Elite | 4 | 7 | 1 | 12 | 13 | 19 | | 31 |
| Blizzard SC | 3 | 8 | 1 | 12 | 10 | 24 | | 36 |
| Winter FC | 1 | 8 | 3 | 12 | 6 | 12 | | 40 |
| Miyagis FC | 1 | 10 | 1 | 12 | 4 | 14 | | 55 |
| Atletico Cuervos | 1 | 11 | 0 | 12 | 3 | 13 | | 56 |
| INTERMEDIATE | W | L | Т | GP | Points | GF | GA | |
| CJSC Azzurri | 10 | 1 | 1 | 12 | 31 | 58 | 23 | 1 |
| Rangers Athletics U35 | 10 | 1 | 1 | 12 | 31 | 54 | 16 | 1 |
| SWU Avo | 7 | 2 | 3 | 12 | 24 | 31 | 18 | 1 |
| Crusaders FC | 7 | 4 | 1 | 12 | 22 | 42 | 34 | 1 |
| WHU Aliens | 6 | 2 | 4 | 12 | 22 | 26 | 16 | |
| RNGX Patriots | 6 | 4 | 2 | 12 | 20 | 31 | 31 | 1 |
| Eagles | 5 | 4 | 3 | 12 | 18 | 36 | 39 | 1 |
| SWU Relics | 5 | 6 | 1 | 12 | 16 | 21 | 32 | 1 |
| Calgary Foothills Div 1 | 4 | 6 | 2 | 12 | 14 | 25 | 28 | 1 |
| South Boys FC1 | 3 | 6 | 3 | 12 | 12 | 37 | 36 | |
| Hot Dawgs FC | 3 | 9 | 0 | 12 | 9 | 30 | 49 | 1 |
| Calgary Cityzens | 2 | 8 | 2 | 12 | 8 | 28 | 53 | 1 |
| South Boys FC2 | 2 | 8 | 2 | 12 | 8 | 25 | 38 | 1 |
| YYC Combined FC | 0 | 9 | 3 | 12 | 3 | 18 | 49 | |
| RECREATIONAL | w | L | Т | GP | Points | GF | GA | FP |
| Eldorado Kickers B | 10 | 1 | 1 | 12 | 31 | 42 | 17 | 115 |
| China New Western Motors | 8 | 2 | 2 | 12 | 26 | 33 | 24 | 123 |
| MSB United | 7 | 3 | 2 | 12 | 23 | 43 | 21 | 127 |
| VSC United | 6 | 5 | 1 | 12 | 19 | 24 | 27 | 102 |
| Orinoco FC Barrabrava Old Boys | 4 | 6 10 | 2 | 12 12 | 14 4 | 27 18 | 31 | 103 106 |
| | | 10 | 1 | 12 | 4 | ١Ö | 46 | 100 |

| MASTERS COMPETITIN | /E | W | L | Т | GF | Points | GF | GA | FP |
|-----------------------------------|-----|----|----|---|----|--------|----|----|-----|
| Lads Club 035A | | 13 | 1 | 1 | 15 | 5 40 | 65 | 12 | 143 |
| White Eagles 035 | | 11 | 2 | 2 | 15 | 5 35 | 61 | 22 | 134 |
| FC Calgerona | | 11 | 3 | 1 | 15 | 5 34 | 40 | 24 | 160 |
| Callies 035 | | 10 | 4 | 1 | 15 | 5 31 | 60 | 22 | 142 |
| Lads Club 035B | | 9 | 5 | 1 | 15 | 5 28 | 44 | 27 | 140 |
| Eagles 035 | | 7 | 6 | 2 | 15 | 5 23 | 39 | 34 | 155 |
| Pisco SC | | 6 | 7 | 2 | 15 | 5 20 | 34 | 35 | 127 |
| Super Eagles 035 | | 4 | 7 | 4 | 15 | 5 16 | 30 | 40 | 137 |
| United Nova Chinooks Elephants | | 3 | 9 | 3 | 15 | | 32 | 45 | 135 |
| Napoli Vecchia Scuola | | 3 | 10 | 2 | 15 | | 18 | 48 | 138 |
| Lions Ship and Anchor | | 1 | 12 | 2 | 15 | | 19 | 70 | 144 |
| Airdrie United Masters | 045 | 0 | 12 | 3 | 15 | 5 3 | 10 | 73 | 143 |
| | | | | | | | | | |
| MASTERS RECREATIONAL | W | L | | Т | GP | Points | GF | GA | FP |
| Rangers FC 035 | 10 | 3 | | 1 | 14 | 31 | 45 | 28 | 156 |
| Lads Club 055 | 9 | 3 | | 1 | 13 | 28 | 31 | 16 | 104 |
| White Eagles 035B | 9 | 4 | | 0 | 13 | 27 | 42 | 17 | 120 |
| Grasshoppers Alumni | 5 | 3 | | 5 | 13 | 20 | 23 | 16 | 135 |
| Sunstone 035 | 4 | 6 | | 3 | 13 | 15 | 24 | 25 | 129 |
| Scimitar FC | 4 | 7 | | 2 | 13 | 14 | 21 | 30 | 152 |
| Rangers FC 055 | 3 | 10 | | 1 | 14 | 10 | 21 | 54 | 131 |
| Eagles 045 | 1 | 9 | | 3 | 13 | 6 | 18 | 39 | 123 |





Additional Information

CUSA Life Members

The Lifetime Achievement Award has been presented to the following individuals for years of outstanding contribution and unselfish effort towards the growth of the Calgary United Soccer Association.

Ron Coldrick Ian Swift Pier Siccardi Peter McKenzie William A Malone(1998) Pietro Castagnaro(2003) Henry Sattler (2005) Chris Sore (2007) Peter Moonen (2008) Felicia Swift (2009) Alistair Fraser (2010) Jim Britton (2011) Peter Farrell (2011) Steve Hill (2013) Peter Welsh (2015) Jim Marvill (2017) Dave Randall (2018) Dave Morrow (2018)

Board of Directors

President | Rajinder Uppal First Vice President |John Courtliff Second Vice President| Peter Newman Treasurer | Ralph D'Sa

Director | Jenna James Director | Megan Kossowan Director | Mwandibhuya (Kennedy) Mutepfa Director | Bill Malone Director | Bryan Railton Director | Tayfun Zehir Director | Seth Long

Administration

Executive Director |Pearl Doupe Office Manager |Patti Newfield Program Coordinator Administration | Adelle Young | Mike Zepeda Program Coordinator Discipline | Ric Blackwell Program Assistant | Trina Buitenwerf Social Media & Marketing Intern | Zoe Kreutzer



Suite 183 4000 Glenmore Court SE Calgary, AB T2C 5R8 403.270.0363 www.cusa.ab.ca www.calgaryCoedsoccer.com

