


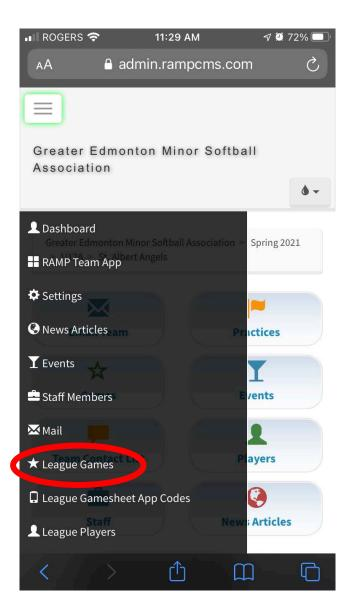
- Go to <u>www.gemsa.ca</u>
- Click on "Admin Login" on the Top Left of your screen



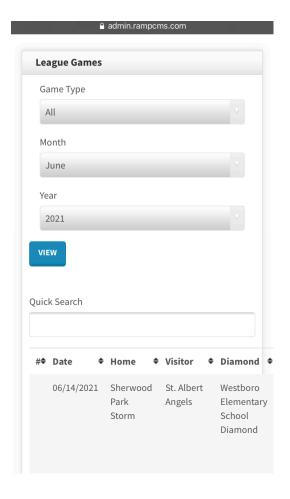
• Enter Username and Password and click "login"



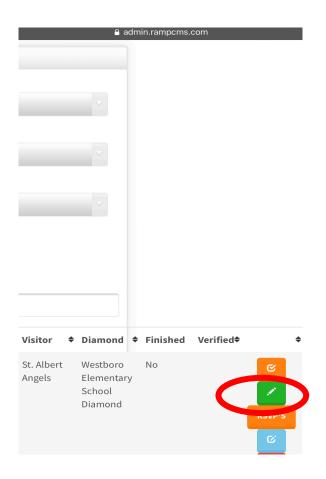
Select the three horizontal lines



Select "League Games" in the opened menu



- Scroll down to the game.
- Scroll right to select the pencil icon



admin.rampcms.com
Sherwood Park Storm (Home) Score
St. Albert Angels (Visitor) Score
Sherwood Park Storm (Home) Home Runs
St. Albert Angels (Visitor) Home Runs
Sherwood Park Storm (Home) Defensive Innings
St. Albert Angels (Visitor) Defensive Innings
Overtime (OT)
Shootout (SO)

- Enter each team's score
- Skip "Home Runs" and "Defensive Innings" These are not tracked by GEMSA but could not be removed by RAMP.
- Check or Uncheck the box for Umpire Present.
- Check "Game is Finished"
  - If you do not select "Game is Finished" the result will not be counted in the standings
- Click blue "Submit" icon

admin.rampcms.com			
St. Albert Angels (Visitor) Home Runs			
Sherwood Park Storm (Home) Defensive Innings			
St. Albert Angels (Visitor) Defensive Innings			
Overtime (OT)			
Shootout (SO)			
Umpire Present			
Rainout			
Live Scores			
<b>⊘</b> Game is Finished			
SUBMIT RESET			



- After score is submitted you will see a green message "Scores have been updated"
- Your result should now appear in both the schedule and standings

Scores ha	ive beer	n updated
-----------	----------	-----------

## Blue Jays (Home) Score

3

## Yankees (Visitor) Score

2

- Overtime (OT)
- Shootout (SO)
- ☐ Live Scores
- **Game** is Finished