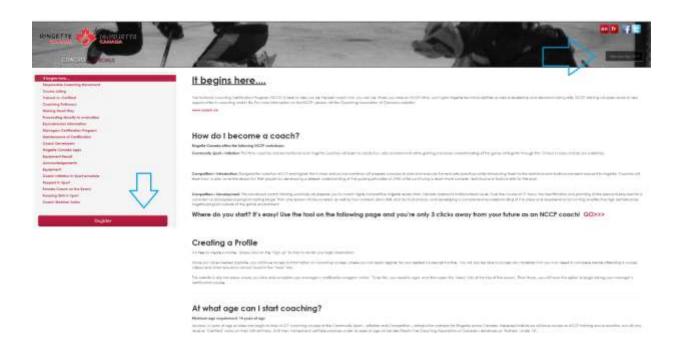


How to Register for a Ringette Ontario Competition Introduction (CI) Coach Clinic

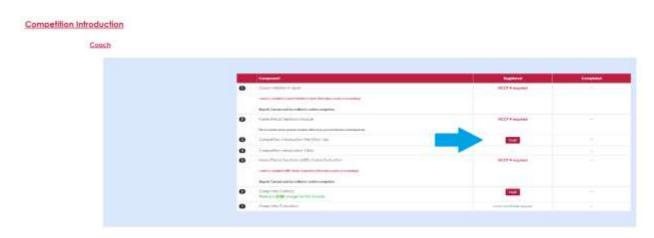
CI Training:

- 1. You will need an NCCP#. If you do not have one, go to https://thelocker.coach.ca/ to create one. Use this account to complete eLearning and to keep tracking of your coaching courses and statuses. This is where the definitive records are kept. Ringette Canada's site checks here for proof of course completion.
- 2. Go to www.coachingringette.ca/c and register for an account or sign in. Use this account to register for sport-specific courses.

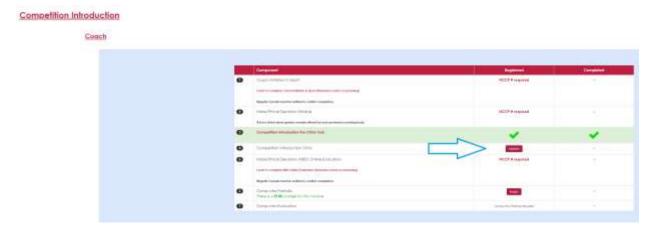


- 3. Once you are logged in, go to Register, then select Coach from the drop-down menu.
- 4. Scroll down to Competition Introduction section:





- 5. Click on the red BEGIN button and complete the Pre-Clinic Workbook.
- 6. Once you submit the workbook you will be able to register for upcoming CI Clinics. Select Register and it will redirect you to the clinic options. Select Register for the Clinic that works for you. You must attend all four sessions in their entirety to receive credit.



When you select register you will be taken to a PayPal page to complete payment.

7. You will receive Clinic information 3 days in advance of the clinic start date.

Reimbursement: Funding is available through Coaching Association of Ontario to assist with your clinic costs. Go to <u>Funding for Coaches - Coaches Association of Ontario</u> (<u>coachesontario.ca</u>) to complete the process to have up to 75% of your clinic costs reimbursed.

If you need a copy of your PayPal receipt, please email <u>Karla</u> We can only provide receipts for courses registered through Ringette Canada's site, you would have to contact the NCCP Locker directly for their receipts.

