#### CALGARY WOMEN'S SOCCER ASSOCIATION

## 

REGISTER AS A PLAYER/COACH TO YOUR TEAM



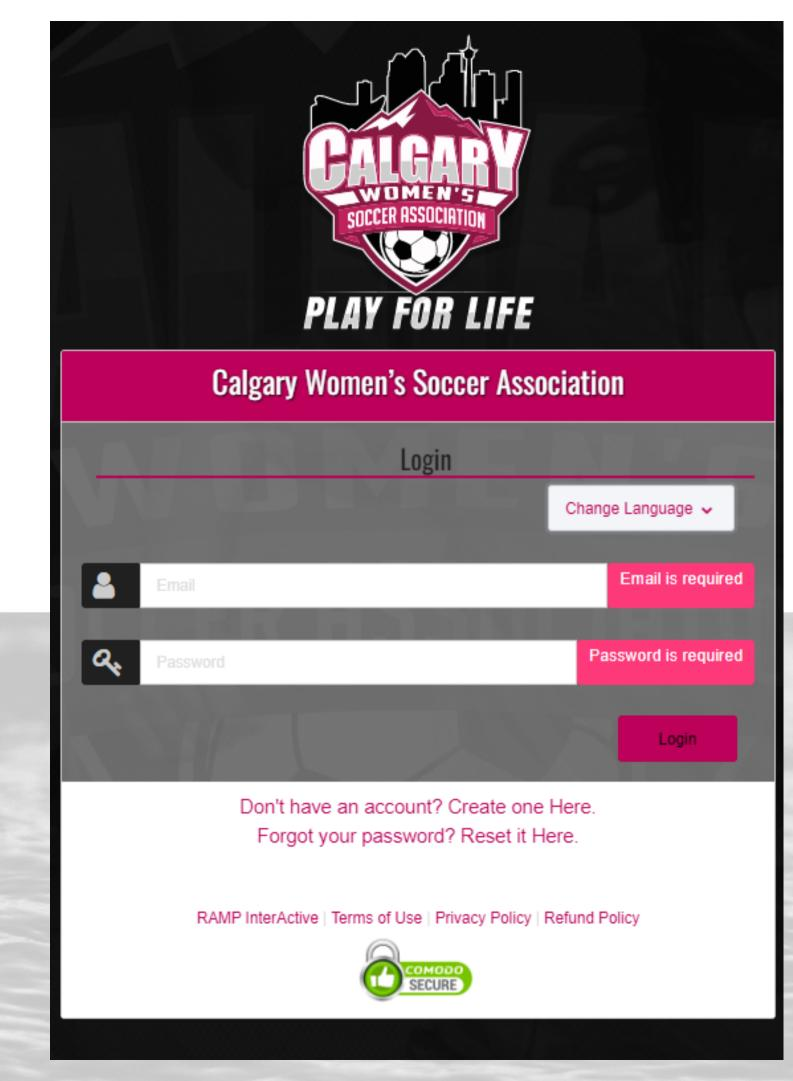
## STEP 1.

1. GO TO: HTTP://CWSA.RAMPREGISTRATIONS.COM

2. <u>Create</u> a ramp account <u>or</u> login to your

**EXISTING RAMP ACCOUNT** 


3. LOG IN TO YOUR RAMP ACCOUNT



## STEP 2:

#### OPTION 1:

CHOOSE THE OPTION 'REGISTER TO A TEAM'



## STEP 3.

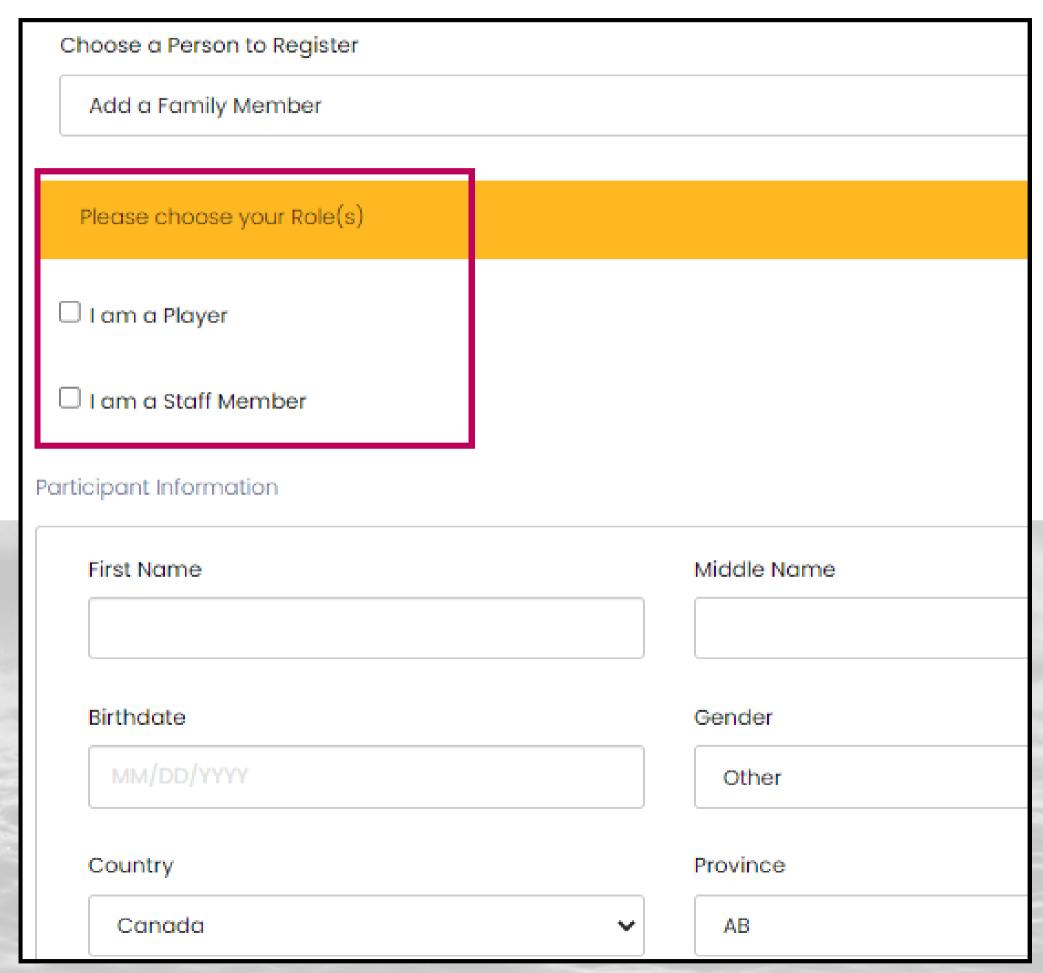
- 1. ENTER YOUR <u>TEAM INVITE CODE</u> AND CLICK ON '<u>FIND</u> <u>TEAM'</u>
- 2. CHOOSE A PERSON TO REGISTER
  - IF IT'S A NEW ACCOUNT, SELECT 'ADD A FAMILY
    MEMBER' AND THEN ENTER IN ALL OF YOUR OWN
    DETAILS
  - IF IT IS AN EXISTING ACCOUNT, SELECT YOUR
    OWN NAME FROM THE DROP DOWN LIST



## STEP 3 (CONT'D).

#### 3. CHOOSE YOUR ROLE:

- o PLAYER, OR
- STAFF (COACH/MANAGER), OR
- BOTH PLAYER AND STAFF (COACH/MANAGER)
- 4. CLICK ON 'CONTINUE'



STEP 4: SIGN WAIVERS/CONSENT/ACKNOWLEDGMENT

STEP 5: ANSWER REGISTRATION QUESTIONS (IF ANY)

STEP 6: CONFIRM DETAILS AND SUBMIT REGISTRATION



PLEASE MAKE SURE TO CLICK 'SUBMIT REGISTRATION' ON THE FINAL PAGE TO COMPLETE THE PROCESS. YOU WILL SEE THE CONFIRMATION PAGE AND YOU WILL RECEIVE A CONFIRMATION EMAIL IMMEDIATELY AFTER REGISTERING IF YOU WERE SUCCESSFUL.

# REGISTRATION IS COUNTY OF THE CALCARY SOCCER RSSOCIATION